



Contents

- Welcome to Heather Gardens
- Personalise your home
- Included as standard







Our homes




Ways to buy

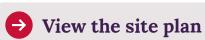






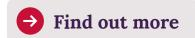














Personalise your home

A new Taylor Wimpey home is a blank canvas, ready for you to put your stamp on even before you move in.

You can choose from a range of high quality options for your kitchen, bedroom and bathroom to suit your taste – and all from the comfort of your sofa. We offer dark and light kitchen units and patterned or plain tiles for your bathroom, so whatever your preferred style we've got you covered.

Using our innovative Options Online tool, you can visualise your new home room-by-room and customise each as you go. You can also choose your options with the help of your Sales Executive if you'd prefer.

Our customers have created some fantastic spaces in their homes and you can get inspiration from their choices by following us on Instagram. You can also check out a host of interior design tips on our website.







Options availability is subject to build stage of plots and options won't be available if plots have reached a certain build stage. Please contact the Sales Executive for further information.

Included as standard

From the external features to the finishing touches, every detail of our homes is designed with our customers in mind.

While you'll have the choice to upgrade some of our standard offerings, all of our houses are fitted with a range of high quality features at no extra cost to you.

You'll find a complete list of all items that come as standard in your house below.



Kitchens

All of our kitchens are fitted with beautiful units and worktops and you can choose your preferred style and colour to create your perfect cooking and entertaining space.

A range of accessories including stylish splashbacks give your kitchen a clean, contemporary finish. You'll get a modern, energy-efficient Zanussi oven with built-in gas hob and integrated hood and extractor fan too.

Utility rooms*

If your home has a utility room, units will be fitted to match your chosen kitchen style.



Bathrooms, en suites* and shower rooms*

Modern white sanitaryware, including toilet, basin and bath with chrome Ideal Standard taps give your main bathroom a clean look. The same sanitaryware is fitted in en suites and shower rooms which also benefit from an Aqualisa shower and glass enclosure. For a distinct look, we offer a varied range of Porcelanosa ceramic wall tiles for you to choose† from to make your bathroom and en suite stand out from the crowd.

Garden*

The outside of your home is just as carefully considered as the inside. You'll get a fully turfed and landscaped front garden. The back garden includes a slabbed area and your privacy is protected by a garden fence.



All of the specification listed is included in our houses as standard. For the specification included in our apartments, please see the separate apartment specification list. Standard specifications are correct at time of going to print, but are subject to change without notice. Please contact the Sales Executive for further information.

* = Where applicable. † = Options, upgrades and colour choices are available subject to stage of construction.

Our homes

2 bedroom homes



3 bedroom homes



4 bedroom homes



→ View the site plan



The Canford

2 BEDROOM HOME, TOTAL 676 sq. ft. / 62.80 sq. m.



GROUND FLOOR

Kitchen

3.02m × 1.85m 9'11" × 6'1"

Living/Dining Area max.

15'6" × 13'1" 4.73m × 3.98m





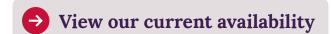
FIRST FLOOR

Bedroom 1

3.08m × 2.94m 10'1" × 9'8"

Bedroom 2

3.29m max. × 2.56m 10'10" × 8'5"



The floor plans depict a typical layout of this house type. For exact plot specification, details of external and internal finishes, dimensions and floor plan differences consult your Sales Executive.

The sq ft/sq m stated is the net sales area described in the RICS Code of Measurement 6th Edition. It is the area of the building measured to the plaster finish of the perimeter walls at each floor level. The measurement includes internal walls, service boxings and voids over stairs. It excludes internal garages and areas with less than 1.5m headroom. All dimensions are + or - 50mm and floor plans are not shown to scale. The kitchen layout and furniture positions are for indicative purposes only. The computer generated image is for illustrative purposes only and it is from an imaginary viewpoint within an open space area. Its purpose is to give a feel for the development, not an accurate description of each property. The illustration shows a typical Taylor Wimpey home of this type, but there are, however, variances from site to site. External materials, finishes, landscaping and the position of garages (where provided) may vary throughout the development. Properties may also be built handed (mirror image). Images may include optional upgrades at an additional cost. Please ask for further details. Please speak to our Sales Executives regarding the tenure of our new homes. 57751 / November 2024.



The Gosford

3 BEDROOM HOME, TOTAL 852 sq. ft. / 79.10 sq. m.



GROUND FLOOR

Kitchen/Dining Area

4.72m × 2.87m 15'6" × 9'5"

Living Area max.

4.24m × 3.69m 13'11" × 12'1"



FIRST FLOOR

Bedroom 1 min.

2.96m × 2.83m 9'9" × 9'4"

Bedroom 2

3.30m × 2.63m 10'10" × 8'8"

Bedroom 3

3.55m × 2.00m 11'8" × 6'7"



Discover more about this home



View our current availability

The floor plans depict a typical layout of this house type. For exact plot specification, details of external and internal finishes, dimensions and floor plan differences consult your Sales Executive.

The sq ft/sq m stated is the net sales area described in the RICS Code of Measurement 6th Edition. It is the area of the building measured to the plaster finish of the perimeter walls at each floor level. The measurement includes internal walls, service boxings and voids over stairs. It excludes internal garages and areas with less than 1.5m headroom. All dimensions are + or - 50mm and floor plans are not shown to scale. The kitchen layout and furniture positions are for indicative purposes only. The computer generated image is for illustrative purposes only and it is from an imaginary viewpoint within an open space area. Its purpose is to give a feel for the development, not an accurate description of each property. The illustration shows a typical Taylor Wimpey home of this type, but there are, however, variances from site to site. External materials, finishes, landscaping and the position of garages (where provided) may vary throughout the development. Properties may also be built handed (mirror image). Images may include optional upgrades at an additional cost. Please speak to our Sales Executives regarding the tenure of our new homes. 57751 / November 2024.



The Easedale

3 BEDROOM HOME, TOTAL 917 sq. ft. / 85.10 sq. m.





GROUND FLOOR

Kitchen/Dining Area

5.10m × 2.95m 16'9" × 9'8"

Living Room

5.10m × 3.02m 16'9" × 9'11"

FIRST FLOOR

Bedroom 1

3.81m × 3.08m 12'6" × 10'1"

Bedroom 2

2.95m × 2.86m 9'8" × 9'5"

Bedroom 3

2.95m × 2.15m 9'8" × 7'1"



Discover more about this home



View our current availability

The sq ft/sq m stated is the net sales area described in the RICS Code of Measurement 6th Edition. It is the area of the building measured to the plaster finish of the perimeter walls at each floor level. The measurement includes internal walls, service boxings and voids over stairs. It excludes internal generated to the plaster finish of the perimeter walls at each floor level. The measurement includes internal walls, service boxings and voids over stairs. It excludes internal garages and areas with less than 1.5m headroom. All dimensions are + or - 50mm and floor plans are not shown to scale. The kitchen layout and furniture positions are for indicative purposes only. The computer generated image is for illustrative purposes only and it is from an imaginary viewpoint within an open space area. Its purpose is to give a feel for the development, not an accurate description of each property. The illustration shows a typical Taylor Wimpey home of this type, but there are, however, variances from site to site. External materials, finishes, landscaping and the position of garages (where provided) may vary throughout the development. Properties may also be built handed (mirror image). Images may include optional upgrades at an additional cost. Please ask for further details. Please speak to our Sales Executives regarding the tenure of our new homes. 57751 / November 2024.



The Yewdale

3 BEDROOM HOME, TOTAL 917 sq. ft. / 85.10 sq. m.





GROUND FLOOR

Kitchen/Dining Area

5.10m × 2.95m 16'9" × 9'8"

Living Room

5.10m × 3.02m 16'9" × 9'11"

FIRST FLOOR

Bedroom 1

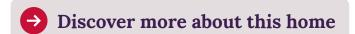
3.81m × 3.08m 12'6" × 10'1"

Bedroom 2

2.95m × 2.86m 9'8" × 9'5"

Bedroom 3

2.95m × 2.15m 9'8" × 7'1"





View our current availability

The floor plans depict a typical layout of this house type. For exact plot specification, details of external and internal finishes, dimensions and floor plan differences consult your Sales Executive.

The sq ft/sq m stated is the net sales area described in the RICS Code of Measurement 6th Edition. It is the area of the building measured to the plaster finish of the perimeter walls at each floor level. The measurement includes internal walls, service boxings and voids over stairs. It excludes internal garages and areas with less than 1.5m headroom. All dimensions are + or - 50mm and floor plans are not shown to scale. The kitchen layout and furniture positions are for indicative purposes only. The computer generated image is for illustrative purposes only and it is from an imaginary viewpoint within an open space area. Its purpose is to give a feel for the development, not an accurate description of each property. The illustration shows a typical Taylor Wimpey home of this type, but there are, however, variances from site to site. External materials, finishes, landscaping and the position of garages (where provided) may vary throughout the development. Properties may also be built handed (mirror image). Images may include optional upgrades at an additional cost. Please speak to our Sales Executives regarding the tenure of our new homes. 57751 / November 2024.



The Braxton Special

3 BEDROOM HOME, TOTAL 1,092 sq. ft. / 101.45 sq. m.



GROUND FLOOR

Kitchen/Dining Area

4.25m × 2.71m

14'0" × 8'11"

Living Room 4.72m × 2.44m min. 15'6" × 8'0" min.



FIRST FLOOR

Bedroom 2

4.25m × 2.82m min. 14'0" × 9'3" min.

Bedroom 3

3.59m × 2.11m

11'10" × 6'11"



SECOND FLOOR

Bedroom 1

6.27m max. × 2.75m min. 20'7" max. × 9'0" min.



Discover more about this development



View our current availability



The Manford

4 BEDROOM HOME, TOTAL 1,368 sq. ft. / 127.10 sq. m.



GROUND FLOOR

Kitchen/Dining Area

8.11m × 3.26m max. 26'7" × 10'9" max.

Living Room

4.74m × 3.88m 15'7" × 12'9"

Study

2.61m × 2.10m 8'7" × 6'11"



FIRST FLOOR

Bedroom 1

3.88m max. × 3.71m 12'9" max. × 12'2"

Bedroom 2

 $4.02m \times 3.09m \text{ max}$. $13'2" \times 10'2" \text{ max}$.

Bedroom 3 max.

3.66m × 3.03m 12'0" × 10'0"

Bedroom 4 max.

3.97m × 2.75m 13'0" × 9'0"



Discover more about this home



View our current availability

The sq ft/sq m stated is the net sales area described in the RICS Code of Measurement 6th Edition. It is the area of the building measured to the plaster finish of the perimeter walls at each floor level. The measurement includes internal walls, service boxings and voids over stairs. It excludes internal generated to the plaster finish of the perimeter walls at each floor level. The measurement includes internal walls, service boxings and voids over stairs. It excludes internal garages and areas with less than 1.5m headroom. All dimensions are + or - 50mm and floor plans are not shown to scale. The kitchen layout and furniture positions are for indicative purposes only. The computer generated image is for illustrative purposes only and it is from an imaginary viewpoint within an open space area. Its purpose is to give a feel for the development, not an accurate description of each property. The illustration shows a typical Taylor Wimpey home of this type, but there are, however, variances from site to site. External materials, finishes, landscaping and the position of garages (where provided) may vary throughout the development. Properties may also be built handed (mirror image). Images may include optional upgrades at an additional cost. Please ask for further details. Please speak to our Sales Executives regarding the tenure of our new homes. 57751 / November 2024.



The Midford

4 BEDROOM HOME, TOTAL 1,153 sq. ft. / 107.10 sq. m.



GROUND FLOOR

Kitchen/Dining Area

5.71m × 3.38m 18'9" × 11'1"

Living Room

4.38m × 3.62m 14'5" × 11'11"



FIRST FLOOR

Bedroom 1

3.61m × 3.27m 11'10" × 10'9"

Bedroom 2

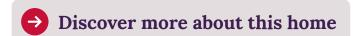
3.53m × 2.81m 11'7" × 9'3"

Bedroom 3

2.81m × 2.52m min. 9'3" × 8'3" min.

Bedroom 4

2.35m × 2.23m 7'9" × 7'4"





View our current availability

The floor plans depict a typical layout of this house type. For exact plot specification, details of external and internal finishes, dimensions and floor plan differences consult your Sales Executive.

The sq ft/sq m stated is the net sales area described in the RICS Code of Measurement 6th Edition. It is the area of the building measured to the plaster finish of the perimeter walls at each floor level. The measurement includes internal walls, service boxings and voids over stairs. It excludes internal garages and areas with less than 1.5m headroom. All dimensions are + or - 50mm and floor plans are not shown to scale. The kitchen layout and furniture positions are for indicative purposes only. The computer generated image is for illustrative purposes only and it is from an imaginary viewpoint within an open space area. Its purpose is to give a feel for the development, not an accurate description of each property. The illustration shows a typical Taylor Wimpey home of this type, but there are, however, variances from site to site. External materials, finishes, landscaping and the position of garages (where provided) may vary throughout the development. Properties may also be built handed (mirror image). Images may include optional upgrades at an additional cost. Please speak to our Sales Executives regarding the tenure of our new homes. 57751 / November 2024.



The Waysdale

4 BEDROOM HOME, TOTAL 1,525 sq. ft. / 141.70 sq. m.



GROUND FLOOR

Kitchen/Breakfast/Family Area

6.82m × 3.50m 22'5" × 11'6"

Living Room

4.62m × 4.47m 15'2" × 14'8"

Dining Room

3.05m × 2.89m 10'0" × 9'6"



FIRST FLOOR

Bedroom 1

3.77m min. × 3.50m max. 12'5" min. × 11'6" max.

Bedroom 2

4.62m × 2.95m 15'2" × 9'8"

Bedroom 3

 $3.05 \text{m} \times 2.89 \text{m}$ $10'0" \times 9'6"$

Bedroom 4

3.54m max. × 2.78m 11'8" max. × 9'2"



Discover more about this development



View our current availability



The Marford

4 BEDROOM HOME, TOTAL 1,546 sq. ft. / 143.60 sq. m.



GROUND FLOOR

Kit	ch	en
4.7	9m	×

n × 3.32m 15'9" × 10'11"

Dining Room

3.91m × 3.26m 12'10" × 10'8"

Living Room

4.74m × 3.91m 15'7" × 12'10"

Study

3.04m × 2.66m 10'0" × 8'9"



FIRST FLOOR

Bedroom 1

 $4.91m \times 3.64m \text{ max.}$ $16'2" \times 12'0" \text{ max.}$

Bedroom 2

4.00m × 3.32m 13'2" × 10'11"

Bedroom 3 max.

4.72m × 3.23m 15'6" × 10'7"

Bedroom 4

3.81m × 2.55m 12'6" × 8'4"



Discover more about this home



View our current availability

The sq ft/sq m stated is the net sales area described in the RICS Code of Measurement 6th Edition. It is the area of the building measured to the plaster finish of the perimeter walls at each floor level. The measurement includes internal walls, service boxings and voids over stairs. It excludes internal geges and areas with less than 1.5m headroom. All dimensions are + or - 50mm and floor plans are not shown to scale. The kitchen layout and furniture positions are for indicative purposes only. The computer generated image is for illustrative purposes only and it is from an imaginary viewpoint within an open space area. Its purpose is to give a feel for the development, not an accurate description of each property. The illustration shows a typical Taylor Winney home of this type, but there are, however, variances from site to site. External materials, finishes, landscaping and the position of garages (where provided) may vary throughout the development. Properties may also be built handed (mirror image). Images may include optional upgrades at an additional cost. Please speak to our Sales Executives regarding the tenure of our new homes. 57751 / November 2024.



The Garrton

5 BEDROOM HOME, TOTAL 1,803 sq. ft. / 167.54 sq. m.







GROUND FLOOR

Kitchen/Dining Area 8.34m × 3.46m max.

27'4" × 11'4" max.

Living Room

4.74m × 3.34m 15'7" × 11'0"

Study

2.73m × 2.31m 9'0" × 7'7"

FIRST FLOOR

Bedroom 1

3.98m × 3.34m 13'1" × 11'0"

Bedroom 4

3.62m × 2.75m 11'11" × 9'0"

Bedroom 5

2.98m × 2.54m 9'9" × 8'4"

SECOND FLOOR

Bedroom 2

4.66m × 3.39m 15'4" × 11'2"

Bedroom 3

3.63m × 2.84m 11'11" × 9'4"



Discover more about this home



View our current availability

The sq ft/sq m stated is the net sales area described in the RICS Code of Measurement 6th Edition. It is the area of the building measured to the plaster finish of the perimeter walls at each floor level. The measurement includes internal walls, service boxings and voids over stairs. It excludes internal granges and areas with less than 1.5m headroom. All dimensions are + or - 50mm and floor plans are not shown to scale. The kitchen layout and furniture positions are for indicative purposes only. The computer generated image is for illustrative purposes only and it is from an imaginary viewpoint within an open space area. Its purpose is to give a feel for the development, not an accurate description of each property. The illustration shows a typical Taylor Wimpey home of this type, but there are, however, variances from site to site. External materials, finishes, landscaping and the position of garages (where provided) may vary throughout the development. Properties may also be built handed (mirror image). Images may include optional upgrades at an additional cost. Please ask for further details.

Please speak to our Sales Executives regarding the tenure of our new homes. 57751 / November 2024.



The Wayford

5 BEDROOM HOME, TOTAL 1,836 sq. ft. / 170.60 sq. m.



GROUND FLOOR

Kitchen/Breakfast Area



FIRST FLOOR

Bedroom 1 min. 3.39m × 3.37m	11'1" × 11'1"
Bedroom 2 max. 3.67m × 3.47m	12'1" × 11'5"
Bedroom 3 3.81m × 3.02m	12'6" × 9'11"
Bedroom 4 max. 4.10m × 2.39m	13'5" × 7'10"
Bedroom 5 3.22m × 2.33m	10'7" × 7'8"



Discover more about this development



View our current availability

Ways to buy

Everyone knows buying a new home is an exciting time. But it can be a stressful one too, which is why our Sales Executives and Customer Relations Managers are there to help every step of the way, from your initial enquiry right through to opening the front door of your new home for the first time.




First time buyer?

Here's how we can help

Existing home owner?

Here's how we can help



Take your next step



Find your dream home on our website.



Book an appointment to view our show homes.



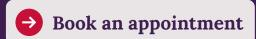
Take a virtual tour of our homes from the comfort of your sofa.



Have your questions answered by calling our Sales Executives on **01603 385 057.**



Find out how we can get you moving with our buying schemes.











CONTACT US ON 01603 385 057

