Calderwood

EAST CALDER, WEST LOTHIAN

A beautiful collection of three, four and five bedroom homes nestled in the village of East Calder, West Lothian.





Welcome to Calderwood

If you're looking for a location that offers a good mix of schools and great connections for work, Calderwood is the perfect choice for you. The area has a fantastic sense of community with a variety of groups for all ages and interests.

Calderwood enjoys an idyllic setting and the impressive 220 acre Almondell and Calderwood Country Park is on your doorstep, which offers plenty of walks and activities the whole family can enjoy.



Love village life

Of course home life is only part of the story. You'll want stress-free links to other parts of the country too. So, it's good to know that Calderwood has excellent transport links. The development has easy access to the Edinburgh City Bypass and the M8 to Glasgow and beyond. Kirknewton train station is also nearby making Calderwood ideal for commuters, and Edinburgh Airport is within easy reach, making both business and leisure trips stress-free.

Local countryside



Masterplan



The new Calderwood Primary School is now a central part of the local community and a programme of infrastructure is evolving to support the masterplan vision for the development which includes Scotland's first Mobility Hub. This brings shared and public transport modes together including Calderwood's community car club with EV charging connections, e-bike hire for journeys within the village and beyond along with express bus services to Edinburgh.



Calderwood offers a sense of place using the latest Scottish Government Planning Policy for 'Designing Places'. The homes within the development have distinctive exteriors including natural touches of colourful Hardieplank cladding. At the heart of Calderwood you will find a thriving community garden, as well as pockets of green space throughout the development for everyone to enjoy and a children's play park. Almondell and Calderwood Country Park is also close by, making this a perfect place for buyers who love the outdoors.

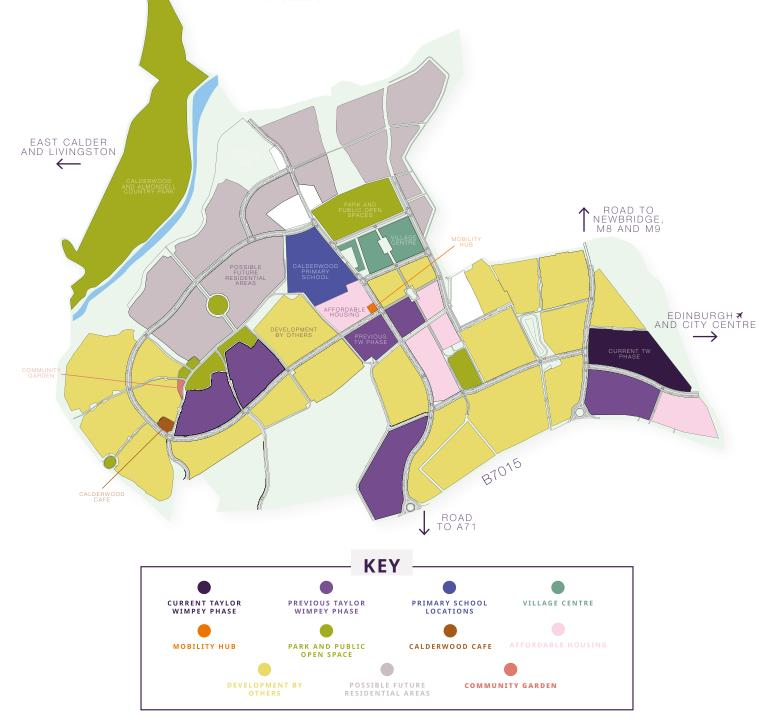


At the heart of Calderwood you will find The Calderwood community café which is a great place to enjoy a snack with friends. The nearby villages of East Calder and Mid Calder have a mix of shops, pubs and restaurants to explore, and just a short drive away Livingston offers an impressive choice of retail and leisure options. The new Calderwood village centre* will include a small supermarket, gastropub, pharmacy and a nursery.

*Features are subject to planning consent



Calderwood is around 13 miles from Edinburgh City Centre via the A71 with great road, rail, bus and cycle routes on its doorstep. Hermiston Gate Park/Ride is just a few miles away, plus there is a helpful public bus service connecting the development to Edinburgh and the local towns of Livingston and Bathgate. The M8 network is nearby and there are helpful local rail services from Kirknewton train station too. For those who prefer to journey on two wheels, the National cycle route 754 is within easy reach and is sustainable choice of transport.





Personalise your home

A new Taylor Wimpey home is a blank canvas, ready for you to put your stamp on even before you move in.

You can choose from a range of high quality options for your kitchen, bedroom and bathroom to suit your taste – and all from the comfort of your sofa. We offer a range of contemporary and traditional kitchen units and patterned or plain tiles for your bathroom, so whatever your preferred style we've got you covered.

Using our innovative Options Online tool, you can visualise your new home room-by-room and customise each as you go. For example, across different rooms, you can select your personal favourite from our extensive range of flooring offerings which include luxury carpet, LVT, vinyl and tiles. You can also choose your options with the help of your Sales Executive if you'd prefer.

Our customers have created some fantastic spaces in their homes and you can get inspiration from their choices by following us on Instagram. You can also check out a host of interior design tips on our website.



Options availability is subject to build stage of plots and options won't be available if plots have reached a certain build stage. Please contact the Sales Executive for further information.

Included as standard

From the external features to the finishing touches, every detail of our homes is designed with our customers in mind.

While you'll have the choice to upgrade, all of our houses are fitted with a range of high quality features at no extra cost to you.

You'll find a complete list of all items that come as standard in your house below.



Kitchens

All of our kitchens are fitted with beautiful units and worktops and you can choose your preferred style and colour to create your perfect cooking and entertaining space.

A range of accessories including stylish splashbacks, a stainless steel sink and taps, and lighting* give your kitchen a clean, contemporary finish. You'll get a modern, energy efficient oven with built-in hob and integrated hood.

Utility $rooms^{\dagger}$

Units will be fitted to match your chosen kitchen style, complete with a sink and tap. If your home has a toilet in the utility room, we'll fit a contemporary white basin and toilet for a sleek finish.





Bathrooms, en suites and shower rooms

Modern white sanitaryware, including toilet, basin and bath with chrome taps give your main bathroom a clean look. The matching sanitaryware is fitted in en suites and shower rooms which also benefit from an shower and glass enclosure.

For a distinct look, we offer a varied range of ceramic wall tiles for you to choose from to make your bathroom and en suite stand out from the crowd.

Garden[†]

The outside of your home is just as carefully considered as the inside. You'll get a fully turfed and landscaped front garden – including plants. The back garden includes a slabbed area and your privacy is protected by a garden fence.



All of the specification listed is included in our houses as standard. For the specification included in our apartments, please see the separate apartment specification list. Standard specifications are correct at time of going to print, but are subject to change without notice. Please contact the Sales Executive for further information. † = Where applicable.

Specification of our houses

Symphony' kitchen with a selection of doors, worktops and upstands choices from our 'Standard Range' · Single bowl stainless steel insert sink c/w mixer taps · Double oven* · Integrated pull out integrated hood with filter · Stainless steel splashback · Under cupboard lighting and soft close doors · Utility with 'Symphony' base unit and worktop choices · Bathrooms, en suites, utility and cloakrooms · Choice of splashback tling from selected range* · Modern white sanitaryware · Chall-height tling to shower enclosure and splashback to basin (plot specific) · White thermostatic controlled radiators · Kull height usitation · Cavity wall insulation · Lord in sulation in line with building regulations · Power points in line with NHBC requirements · Tv socket to lounge and bedroom one (if indicated on service layout) ·		
Single bowl stainless steel insert sink c/w mixer taps · Double oven* · Double oven* · Integrated pull out integrated hood with filter · Stainless steel splashback · Under cupboard lighting and soft close doors · Utility with 'Symphony' base unit and worktop choices · Bathrooms, en suites, utility and closkrooms · Chrome taps and fittings · Choice of splashback tliing from selected range* · Modern white sanitaryware · Full-height tiling to shower enclosure and splashback to basin (plot specific) · White thermostatic controlled radiators · White thermostatic controlled radiators · Cavity wall insulation · Lot insulation in line with building regulations · Electrical features · Power points in line with NHBC requirements · tv socket to lounge and bedroom one (if Indicated on service layout) · Water telephone socket to lounge ·	Kitchens	
angle covir scenares scenario bet sink ow mixed taps · Double oven* · Double oven* · Stainless steel splashback · Under cupboard lighting and soft close doors · Utility with "Symphony base unit and worktop choices · Bathrooms, en suites, utility and cloakrooms · Chrome taps and fittings · Choice of splashback tiling from selected range* · Modern white sanitaryware · Full-height tiling to shower enclosure and splashback to basin (plot specific) · Central heating/hot water system · Full-height tiling to shower enclosure and splashback to basin (plot specific) · White thermostatic controlled radiators · White thermostatic controlled radiators · Loft insulation in line with building regulations · Electrical features · Power points in line with NHBC requirements · Tv socket to lounge and bedroom one (if Indicated on service layout) · Water telephone socket to lounge ·	'Symphony' kitchen with a selection of doors, worktops and upstands choices from our 'Standard Range'	\checkmark
Durbuic Uter Image rated pull out integrated hood with filter Image rated pull out integrated hood with filter Stainless steel splashback Image rated bull out integrated hood with filter Image rated pull out integrated hood with filter Stainless steel splashback Image rated bull out integrated hood with filter Image rated bull out integrated hood with filter Under cupboard lighting and soft close doors Image rated bull out integrated hood with filter Image rated bull out integrated bull o	Single bowl stainless steel insert sink c/w mixer taps	\checkmark
Stainless steel splashback · Under cupboard lighting and soft close doors · Utility with "Symphory' base unit and worktop choices · Bathrooms, en suites, utility and cloakrooms · Chrome taps and fittings · Choice of splashback tilling from selected range* · Modern white sanitaryware · Full-height tilling to shower enclosure and splashback to basin (plot specific) · Central heating/hot water system · Full-height tilling to shower enclosure and splashback to basin (plot specific) · Full-height tilling to shower enclosure and splashback to basin (plot specific) · Central heating/hot water system · Full-height tilling to shower enclosure and splashback to basin (plot specific) · Full-height tilling to shower enclosure and splashback to basin (plot specific) · Full-height tilling to shower enclosure and splashback to basin (plot specific) · Full-height tilling to shower enclosure and splashback to basin (plot specific) · Fully programmable gas central heating providing hot water · Fully programmable gas central heating providing plot mater · Cavity wall insulation · Loft i	Double oven*	\checkmark
Under cupboard lighting and soft close doors · Utility with "Symphony' base unit and worktop choices · Bathrooms, en suites, utility and cloakrooms · Chrome taps and fittings · Choice of splashback tiling from selected range' · Modern white sanitaryware · Full-height tiling to shower enclosure and splashback to basin (plot specific) · Full-height tiling to shower enclosure and splashback to basin (plot specific) · Full-height tiling to shower enclosure and splashback to basin (plot specific) · White thermostatic controlled radiators · Cavity wall insulation · Loft insulation in line with building regulations · Electrical features · Power points in line with NHBC requirements · Tv socket to lounge and bedroom one (if indicated on service layout) · Waster telephone socket to lounge ·	Integrated pull out integrated hood with filter	\checkmark
Utility with 'Symphony' base unit and worktop choices · Bathrooms, en suites, utility and cloakrooms · Bathrooms, en suites, utility and cloakrooms · Chrome taps and fittings · Choice of splashback tiling from selected range' · Modern white sanitaryware · Full-height tiling to shower enclosure and splashback to basin (plot specific) · Central heating/hot water system · Full-height tiling to shower enclosure and splashback to basin (plot specific) · Vehite thermostatic controlled radiators · White thermostatic controlled radiators · Cavity wall insulation · Loft insulation in line with building regulations · Power points in line with NHBC requirements · Tv socket to lounge and bedroom one (if indicated on service layout) · Maser relephone socket to lounge ·	Stainless steel splashback	\checkmark
Bathrooms, en suites, utility and cloakrooms Chrome taps and fittings Chrome taps and fittings Choice of splashback tiling from selected range* Modern white sanitaryware Full-height tiling to shower enclosure and splashback to basin (plot specific) Central heating/hot water system Fully programmable gas central heating providing hot water White thermostatic controlled radiators Cavity wall insulation Lot insulation in line with building regulations Power points in line with NHBC requirements Tv socket to lounge and bedroom one (if indicated on service layout) Water telephone socket to lounge	Under cupboard lighting and soft close doors	\checkmark
Chrome taps and fittings · Chrome taps and fittings · Choice of splashback tiling from selected range* · Modern white sanitaryware · Full-height tiling to shower enclosure and splashback to basin (plot specific) · Central heating/hot water system · Fully programmable gas central heating providing hot water · White thermostatic controlled radiators · Mains pressure hot water system providing plumbing free roof space · Cavity wall insulation · Loft insulation in line with building regulations · Power points in line with NHBC requirements · Power points in line with NHBC requirements · Tv socket to lounge and bedroom one (if indicated on service layout) ·	Utility with 'Symphony' base unit and worktop choices	\checkmark
Choice of splashback tiling from selected range* · Modern white sanitaryware · Full-height tiling to shower enclosure and splashback to basin (plot specific) · Central heating/hot water system · Fully programmable gas central heating providing hot water · Fully programmable gas central heating providing hot water · White thermostatic controlled radiators · Mains pressure hot water system providing plumbing free roof space · Cavity wall insulation · Loft insulation in line with building regulations · Power points in line with NHBC requirements · TV socket to lounge and bedroom one (if indicated on service layout) · Mater telephone socket to lounge ·	Bathrooms, en suites, utility and cloakrooms	
Choice of splashback timing from selected range · Modern white sanitaryware · Full-height tiling to shower enclosure and splashback to basin (plot specific) · Central heating/hot water system · Fully programmable gas central heating providing hot water · Fully programmable gas central heating providing hot water · White thermostatic controlled radiators · Mains pressure hot water system providing plumbing free roof space · Cavity wall insulation · Loft insulation in line with building regulations · Power points in line with NHBC requirements · TV socket to lounge and bedroom one (if indicated on service layout) · Mater telephone socket to lounge ·	Chrome taps and fittings	\checkmark
Full-height tiling to shower enclosure and splashback to basin (plot specific) · Central heating/hot water system · Fully programmable gas central heating providing hot water · White thermostatic controlled radiators · Mains pressure hot water system providing plumbing free roof space · Cavity wall insulation · Loft insulation in line with building regulations · Power points in line with NHBC requirements · TV socket to lounge and bedroom one (if indicated on service layout) · Master telephone socket to lounge ·	Choice of splashback tiling from selected range*	\checkmark
Central heating/hot water system Fully programmable gas central heating providing hot water • White thermostatic controlled radiators • Mains pressure hot water system providing plumbing free roof space • Cavity wall insulation • Loft insulation in line with building regulations • Power points in line with NHBC requirements • TV socket to lounge and bedroom one (if indicated on service layout) • Master telephone socket to lounge •	Modern white sanitaryware	\checkmark
Fully programmable gas central heating providing hot water · White thermostatic controlled radiators · Mains pressure hot water system providing plumbing free roof space · Cavity wall insulation · Loft insulation in line with building regulations · Electrical features · Power points in line with NHBC requirements · TV socket to lounge and bedroom one (if indicated on service layout) · Master telephone socket to lounge ·	Full-height tiling to shower enclosure and splashback to basin (plot specific)	\checkmark
White thermostatic controlled radiators · Mains pressure hot water system providing plumbing free roof space · Cavity wall insulation · Loft insulation in line with building regulations · Electrical features · Power points in line with NHBC requirements · TV socket to lounge and bedroom one (if indicated on service layout) · Master telephone socket to lounge ·	Central heating/hot water system	
Mains pressure hot water system providing plumbing free roof space ✓ Cavity wall insulation ✓ Loft insulation in line with building regulations ✓ Electrical features ✓ Power points in line with NHBC requirements ✓ TV socket to lounge and bedroom one (if indicated on service layout) ✓ Master telephone socket to lounge ✓	Fully programmable gas central heating providing hot water	\checkmark
Cavity wall insulation ✓ Loft insulation in line with building regulations ✓ Electrical features ✓ Power points in line with NHBC requirements ✓ TV socket to lounge and bedroom one (if indicated on service layout) ✓ Master telephone socket to lounge ✓	White thermostatic controlled radiators	\checkmark
Loft insulation Loft insulation Insulation Electrical features Power points in line with NHBC requirements TV socket to lounge and bedroom one (if indicated on service layout) Master telephone socket to lounge	Mains pressure hot water system providing plumbing free roof space	\checkmark
Electrical features Power points in line with NHBC requirements TV socket to lounge and bedroom one (if indicated on service layout) Master telephone socket to lounge	Cavity wall insulation	\checkmark
Power points in line with NHBC requirements \checkmark TV socket to lounge and bedroom one (if indicated on service layout) \checkmark Master telephone socket to lounge	Loft insulation in line with building regulations	\checkmark
TV socket to lounge and bedroom one (if indicated on service layout) ✓ Master telephone socket to lounge ✓	Electrical features	
Master telephone socket to lounge	Power points in line with NHBC requirements	\checkmark
	TV socket to lounge and bedroom one (if indicated on service layout)	\checkmark
CAT 5E Data Cabling	Master telephone socket to lounge	\checkmark
	CAT 5E Data Cabling	\checkmark
One double socket in kitchen to incorporate USB charging points	One double socket in kitchen to incorporate USB charging points	\checkmark
	Light and power socket to garages	\checkmark


All of the specification listed is included in our houses as standard. For the specification included in our apartments, please see the separate apartment specification list. Recent changes in building regulations may affect the energy performance calculation on some new build homes. This means that the addition of a shower over a bath as an upgrade may no longer be available on selected homes. Please speak to our Sales Executive to find out more. Standard specifications are correct at time of going to print, but are subject to change without notice. Please contact the Sales Executive for further information.

Specification of our houses

Finishing Touches	
Flat white finish to ceilings	~
White emulsion to walls	~
White paint to woodwork	~
White pre-finished doors with chrome ironmongery	~
Vinyl floor covering to all wet areas, kitchen, kitchen/diner and utility	*
Half height tiling to walls around bath area (only in all main bathrooms)	*
External Features	
Smooth finish grey concrete slabs to pathways and patios	✓
Front and rear outdoor light with PIR	✓
Doorbell	~
Outside tap to rear garden	~
Security and Safety	
Security and Safety Mains operated smoke detectors supplied in line with Building Regulations	√
	✓ ✓
Mains operated smoke detectors supplied in line with Building Regulations	✓ ✓ ✓
Mains operated smoke detectors supplied in line with Building Regulations Double-glazed PVC-U windows with multi-point locking	✓ ✓ ✓ ✓
Mains operated smoke detectors supplied in line with Building Regulations Double-glazed PVC-U windows with multi-point locking Double-glazed PVC-U multi-point locking french doors (plot specific)	✓ ✓
Mains operated smoke detectors supplied in line with Building Regulations Double-glazed PVC-U windows with multi-point locking Double-glazed PVC-U multi-point locking french doors (plot specific) GRP front entrance door with multi-point locking	✓ ✓
Mains operated smoke detectors supplied in line with Building Regulations Double-glazed PVC-U windows with multi-point locking Double-glazed PVC-U multi-point locking french doors (plot specific) GRP front entrance door with multi-point locking Gardens, Paths and Drives	✓ ✓ ✓
Mains operated smoke detectors supplied in line with Building Regulations Double-glazed PVC-U windows with multi-point locking Double-glazed PVC-U multi-point locking french doors (plot specific) GRP front entrance door with multi-point locking Gardens, Paths and Drives Front garden turfed or shrubbed (weather permitting)*	✓ ✓ ✓
Mains operated smoke detectors supplied in line with Building Regulations Double-glazed PVC-U windows with multi-point locking Double-glazed PVC-U multi-point locking french doors (plot specific) GRP front entrance door with multi-point locking Gardens, Paths and Drives Front garden turfed or shrubbed (weather permitting) [†] Topsoil rotavated rear garden	✓ ✓ ✓ ✓ ✓
Mains operated smoke detectors supplied in line with Building Regulations Double-glazed PVC-U windows with multi-point locking Double-glazed PVC-U multi-point locking french doors (plot specific) GRP front entrance door with multi-point locking Gardens, Paths and Drives Front garden turfed or shrubbed (weather permitting)* Topsoil rotavated rear garden Open board fencing to rear boundary garden and gable end (plot specific)	✓ ✓ ✓ ✓ ✓

✓ = Standard features * = Options, upgrades and colour choices are available subject to stage of construction † = Where applicable

All of the specification listed is included in our houses as standard. For the specification included in our apartments, please see the separate apartment specification list. Recent changes in building regulations may affect the energy performance calculation on some new build homes. This means that the addition of a shower over a bath as an upgrade may no longer be available on selected homes. Please speak to our Sales Executive to find out more. Standard specifications are correct at time of going to print, but are subject to change without notice. Please contact the Sales Executive for further information.





The Baxter

3 BEDROOM HOME, TOTAL 818 sq ft / 76m²



GROUND FLOOR

Kitchen ^(max) 2.39m x 2.77m 7' 10" x 9' 1"

Living	Room/Dining	Area (ma	x)

4.58m x 4.10m	15' 0" x 13' 5"
WC	

2.39m x 1.17m 7' 10" x 3' 10"



FIRST FLOOR

Bedroom 1 ^(max) 4.58m x 3.64m	15' 0" x 11' 11"
Bedroom 2 ^(max) 2.59m x 3.33m	8' 6" x 10' 11"
Bedroom 3 ^(max) 1.92m x 3.33m	6' 4" x 10' 11"
Bathroom ^(over bath) 1.81m x 2.00m	5' 11" x 6' 7"



The Chalmers

3 BEDROOM HOME, TOTAL 1015sq ft / 94.3m²



GROUND FLOOR

Kitchen (max)

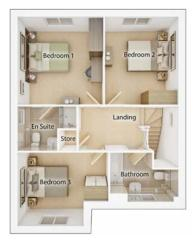
2.68m x 3.56m 8' 10" x 11' 8"

Living Room/Dining Area 3.87m x 5.47m 12' 9" >

3.87m x 5.47m 12' 9" x 18' 0"

5' 8" x 7' 0"

WC ^(max) 1.73m x 2.13m



FIRST FLOOR

Bedroom 1 3.55m x 3.65m	11' 8" x 12' 0"
Bedroom 2 3.04m x 3.65m	10' 0" x 12' 0"
Bedroom 3 ^(max) 3.76m x 3.05m	12' 4" x 10' 0"
Bathroom ^(over bath) 2.83m x 2.03m	9′ 4″ x 6′ 8″
En suite ^(over shower) 2.44m x 1.84m	8' 0" x 6' 1"



The Douglas

4 BEDROOM HOME, TOTAL 1117sq ft / 103.7m²



GROUND FLOOR

Kitchen 2.97m x 3.60m	9′ 9″ x 11′ 10″
Living Room 3.48m x 4.42m	11' 5" x 14' 6"
Dining Room ^(max) 2.52m x 3.13m	8′ 4″ x 10′ 4″
WC 1.87m x 1.25m	6' 2" x 4' 1"



FIRST FLOOR

Bedroom 1 2.76m × 3.45m	9' 1" × 11' 4"
Bedroom 2 ^(max) 2.83m × 3.72m	9' 3" × 12' 3"
Bedroom 3 ^(max) 3.66m × 2.36m	12' 0" × 7' 9"
Bedroom 4 ^(max) 3.04m × 3.19m	10' 0" × 10' 6"
Bathroom 2.54m × 1.60m	8′ 3″ × 5′ 3″



The Fraser

4 BEDROOM HOME, TOTAL 1271sq ft / 118.1m²



GROUND FLOOR

Kitchen/Dining Ar	ea
8.02m × 2.66m	26' 4" × 8' 9
Living Room	
3.17m × 5.24m	10' 5" × 17' 2"
WC	
2.03m × 1.10m	6' 8" × 3' 6"



FIRST FLOOR

Bedroom 1 4.28m × 3.09m	14' 0" × 10' 1"
Bedroom 2 3.18m × 3.58m	10' 5" × 11' 9"
Bedroom 3 3.68m × 2.89m	12' 1" × 9' 6"
Bedroom 4 2.58m × 2.79m	8' 5" × 9' 2"
Bathroom 2.58m × 2.20m	8′ 5″ × 7′ 3″
En suite 2.43m × 1.58m	8' 0" × 5' 2"



The Geddes

4 BEDROOM HOME, TOTAL 1348sq ft / 125.2m²



GROUND FLOOR Kitchen/Dining Area

8.27m × 2.80m 27' 2" × 9' 2"

Living Room	
3.16m × 5.34m	10' 5" × 17' 6"
WC	
2.54m × 1.14m	8' 4" × 3' 9"



FIRST FLOOR

Bedroom 1 ^(max) 3.78m × 3.89m	12' 5" × 13' 1"
Bedroom 2 ^(max) 4.39m × 2.88m	14' 5" × 9' 6"
Bedroom 3 2.65m × 3.48m	8' 8" × 11' 5"
Bedroom 4 3.19m × 2.89m	10' 6" × 9' 6"
Bathroom ^(max) 2.25m × 2.34m	7′ 5″ × 7′ 8″
En suite 1 ^(over shower) 2.10m × 1.81m	6' 11 × 5' 11
En suite 2 ^(over shower) 2.65m × 1.73m	8' 8" × 5' 8"



The Maxwell

4 BEDROOM HOME, TOTAL 1475sq ft / 137m²



GROUND FLOOR

ĸ	itch	en/	υ	Ini	ng	Ar	ea
~	~ ~	-		-			

8.69m x 3.0/m	28′ 6″ x 10′ 1″
Living Room 4.20m x 4.44m	13' 9" x 14' 7"
WC 1.78m x 1.12m	5' 11" x 3' 7"
Utility 1.82m x 2.14m	6′ 0″ x 7′ 2″

201 611 401 411



FIRST FLOOR

Bedroom 1 ^(max) 4.20m × 4.49m	13' 9" × 14' 9"
Bedroom 2 ^(max) 3.39m × 3.39m	11' 1" × 11' 1"
Bedroom 3 3.26m × 3.10m	10' 8" × 10' 2"
Bedroom 4 ^(max) 3.09m × 3.77m	10' 2" × 12' 5"
Bathroom ^(over bath) 2.20m × 3.10m	7' 3" × 10' 2"
En suite ^(inc. shower) 1.64m × 2.72m	5' 5" × 8' 11"



The Stewart

4 BEDROOM HOME, TOTAL 1629sq ft / 151.4m²



GROUND FLOOR

3.93m × 3.90m	12' 11" × 12' 10"
Living Room 4.87m × 3.90m	16' 0" × 12' 10"
Dining Room 3.41m × 2.88m	11' 2" × 9' 5"
Utility ^(max) 2.83m × 2.09m	9′ 4″ × 6′ 11″
WC 2.83m × 1.16m	9′ 4″ × 3′ 10″



FIRST FLOOR

13' 0" × 13' 0"
13' 0" × 11' 6"
11' 10" × 13' 0"
11′ 2″ × 9′ 5″
ower)
11' 0" × 6' 3"
8' 3" × 5' 0"
6' 1" × 7' 1"



The Wallace

5 BEDROOM HOME, TOTAL 1704sq ft / 158.3m²



GROUND FLOOR

 Kitchen/Dining Area

 5.86m x 3.41m
 19' 3" x 11' 2"

 Living Room

 3.86m x 5.06m
 12' 8" x 16' 7"

Dining Room 2.86m x 3.41m	9' 5" x 11' 2"
Utility 1.75m x 2.21m	5' 9" x 7' 3"
WC 1.13m x 2.14m	3′ 8″ x 7′ 0″




FIRST FLOOR

Bedroom 1	
3.86m x 3.95m	12' 8" x 13' 0"
Bedroom 2 (max)	
3.86m × 4.32m	12' 8" × 14' 2"
Bedroom 3 (max)	
3.85m × 3.34m	12' 8" × 11' 0"
Bedroom 4 (max)	
3.86m × 2.86m	12'8" × 9'5"
Bedroom 5	
Bearbonn 5	
2.75m × 2.45m	9'0"× 8'1"
2.75m × 2.45m	
2.75m × 2.45m Bathroom ^{(over bath & sh}	ower)
2.75m × 2.45m Bathroom ^{(over bath & sh} 2.74m × 2.14m	ower)
2.75m × 2.45m Bathroom ^{(over bath & sh} 2.74m × 2.14m En suite 1 ^(over shower)	ower) 9′ 0″ × 7′ 0″
2.75m × 2.45m Bathroom (over bath & sh 2.74m × 2.14m En suite 1 (over shower) 2.61m × 1.58m	ower) 9′ 0″ × 7′ 0″



Everyone knows buying a new home is an exciting time. But it can be a stressful one too, which is why our Sales Executives and Customer Relations Managers are there to help every step of the way, from your initial enquiry right through to opening the front door of your new home for the first time.





Special Offers are subject to Terms and Conditions, and they cannot be combined with other offers/schemes. Please speak to your sales executive for further details.

Take your next step



Find your dream home on our website.



Book an appointment to view our show homes.



Take a virtual tour of our homes from the comfort of your sofa.



Have your questions answered by calling our Sales Executives on **01506 353 443.**



Find out how we can get you moving with our buying schemes.



CALDERWOOD Blair Road, East Calder, West Lothian EH53 0TU CONTACT US ON 01506 353 443



Taylor Wimpey in their efforts to improve designs reserve the right to alter site plans, floor plans, elevations and specifications without notice. All lifestyle and location imagery used within this brochure is indicative only. Taylor Wimpey houses are sold freehold. Please see the development page on our website for further details. For terms and conditions on our schemes and incentives including Help to Buy, Part Exchange and easymover, go to www.taylorwimpey.co.uk/terms. Information is correct at the time of going to print. Please speak to your sales executive for further details.