Gwêl Yr Ynys

SULLY, VALE OF GLAMORGAN

HH

ΗH

Ŧ

Nestled away in the historic village of Sully is a premium selection of three, four and five bedroom homes. Ideal for couples, growing families and downsizers.

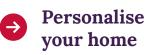


Contents

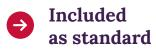


Welcome to Gwêl Yr Ynys









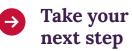








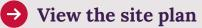






Welcome to Gwêl yr Ynys

Ideal for couples, growing families and downsizers alike, the homes at Gwêl yr Ynys are located in the beautiful Vale of Glamorgan countryside in close proximity to Penarth and the centre of Cardiff. Sully offers the perfect balance of village, seaside and city life.




Best of both worlds

Located in the charming village of Sully, Gwêl yr Ynys offers you a peaceful oasis with a thriving community, uninterrupted views and open spaces that are ideal for nature lovers.

With Penarth and Cardiff within a 30-minute drive away, you're never too far from the convenience and modern amenities of the big city.



Watch development video



Personalise your home

A new Taylor Wimpey home is a blank canvas, ready for you to put your stamp on even before you move in.

You can choose from a range of high quality options for your kitchen, bedroom and bathroom to suit your taste – and all from the comfort of your sofa. We offer a range of contemporary and traditional kitchen units and patterned or plain tiles for your bathroom, so whatever your preferred style we've got you covered.

Using our innovative Options Online tool, you can visualise your new home room-by-room and customise each as you go. For example, across different rooms, you can select your personal favourite from our extensive range of flooring offerings which include luxury carpet, LVT, vinyl and tiles. You can also choose your options with the help of your Sales Executive if you'd prefer.

Our customers have created some fantastic spaces in their homes and you can get inspiration from their choices by following us on Instagram. You can also check out a host of interior design tips on our website.





Options availability is subject to build stage of plots and options won't be available if plots have reached a certain build stage. Please contact the Sales Executive for further information.

Included as standard

From the external features to the finishing touches, every detail of our homes is designed with our customers in mind.

While you'll have the choice to upgrade, all of our houses are fitted with a range of high quality features at no extra cost to you.

You'll find a complete list of all items that come as standard in your house below.



Kitchens

All of our kitchens are fitted with beautiful units and worktops and you can choose your preferred style and colour to create your perfect cooking and entertaining space.

A range of accessories including stylish splashbacks, a stainless steel sink and taps, and lighting* give your kitchen a clean, contemporary finish. You'll get a modern, energy efficient oven with built-in hob and integrated hood.

Utility $rooms^{\dagger}$

Units will be fitted to match your chosen kitchen style, complete with a sink and tap. If your home has a toilet in the utility room, we'll fit a contemporary white basin and toilet for a sleek finish.





Bathrooms, en suites and shower rooms

Modern white sanitaryware, including toilet, basin and bath with chrome taps give your main bathroom a clean look. The matching sanitaryware is fitted in en suites and shower rooms which also benefit from an shower and glass enclosure.

For a distinct look, we offer a varied range of ceramic wall tiles for you to choose from to make your bathroom and en suite stand out from the crowd.

Garden[†]

The outside of your home is just as carefully considered as the inside. You'll get a fully turfed and landscaped front garden – including plants. The back garden includes a slabbed area and your privacy is protected by a garden fence.



All of the specification listed is included in our houses as standard. For the specification included in our apartments, please see the separate apartment specification list. Standard specifications are correct at time of going to print, but are subject to change without notice. Please contact the Sales Executive for further information. † = Where applicable.

Specification of our houses

Choice of stylish and contemporary kitchens from our Standard range Choice of stylish and contemporary kitchens from our Standard range Choice of laminated 40mm square edged worktops Stainless steel 1.5 bowl sink and drainer with mixer tap Choice of laminated 40mm square edged worktops Choice of laminated 40mm square edged worktops Stainless steel 1.5 bowl sink and drainer with mixer tap Choice of laminates include integrated fridge freezer & dishwasher (applicable to the Ransford, Standford, Winterford and all plots indicated below) Stainless steel Splash back above hob Stainless steel Splash back above hob Choice taps and fittings Choice distribution Choice distribution Choice taps and fittings Choice taps and chice taps and the secure tap and tap providi		
Choice of laminated 40mm square edged worktops · Choice of laminated 40mm square edged worktops · Stainless steel 1.5 bowl sink and drainer with mixer tap · Other Zanussi appliances include integrated fridge freezer & dishwasher tapplicable to the Ransford, Standford, Winterford and all plots indicated belowy · Stainless steel splash back above hob · Utility and cloakrooms · Stainles	Kitchens	
Stainless steel 1.5 bowl sink and drainer with mixer tap · Other Zanussi appliances include integrated fridge freezer & dishwasher 'gaplicable to the Ransford, Stainlerd, Winterford and all plots indicated belowy® · Stainless steel Splash back above hob · Stainless steel Zanussi oven, 4-burner gas hob and integrated extractor hood · Bathrooms, en suites · Echrone taps and fittings · Shower screen · Other Janus in under the state of the gap and fittings · Stainless steel Splash back above hob · Stainless steel Zanussi oven, 4-burner gas hob and integrated extractor hood · Bathrooms, en suites · Chrome taps and fittings · Shower screen · Other Janus and participe all walks in batho with base units to match kitchen · Integrated washing machine included (applicable to the Ransford, Standford, Winterford and all plots indicated below)® · Cultral heating/hot water systems · Stuly programmable gas central heating providing hot water · Vuly programmable gas central heating providing hot water · V socket to lounge ·	Choice of stylish and contemporary kitchens from our Standard range	\checkmark
Other Zanussi appliances include integrated fridge freezer & dishwasher · (applicable to the Ransford, Standford, Winterford and all plots indicated below) · Stainless steel Zanussi oven, 4-burner gas hob and integrated extractor hood · Bathrooms, en suites · Chrome taps and fittings · Shower screen · 40mm laminate square edged worktop with base units to match kitchen · integrated washing machine included (applicable to the Ransford, Standford, Winterford and all plots indicated below) · Central heating/hot water system · Evel programmable gas central heating providing hot water · Waste water heat recovery systems · Electrical features · IV point to bedroom 1 (to specific house types) · External PIR light located on front of property · Ouble socket in kitchen with USB charge points built in ·	Choice of laminated 40mm square edged worktops	✓
gapplicable to the Ransford, Standford, Winterford and all plots indicated below) · Stainless steel Zanussi oven, 4-burner gas hob and integrated extractor hood · Bathrooms, en suites · Chrome taps and fittings · Shower screen · 40mm laminate square edged worktop with base units to match kitchen · integrated washing machine included (applicable to the Ransford, Standford, Winterford and all plots indicated below) · Clitheight tilling to all walls in bathroom and en suites. Splashback tiling to WC · Central heating/hot water system · Fully programmable gas central heating providing hot water · Waste water heat recovery systems · Vioint to bedroom 1 (to specific house types) · External PIR light located on front of property · Dauble socket in kitchen with USB charge points built in ·	Stainless steel 1.5 bowl sink and drainer with mixer tap	\checkmark
Stainless steel Zanussi oven, 4-burner gas hob and integrated extractor hood · Bathrooms, en suites · Chrome taps and fittings · Shower screen · Utility and cloakrooms · Call-height tilling to all walls in bathroom and en suites. Splashback tilling to WC · Central heating/hot water system · Fully programmable gas central heating providing hot water · Vo scket to lounge · Vi socket to lounge · Vi socket to lounge · Vi point to bedroom 1 (to speclfic house types) · <	Other Zanussi appliances include integrated fridge freezer & dishwasher (applicable to the Ransford, Standford, Winterford and all plots indicated below) ^O	\checkmark
Bathrooms, en suites Chrome taps and fittings · Shower screen · Utility and cloakrooms · Integrated washing machine included (applicable to the Ransford, Standford, Winterford and all plots indicated below) · Central heating/hot water system · Euly programmable gas central heating providing hot water · Waste water heat recovery systems · TV socket to lounge · Visocket to lounge · Visocket to lounge · Visocket to bedroom 1 (to specific house types) · External PIR light located on front of property · Double socket in kitchen with USB charge points built in · </td <td>Stainless steel splash back above hob</td> <td>√</td>	Stainless steel splash back above hob	√
Chrome taps and fittings · Shower screen · Utility and cloakrooms · 40mm laminate square edged worktop with base units to match kitchen · 40mm laminate square edged worktop with base units to match kitchen · integrated washing machine included (applicable to the Ransford, Standford, Winterford and all plots indicated below) · Cill-height tiling to all walls in bathroom and en suites. Splashback tiling to WC · Central heating/hot water system · Fully programmable gas central heating providing hot water · Waste water heat recovery systems · TV socket to lounge · Vulpoint to bedroom 1 (to specific house types) · External PIR light located on front of property · Dububle socket in kitchen with USB charge points built in ·	Stainless steel Zanussi oven, 4-burner gas hob and integrated extractor hood	~
Shower screen for the secket in kitchen with USB charge points built in service screen for the secket in kitchen with USB charge points built in service screen for the service screen	Bathrooms, en suites	
Utility and cloakrooms 40mm laminate square edged worktop with base units to match kitchen · integrated washing machine included (applicable to the Ransford, Standford, Winterford and all plots indicated below) · icitl-height tiling to all walls in bathroom and en suites. Splashback tiling to WC · Central heating/hot water system · Fully programmable gas central heating providing hot water · Waste water heat recovery systems · Electrical features · TV socket to lounge · Valins operated smoke detectors · IV point to bedroom 1 (to specific house types) · External PIR light located on front of property · Double socket in kitchen with USB charge points built in ·	Chrome taps and fittings	\checkmark
40mm laminate square edged worktop with base units to match kitchen · 40mm laminate square edged worktop with base units to match kitchen · integrated washing machine included (applicable to the Ransford, Standford, Winterford and all plots indicated below) · Cill-height tiling to all walls in bathroom and en suites. Splashback tiling to WC · Central heating/hot water system · Fully programmable gas central heating providing hot water · Waste water heat recovery systems · Electrical features · TV socket to lounge · Valins operated smoke detectors · V point to bedroom 1 (to specific house types) · External PIR light located on front of property · Double socket in kitchen with USB charge points built in ·	Shower screen	\checkmark
Addition and initial enclose units of match kitchen integrated washing machine included (applicable to the Ransford, Standford, Winterford and all plots indicated below) Cill-height tiling to all walls in bathroom and en suites. Splashback tiling to WC Central heating/hot water system Fully programmable gas central heating providing hot water Fully prog	Utility and cloakrooms	
Cill-height tiling to all walls in bathroom and en suites. Splashback tiling to WC Central heating/hot water system Fully programmable gas central heating providing hot water Waste water heat recovery systems Celectrical features TV socket to lounge Mains operated smoke detectors TV point to bedroom 1 (to specific house types) External PIR light located on front of property Double socket in kitchen with USB charge points built in	40mm laminate square edged worktop with base units to match kitchen	\checkmark
Central heating/hot water system Fully programmable gas central heating providing hot water Waste water heat recovery systems Vaste water heat recovery systems V socket to lounge TV socket to lounge Vains operated smoke detectors V point to bedroom 1 (to specific house types) External PIR light located on front of property Couble socket in kitchen with USB charge points built in	Integrated washing machine included (applicable to the Ransford, Standford, Winterford and all plots indicated below)	\checkmark
Fully programmable gas central heating providing hot water ✓ Waste water heat recovery systems ✓ Electrical features ✓ TV socket to lounge ✓ Mains operated smoke detectors ✓ TV point to bedroom 1 (to specific house types) ✓ External PIR light located on front of property ✓ Double socket in kitchen with USB charge points built in ✓	Cill-height tiling to all walls in bathroom and en suites. Splashback tiling to WC	\checkmark
Waste water heat recovery systems ✓ Electrical features ✓ TV socket to lounge ✓ Mains operated smoke detectors ✓ TV point to bedroom 1 (to specific house types) ✓ External PIR light located on front of property ✓ Double socket in kitchen with USB charge points built in ✓	Central heating/hot water system	
Electrical features TV socket to lounge Mains operated smoke detectors TV point to bedroom 1 (to specific house types) External PIR light located on front of property Double socket in kitchen with USB charge points built in	Fully programmable gas central heating providing hot water	\checkmark
TV socket to lounge Mains operated smoke detectors TV point to bedroom 1 (to specific house types) External PIR light located on front of property Double socket in kitchen with USB charge points built in	Waste water heat recovery systems igodol	\checkmark
Wains operated smoke detectors ✓ TV point to bedroom 1 (to specific house types) ✓ External PIR light located on front of property ✓ Double socket in kitchen with USB charge points built in ✓	Electrical features	
IV point to bedroom 1 (to specific house types) Image: Comparison of the detector's External PIR light located on front of property Image: Comparison of the detector's Double socket in kitchen with USB charge points built in Image: Comparison of the detector's	TV socket to lounge	\checkmark
External PIR light located on front of property Double socket in kitchen with USB charge points built in	Mains operated smoke detectors	\checkmark
Double socket in kitchen with USB charge points built in	TV point to bedroom 1 (to specific house types)	\checkmark
	External PIR light located on front of property	\checkmark
Fibre optic hub under stairs with double socket	Double socket in kitchen with USB charge points built in	\checkmark
	Fibre optic hub under stairs with double socket	\checkmark

✓ = Standard features O = Only apply for the following plots; Plots 125,144-167,183-188, 204-205 † = Where applicable

All of the specification listed is included in our houses as standard. For the specification included in our apartments, please see the separate apartment specification list. Standard specifications are correct at time of going to print, but are subject to change without notice. Please contact the Sales Executive for further information.

Specification of our houses

Finishing touches	
White emulsion to all internal walls	\checkmark
White pre-finished internal doors with chrome handles	\checkmark
PVCu double glazed windows	\checkmark
External features	
Wiring only for external light to rear of property	✓
Outside tap to rear garden	\checkmark
External PIR light located on front of property	\checkmark
Detached garages – power & light when garage is situated within the property curtilage	\checkmark
PV Solar panels on selected plots ^O	\checkmark
Security and safety	
Mains-operated smoke detectors	√
Mains-operated smoke detectors Smoke dectector in roof space	✓ ✓
	✓ ✓
Smoke dectector in roof space ^O	✓ ✓ ✓
Smoke dectector in roof space O Gardens, paths and drives	-
Smoke dectector in roof space Gardens, paths and drives Front garden landscaped (as per landscaping layout)	✓
Smoke dectector in roof space Gardens, paths and drives Front garden landscaped (as per landscaping layout) Close board fencing to rear garden	✓
Smoke dectector in roof space Gardens, paths and drives Front garden landscaped (as per landscaping layout) Close board fencing to rear garden Optional Upgrades	✓
Smoke dectector in roof space Gardens, paths and drives Front garden landscaped (as per landscaping layout) Close board fencing to rear garden Optional Upgrades A range of optional upgrades are available subject to build stage	✓



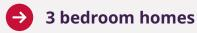
✓ = Standard features O = Only apply for the following plots; Plots 125,144-167,183-188, 204-205 † = Where applicable

All of the specification listed is included in our houses as standard. For the specification included in our apartments, please see the separate apartment specification list. Standard specifications are correct at time of going to print, but are subject to change without notice. Please contact the Sales Executive for further information.

Our homes















The Winterford

5 BEDROOM HOME



GROUND FLOOR

View development

Lounge 5.22m × 4.12m	17' 2" × 13' 7"
Lounge 2 4.74m × 3.56m	15' 7" × 11' 8"
Kitchen/Dining 6.36m × 3.83m	20' 11" × 12' 7"
Study 2.97m × 2.60m	9' 9" × 8' 6"



FIRST FLOOR

Bedroom 1 4.05m × 3.56m	13' 4" × 11' 8"
Bedroom 2 3.49m × 3.79m	11' 5" × 12' 5"
Bedroom 3 3.95m × 2.66m	13' 0" × 8' 9"
Bedroom 4 2.75m × 3.44m	9' 0 × 11' 3"
Bedroom 5 2.76m × 2.71m	9' 1" × 8' 11"

View our current availability



The Standford


4 BEDROOM HOME



GROUND FLOOR

View development

Lounge 3.66m × 4.96m	12' 0" × 16' 3"
Kitchen max. 6.32m × 3.80m	20' 9" × 12' 6"
Dining 3.66m × 2.72m	12' 0" × 8' 11"
Study 2.54m × 2.92m	8' 4" × 9' 7"



FIRST FLOOR

Bedroom 1 3.72m × 3.83m	12' 3" × 12' 7"
Bedroom 2 2.75m × 3.52m	9' 0" × 11' 7"
Bedroom 3 max. 4.06m × 3.47m	13' 4" × 11' 5"
Bedroom 4 max. 3.72m × 3.06m	12' 3" × 10' 1"

View our current availability



The Ransford

4 BEDROOM HOME



GROUND FLOOR

View development

Lounge	
3.84m × 7.10m	12' 7" × 23' 4"
Kitchen/Dining 6.60m × 3.47m	21' 8" × 11' 5"
Study 3.84m × 2.48m	12' 7" × 8' 2"



FIRST FLOOR

Bedroom 1 3.92m × 3.54m	12' 11" × 11' 7"
Bedroom 2 3.25m × 3.54m	10' 8" × 11' 7"
Bedroom 3 min. 2.80m × 2.82m	9' 2" × 9' 3"
Bedroom 4 3.84m × 2.24m	12' 7" × 7' 5"

View our current availability



The Manford

4 BEDROOM HOME



GROUND FLOOR

Lounge 3.88m × 4.74m	12' 9" × 15' 7"
Kitchen/Dining 8.11m × 2.88m	26' 7" × 9' 6"
Study 2.10m × 2.65m	6' 11" × 8' 8"



FIRST FLOOR

Bedroom 1 max. 3.88m × 3.03m	12' 9" × 9' 11"
Bedroom 2 max. 3.09m × 3.33m	10' 2" × 10' 11"
Bedroom 3 max. 3.03m × 3.66m	10' 0" × 12' 0"
Bedroom 4 max. 2.75m × 3.28m	9' 0" × 10' 9"

\rightarrow Discover more about this home

View our current availability



The Dunham

4 BEDROOM HOME



GROUND FLOOR

View development

Lounge max.	
4.06m × 4.22m	13' 4" × 13' 10"

Kitchen/Dining max.	
6.51m × 3.85m	21' 4" × 12' 8"



FIRST FLOOR

Bedroom 1 3.37m × 4.24m	11' 1" × 13' 11"
Bedroom 2 4.11m × 2.83m	13' 6" × 9' 4"
Bedroom 3 3.44m × 3.28m	11' 3" × 10' 9"
Bedroom 4 2.65m × 2.83m	8' 9" × 9' 4"

View our current availability



The Lanford

4 BEDROOM HOME



GROUND FLOOR

Lounge 3.24m × 4.57m	10' 8" × 15' 0"
Kitchen/Dining 2.85m × 6.87m	9' 4" × 22' 7"
Study 2.17m × 2.21m	7' 2" × 7' 3"



FIRST FLOOR

Bedroom 1 3.33m × 3.47m	10' 10" × 11' 5"
Bedroom 2 2.69m × 2.82m	8' 10" × 9' 3"
Bedroom 3 2.84m × 2.59m	9' 4" × 8' 6"
Bedroom 4 max. 3.31m × 2.62m	10' 11" × 8' 7"

View development





The Midford

4 BEDROOM HOME



GROUND FLOOR Lounge 3.62m × 4.49m 11' 11" × 14' 9"

Kitchen/Dining 5.71m × 3.38m

18	8' 9"	× 11'	1"



FIRST FLOOR

Bedroom 1 3.27m × 3.61m	10' 9" × 11' 10"
Bedroom 2 2.81m × 3.53m	9' 3" × 11' 7"
Bedroom 3 min. 2.81m × 2.52m	9' 3" × 8' 3"
Bedroom 4 2.35m × 2.23m	7' 9" × 7' 4"

Discover more about this home

View our current availability



The Coltford

3 BEDROOM HOME




GROUND FLOOR

Lounge max. 4.24m × 4.22m

13' 11" × 13' 10"

Kitchen/Dining 5.27m × 3.00m

17' 4" × 9' 10"



FIRST FLOOR

Bedroom 1 4.58m × 3.00m	15' 1" × 9' 10"
Bedroom 2 3.00m × 3.46m	9' 10" × 11' 4"
Bedroom 3 min. 2.18m × 2.13m	7' 2" × 7' 0"

View development





The Easedale

3 BEDROOM HOME



GROUND FLOOR

Lounge 3.02m × 5.10m

9' 11" × 16' 9"

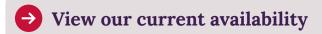
Kitchen/Dining 2.95m × 5.10m 9'

9' 8" × 16' 9"



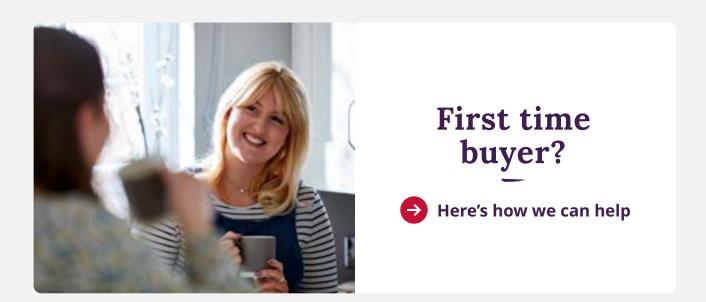
FIRST FLOOR Bedroom 1 3.08m × 3.78m 10' 1" × 12' 5" Bedroom 2 2.95m × 2.86m 9' 8" × 9' 5" Bedroom 3 2.95m × 2.15m 9' 8" × 7' 1"








Everyone knows buying a new home is an exciting time. But it can be a stressful one too, which is why our sales executives and customer relations managers are there to help every step of the way, from your initial enquiry right through to opening the front door of your new home for the first time.



Existing home owner?



Here's how we can help



Special Offers are subject to Terms and Conditions, and they cannot be combined with other offers/schemes. Please speak to your sales executive for further details.

Take your next step



Find your dream home on our website.



Book an appointment to view our show homes.



Take a virtual tour of our homes from the comfort of your sofa.

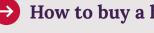


Have your questions answered by calling our sales executives on 02921 672 917.



Find out how we can get you moving with our buying schemes.

Book an appointment



How to buy a home





GWÊL YR YNYS Cog Road, Sully, Vale of Glamorgan, CF64 5UD CONTACT US ON 02921 672 917



Taylor Wimpey in their efforts to improve designs reserve the right to alter site plans, floor plans, elevations and specifications without notice. All lifestyle and location imagery used within this brochure is indicative only. Taylor Wimpey houses are sold freehold and apartments are sold leasehold. Please see the development page on our website for further details. For terms and conditions on our schemes and incentives including Help to Buy, Part Exchange and easymover, go to www.taylorwimpey.co.uk/terms. Information is correct at the time of going to print. Please speak to your sales executive for further details. 77492 TWSW/August 2023.