Wolsey Grange IPSWICH, SUFFOLK A beautiful collection of one, two, three, four and five bedroom homes, situated on the outskirts of Ipswich.



Contents

- Welcome to Wolsey Grange
- 03
- Personalise your home



Included as standard



Our homes



→ Ways to buy



Take your next step

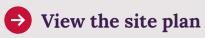


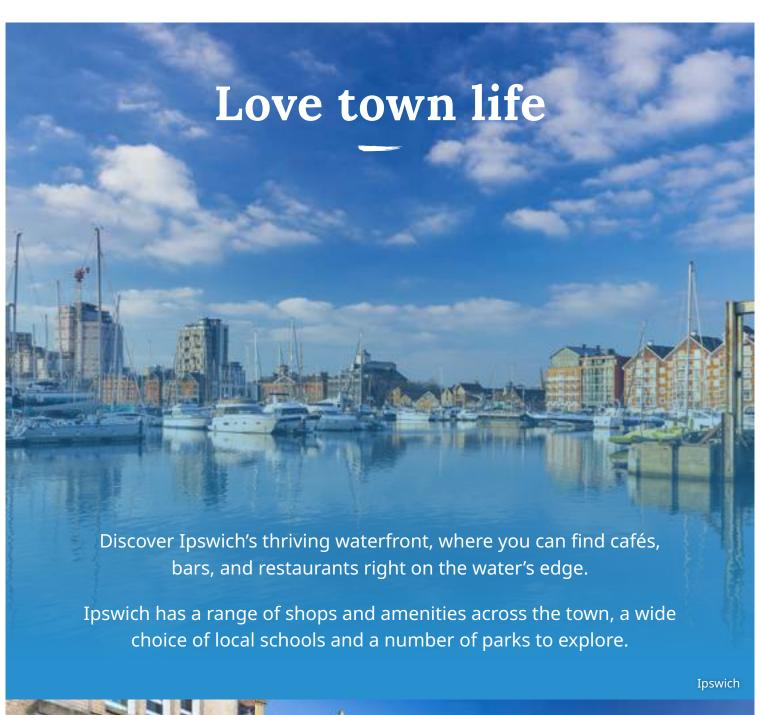
Welcome to Wolsey Grange

Wolsey Grange is thoughtfully designed with a balanced landscape of modern homes and open green spaces, including a play park for young children to enjoy.

Within easy reach of Felixstowe and Colchester, and with direct routes to London Liverpool Street from Ipswich train station, Wolsey Grange is the perfect choice for commuters.













Personalise your home

A new Taylor Wimpey home is a blank canvas, ready for you to put your stamp on even before you move in.

You can choose from a range of high quality options for your kitchen, bedroom and bathroom to suit your taste – and all from the comfort of your sofa. We offer dark and light kitchen units and patterned or plain tiles for your bathroom, so whatever your preferred style we've got you covered.

Using our innovative Options Online tool, you can visualise your new home room-by-room and customise each as you go. You can also choose your options with the help of your Sales Executive if you'd prefer.

Our customers have created some fantastic spaces in their homes and you can get inspiration from their choices by following us on Instagram. You can also check out a host of interior design tips on our website.







Options availability is subject to build stage of plots and options won't be available if plots have reached a certain build stage. Please contact the Sales Executive for further information.

Included as standard

From the external features to the finishing touches, every detail of our homes is designed with our customers in mind.

While you'll have the choice to upgrade some of our standard offerings, all of our houses are fitted with a range of high quality features at no extra cost to you.

You'll find a complete list of all items that come as standard in your house below.



Kitchens

All of our kitchens are fitted with beautiful units and worktops and you can choose your preferred style and colour to create your perfect cooking and entertaining space.

A range of accessories including stylish splashbacks give your kitchen a clean, contemporary finish. You'll get a modern, energy efficient Zanussi oven with built-in gas hob and integrated hood and extractor fan too.

Utility rooms[†]

If your home has a utility room, units will be fitted to match your chosen kitchen style.



Bathrooms, en suites† and shower rooms†

Modern white sanitaryware, including toilet, basin and bath with chrome Ideal Standard taps give your main bathroom a clean look. The same sanitaryware is fitted in en suites and shower rooms which also benefit from an Aqualisa shower and glass enclosure. For a distinct look, we offer a varied range of Porcelanosa ceramic wall tiles for you to choose* from to make your bathroom and en suite stand out from the crowd.

Garden[†]

The outside of your home is just as carefully considered as the inside. You'll get a fully turfed and landscaped front garden. The back garden includes a slabbed area and your privacy is protected by a garden fence.



All of the specification listed is included in our houses as standard. For the specification included in our apartments, please see the separate apartment specification list.

Standard specifications are correct at time of going to print, but are subject to change without notice. Please contact the Sales Executive for further information.

* = Options, upgrades and colour choices are available subject to stage of construction. † = Where applicable.

Our homes

2 bedroom apartments



2 bedroom homes







3 bedroom homes



5 bedroom homes







→ View the site plan



Ramsey House

2 BEDROOM APARTMENTS





Second floor



First floor



Ground floor





Second floor



First floor



Ground floor

PLOTS 201, 203 & 205

Kitchen/Living/Dining Area

7.37m × 3.80m 24'2" × 12'6"

Bedroom 1

3.97m × 3.16m 13'1" × 10'5"

Bedroom 2

5.24m × 2.27m 17'2" × 7'6"

Total internal floor area

67.60m² 728.7 sq ft

PLOTS 202, 204 & 206

Kitchen/Living/Dining Area

7.37m × 3.80m 24'2" × 12'6" **Bedroom 1**

13'1" × 10'5"

3.97m × 3.16m

Bedroom 2 5.24m × 2.27m 17'2" × 7'6"

Total internal floor area

68.40m² 736.3 sq ft



Discover more about this development





Robinson House

2 BEDROOM APARTMENTS





Second floor



First floor



Ground floor





Second floor



First floor



Ground floor

PLOTS 239, 241 & 243

Kitchen/Living/Dining Area

24'2" × 12'6" 7.37m × 3.80m

Bedroom 1

3.97m × 3.16m 13'1" × 10'5"

Bedroom 2

5.24m × 2.27m 17'2" × 7'6"

Total internal floor area

67.60m² 728.7 sq ft

PLOTS 240, 242 & 244

Kitchen/Living/Dining Area

24'2" × 12'6" 7.37m × 3.80m **Bedroom 1**

13'1" × 10'5"

Bedroom 2

3.97m × 3.16m

5.24m × 2.27m 17'2" × 7'6"

Total internal floor area

68.40m² 736.3 sq ft



Discover more about this development





1 Bedroom Home

PLOTS 197 & 200



GROUND FLOOR Kitchen/Living/Dining Area4.90m × 3.74m min 16'1" × 12'3" min



FIRST FLOOR Bedroom 1 max.

4.65m × 2.72m 15'3" × 8'11" **Total internal floor area**45.2 sq. m. 487 sq. ft.







1 Bedroom Home

PLOTS 198 & 199



GROUND FLOOR Kitchen/Living/Dining Area

4.90m × 3.74m min 16'1" × 12'3" min



FIRST FLOOR

Bedroom 1 max.

4.65m × 2.72m 15'3" × 8'11"

Total internal floor area

45.2 sq. m. 487 sq. ft.



Discover more about this development





The Canford

2 BEDROOM HOME, TOTAL 676 sq ft / 62.80m²



GROUND FLOOR

Kitchen

3.02m × 1.85m 9'11" × 6'1"

Living/Dining Area max.

4.73m × 3.98m 15'6" × 13'1"



FIRST FLOOR

Bedroom 1

3.08m × 2.94m 10'1" × 9'8"

Bedroom 2

3.36m max. × 2.56m 11'0" max. × 8'5"



Discover more about this home



> View our current availability

The floor plans depict a typical layout of this house type. For exact plot specification, details of external and internal finishes, dimensions and floor plan differences consult your Sales Executive.

All dimensions are + or – 50mm and floor plans are not shown to scale. The kitchen layout and furniture positions are for indicative purposes only. The computer generated image is for illustrative purposes only and it is from an imaginary viewpoint within an open space area. Its purpose is to give a feel for the development, not an accurate description of each property. The illustration shows a typical Taylor Wimpey home of this type, but there are, however, variances from site to site. External materials, finishes, landscaping and the position of garages (where provided) may vary throughout the development. Properties may also be built handed (mirror image).

Images may include optional upgrades at an additional cost. Please ask for further details. Please speak to our sales executives regarding the tenure of our new homes. 54119 / January 2023.



The Gosford

3 BEDROOM HOME, TOTAL 852 sq ft / 79.10m²



GROUND FLOOR

Kitchen/Dining Area

15'6" × 9'5" 4.72m × 2.87m

Living Room max.

4.26m × 3.69m 14'0" × 12'1"



FIRST FLOOR

Bedroom 1 min.

9'9" × 9'4" 2.96m × 2.83m

Bedroom 2

3.30m × 2.63m 10'10" × 8'8"

Bedroom 3

3.55m × 2.00m 11'8" × 6'7"



Discover more about this home





The Easedale

3 BEDROOM HOME, TOTAL 917 sq ft / 85.10m²





GROUND FLOOR

Kitchen/Dining Area

5.10m × 2.95m 16'9" × 9'8"

Living Room

5.10m × 3.02m 16'9" × 9'11"

FIRST FLOOR

Bedroom 1

3.81m × 3.08m 12'6" × 10'1"

Bedroom 2

2.95m × 2.86m 9'8" × 9'5"

Bedroom 3

2.95m × 2.15m 9'8" × 7'1"



Discover more about this home





The Yewdale

3 BEDROOM HOME, TOTAL 917 sq ft / 85.10m²





GROUND FLOOR

Kitchen/Dining Area

16'9" × 9'8" 5.10m × 2.95m

Living Room

16'9" × 9'11" 5.10m × 3.02m

FIRST FLOOR

Bedroom 1

3.81m × 3.08m 12'6" × 10'1"

Bedroom 2

2.95m × 2.86m 9'8" × 9'5"

Bedroom 3

2.95m × 2.15m 9'8" × 7'1"



Discover more about this home





The Braxton

3 BEDROOM HOME, TOTAL 1,070 sq ft / 99.40m²



GROUND FLOOR Kitchen/Dining Area 4.25m × 3.43m max. 14'0" × 11'3" max.

Living Room 4.19m × 2.44m min. 13'9" × 8'0" min.



FIRST FLOOR Bedroom 2 4.25m × 2.82m min. 14'0" × 9'3" min.

Bedroom 3 3.59m × 2.11m 11'10" × 6'11"



SECOND FLOOR Bedroom 1 6.64m max. × 2.76m min. 21'10" max. × 9'1" min.



Discover more about this home





The Midford

4 BEDROOM HOME, TOTAL 1,153 sq ft / 107.10m²



GROUND FLOOR

Kitchen/Dining Area

18'9" × 11'1" 5.71m × 3.38m

Living Room

4.38m × 3.62m 14'5" × 11'11"



FIRST FLOOR

Bedroom 1

3.61m × 3.27m 11'10" × 10'9"

Bedroom 2

3.53m × 2.81m 11'7" × 9'3"

Bedroom 3

2.81m × 2.52m min. 9'3" × 8'3" min.

Bedroom 4

2.35m × 2.23m 7'9" × 7'4"



Discover more about this home





The Trusdale

4 BEDROOM HOME, TOTAL 1,226 sq ft / 113.80m²



GROUND FLOOR

Kitchen/Dining Area

6.09m × 3.58m max. 20'0" × 11'9" max.

Living Room

20'0" × 11'4" 6.09m × 3.46m



FIRST FLOOR

Bedroom 1

3.74m max. × 3.52m 12'4" max. × 11'7"

Bedroom 2

3.64m × 2.95m 11'11" × 9'8"

Bedroom 3

3.05m × 2.51m 10'0" × 8'3"

Bedroom 4

3.54m × 2.25m 11'7" × 7'5"



Discover more about this home





The Manford

4 BEDROOM HOME, TOTAL 1,368 sq ft / 127.00m²



GROUND FLOOR

Kitchen/Dining Area

8.11m × 3.26m max. 26'7" × 10'9" max.

Living Room

4.74m × 3.88m 15'7" × 12'9"

Study

2.61m × 2.10m 8'7" × 6'11"



FIRST FLOOR

Bedroom 1

3.88m max. × 3.71m 12'9" max. × 12'2"

Bedroom 2

4.02m × 3.09m max. 13'2" × 10'2" max.

Bedroom 3

3.66m × 3.03m max. 12'0" × 10'0" max.

Bedroom 4 max.

3.97m × 2.75m 13'0" × 9'0"



Discover more about this home





The Garrton

5 BEDROOM HOME, TOTAL 1,803 sq ft / 167.50m²







GROUND FLOOR

Kitchen/Dining Area

 $8.34m \times 3.46m \text{ max.} \quad 27'4" \times 11'4" \text{ max.}$

Living Room

4.74m × 3.34m 15'7" × 11'0"

Study

2.73m × 2.31m 9'0" × 7'7"

FIRST FLOOR

Bedroom 1

3.98m × 3.34m 13'1" × 11'0"

Bedroom 4

3.62m × 2.75m 11'11" × 9'0"

Bedroom 5

2.98m × 2.54m 9'9" × 8'4"

SECOND FLOOR

Bedroom 2

4.66m × 3.36m 15'4" × 11'1"

Bedroom 3

3.65m × 2.84m 12'0" × 9'4"



Discover more about this home



Ways to buy

Everyone knows buying a new home is an exciting time. But it can be a stressful one too, which is why our Sales Executives and Customer Relations Managers are there to help every step of the way, from your initial enquiry right through to opening the front door of your new home for the first time.




First time buyer?

Here's how we can help

Existing home owner?

Here's how we can help



Please speak to your Sales Executive for further details.

Take your next step



Find your dream home on our website.



Book an appointment to view our show homes.



Take a virtual tour of our homes from the comfort of your sofa.

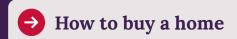


Have your questions answered by calling our sales executives on 01473 905 071



Find out how we can get you moving with our buying schemes.











WOLSEY GRANGE Poplar Lane, Ipswich, Suffolk, IP8 3FF
CONTACT US ON 01473 905 071

