




Contents

Welcome to Half Penny Meadows



Personalise your home



Included as standard



Our homes



Ways to buy



Take your next step

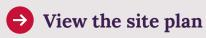


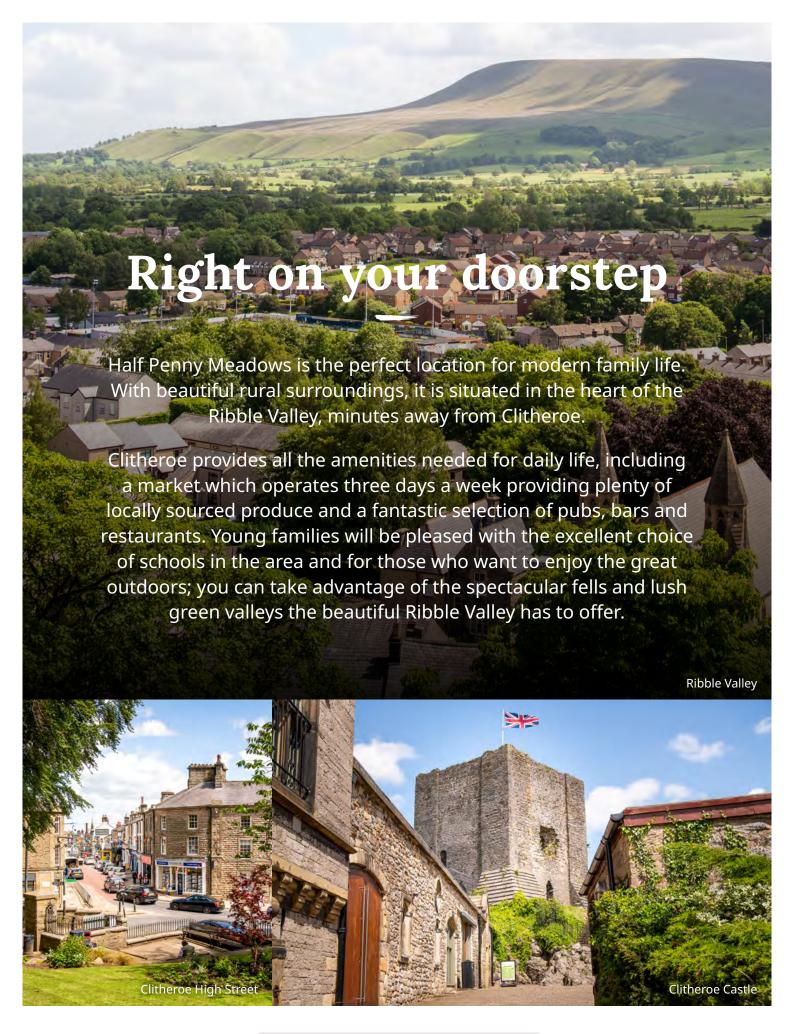
Welcome to Half Penny Meadows

Here you'll find a superb choice of two, three, four and five bedroom homes ideally located in the historic town of Clitheroe.

It's the ideal place to live, work and enjoy life.











Personalise your home

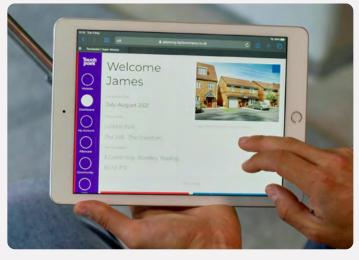
A new Taylor Wimpey home is a blank canvas, ready for you to put your stamp on even before you move in.

You can choose from a range of high quality options for your kitchen, bedroom and bathroom to suit your taste – and all from the comfort of your sofa. We offer dark and light kitchen units and patterned or plain tiles for your bathroom, so whatever your preferred style we've got you covered.

Using our innovative Options Online tool, you can visualise your new home room-by-room and customise each as you go. You can also choose your options with the help of your Sales Executive if you'd prefer.

Our customers have created some fantastic spaces in their homes and you can get inspiration from their choices by following us on Instagram. You can also check out a host of interior design tips on our website.







Options availability is subject to build stage of plots and options won't be available if plots have reached a certain build stage. Please contact the Sales Executive for further information.

Included as standard

From the external features to the finishing touches, every detail of our homes is designed with our customers in mind.

While you'll have the choice to upgrade some of our standard offerings, all of our houses are fitted with a range of high quality features at no extra cost to you.

You'll find a complete list of all items that come as standard in your house below.



Kitchens

All of our kitchens are fitted with beautiful units and worktops and you can choose your preferred style and colour to create your perfect cooking and entertaining space.

A range of accessories including stylish splashbacks, a stainless steel sink and Zeno Taps, and lighting gives your kitchen a clean, contemporary finish. You'll get a modern, energy efficient Zanussi oven with built-in gas hob and integrated hood and extractor fan too.

Utility rooms[†]

Units will be fitted to match your chosen kitchen style, complete with a stainless steel sink and Zeno Taps. If your home has a toilet in the utility room, we'll fit a contemporary white basin and toilet for a sleek finish.



Bathrooms, en suites and shower rooms

Modern white sanitaryware, including toilet, basin and bath with chrome Ideal Standard taps give your main bathroom a clean look. The same sanitaryware is fitted in en suites and shower rooms which also benefit from an Aqualisa shower and glass enclosure.

For a distinct look, we offer a varied range of Porcelanosa ceramic wall tiles for you to choose from to make your bathroom and en suite stand out from the crowd.

Garden[†]

The outside of your home is just as carefully considered as the inside. You'll get a fully turfed and landscaped front garden – including plants. The back garden includes a slabbed area and your privacy is protected by a garden fence.



All of the specification listed is included in our houses as standard. For the specification included in our apartments, please see the separate apartment specification list. Standard specifications are correct at time of going to print, but are subject to change without notice. Please contact the Sales Executive for further information, † = Where applicable.

Our homes

2 bedroom apartments



2 bedroom homes



3 bedroom homes

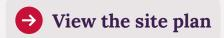


4 bedroom homes



5 bedroom homes








Bowland apartments

2 BEDROOM APARTMENTS, TOTAL 737 sq. ft.









THE BOWLAND V1

Lounge/Dining 3.19m × 4.77m	10' 6" × 15' 7"
Kitchen 3.85m × 2.50m	12' 8" × 8' 2"
Bedroom 1 3.31m × 4.05m	10' 11" × 13' 3"
Bedroom 2 2.66m × 4.05m	8' 9" × 13' 3"

→ View development

THE BOWLAND V2

Lounge/Dining	-
3.19m × 4.77m	10' 6" × 15' 7"
Kitchen 3.88m × 2.50m	12' 8" × 8' 2"
Bedroom 1 3.31m × 4.00m	10' 10" × 13' 1"
Bedroom 2 min. 2.66m × 3.31m	8' 9" × 10' 10"





The Pendleton

2 BEDROOM HOME, TOTAL 721 sq. ft.



GROUND FLOOR

Lounge/Dining 6.87m × 3.17m	22' 7" × 10' 5"
Kitchen 2.96m × 2.75m	9' 9" × 9' 0"
Bedroom 1 2.59m × 3.51m	8' 6" × 11' 6"
Bedroom 2 2.96m × 3.40m	9' 9" × 11' 2"







The Beauford

2 BEDROOM HOME, TOTAL 873 sq. ft.



GROUND FLOOR

Lounge max.

3.67m × 4.04m 12' 1" × 13' 3"

Kitchen/Dining

4.70m × 2.87m 15' 5" × 9' 5"



FIRST FLOOR

Bedroom 1

2.94m × 3.57m 9' 8" × 11' 9"

Bedroom 2

4.70m × 2.55m 15' 5" × 8' 4"





> View our current availability



The Gosford

3 BEDROOM HOME, TOTAL 866 sq. ft.



GROUND FLOOR

Lounge max.

3.69m × 4.26m 12' 1" × 14' 0"

Kitchen/Dining

4.72m × 2.87m 15' 6" × 9' 5"



FIRST FLOOR

Bedroom 1 min.

2.96m × 2.83m 9'9" × 9'4"

Bedroom 2

8'8" × 10' 10" 2.63m × 3.30m

Bedroom 3 max.

2.00m × 3.55m 6' 7" × 11' 8"



Discover more about this home



View our current availability



The Easedale

3 BEDROOM HOME, TOTAL 931 sq. ft.





GROUND FLOOR

Lounge

3.02m × 5.10m 9' 11" × 16' 9"

Kitchen/Dining

2.95m × 5.10m 9' 8" × 16' 9"

FIRST FLOOR

Bedroom 1

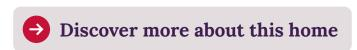
3.08m × 3.83m 10' 1" × 12' 7"

Bedroom 2

2.95m × 2.86m 9' 8" × 9' 5"

Bedroom 3

2.95m × 2.15m 9' 8" × 7' 1"







The Amersham

3 BEDROOM HOME, TOTAL 990 sq. ft.



GROUND FLOOR

Lounge max. 3.49m × 4.03m	11' 6" × 13' 3"
Kitchen 4.36m × 2.87m	14' 4" × 9' 5"
Study 2.22m × 1.67m	7' 2" × 5' 4"



FIRST FLOOR

Bedroom 1	
3.21m × 4.21m	10' 6" × 13' 10"
Bedroom 2 max. 4.36m × 3.02m	14' 4" × 9' 11"
Bedroom 3 max. 2.89m × 2.88m	9' 6" × 9' 6"







The Alton G

3 BEDROOM HOME, TOTAL 1,085 sq. ft.







GROUND FLOOR

Lounge

4.23m × 3.49m 13' 11" × 11' 6"

Kitchen/Dining max.

6.66m × 3.11m 21' 11" × 10' 3"

GROUND FLOOR

Lounge

4.23m × 3.49m 13' 11" × 11' 6"

Kitchen/Dining max.

6.66m × 3.11m 21' 11" × 10' 3"

SECOND FLOOR

Bedroom 1 max ex. dormer

6.66m × 3.11m 21' 11" × 10' 3"







The Lydford

4 BEDROOM HOME, TOTAL 1,099 sq. ft.



GROUND FLOOR

Lounge

3.27m × 4.43m 10' 9" × 14' 6"

Kitchen/Dining

5.36m × 3.38m 17' 7" × 11' 1"



FIRST FLOOR

Bedroom 1

3.17m × 3.79m 10' 5" × 12' 5"

Bedroom 2

3.17m × 3.35m 10' 5" × 11' 0"

Bedroom 3 max.

2.10m × 3.30m 6' 11" × 10' 10"

Bedroom 4

2.23m × 2.10m 7' 4" × 6' 11"





View our current availability



The Trusdale

4 BEDROOM HOME, TOTAL 1,243 sq. ft.





GROUND FLOOR

Lounge

3.46m × 6.09m 11' 4" × 20' 0"

Kitchen/Dining max.

3.58m × 6.09m 11' 9" × 20' 0"

FIRST FLOOR

Bedroom 1

3.52m × 3.75m 11' 7" × 12' 4"

Bedroom 2 max.

3.64m × 2.95m 11' 11" × 9' 8"

Bedroom 3

2.51m × 3.05m 8' 3" × 10' 0"

Bedroom 4 max.

3.54m × 2.25m 11' 7" × 7' 5"



Discover more about this home



View our current availability



The Coltham

4 BEDROOM HOME, TOTAL 1,259 sq. ft.



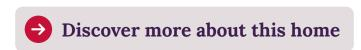
GROUND FLOOR

Lounge max. 3.84m × 4.53m 11"	12' 7" × 14'
Kitchen/Dining	
5.39m × 2.86m	17' 8" × 9' 5"



FIRST FLOOR

Bedroom 1 max. 3.84m × 3.10m	12' 7" × 10' 2"
Bedroom 2 3.66m × 3.15m	12' 0" × 10' 4"
Bedroom 3 3.33m × 3.40m	10' 11" × 11' 2"
Bedroom 4 2.58m × 2.88m	8' 6" × 9' 6"







The Waysdale

4 BEDROOM HOME, TOTAL 1,549 sq. ft.



GROUND FLOOR

Lounge

4.47m × 4.62m 14' 8" × 15' 2"

Kitchen/Breakfast/Family

3.50m × 6.82m 11' 6" × 22' 5"

Dining

3.05m × 2.89m 10' 0" × 9' 6"



FIRST FLOOR

Bedroom 1

3.50m × 3.77m 11' 6" × 12' 5"

Bedroom 2 max.

2.95m × 4.62m 9' 8" × 15' 2"

Bedroom 3

3.05m × 2.89m 10' 0" × 9' 6"

Bedroom 4 max.

2.78m × 3.54m 9' 2" × 11' 8"





View our current availability



The Lavenham

5 BEDROOM HOME, TOTAL 1,646 sq. ft.



GROUND FLOOR

Lounge min. 3.90m × 5.26m	12′ 10″ × 17′ 3″
Kitchen max. 5.69m × 3.30m	18' 8" × 10' 10"
Dining 3.06m × 3.20m	10′ 1″ × 10′ 6″



FIRST FLOOR

Bedroom 1 min. 4.56m × 3.80m	15′ 0″ × 12′ 6″
Bedroom 2 3.81m × 3.52m	12′ 6″ × 11′ 7″
Bedroom 3 3.40m × 2.69m	11′ 2″ × 8′ 10″
Bedroom 4 3.28m × 2.69m	10′ 9″ × 8′ 10″
Bedroom 5 min. 2.85m × 3.00m	9′ 4″ × 9′ 10″





Ways to buy

Everyone knows buying a new home is an exciting time. But it can be a stressful one too, which is why our sales executives and customer relations managers are there to help every step of the way, from your initial enquiry right through to opening the front door of your new home for the first time.



First time buyer?

Here's how we can help

Existing home owner?

Here's how we can help



Special Offers are subject to Terms and Conditions, and they cannot be combined with other offers/schemes. Please speak to your sales executive for further details.

Take your next step



Find your dream home on our website.



Book an appointment to view our show homes.



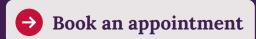
Take a virtual tour of our homes from the comfort of your sofa.

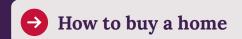


Have your questions answered by calling our sales executives on **01254 375 196.**



Find out how we can get you moving with our buying schemes.











HALF PENNY MEADOWS Pendle Road, Clitheroe, Lancashire, BB7 1LN

CONTACT US ON 01254 375 196

