East Hollinsfield MIDDLETON, GREATER MANCHESTER

East Hollinsfield is a superb collection of three and four bedroom homes situated in the town of Middleton, within the borough of Rochdale.




Contents

Welcome to East Hollinsfield



Personalise your home



Included as standard



Our homes



Ways to buy



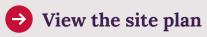
Take your next step

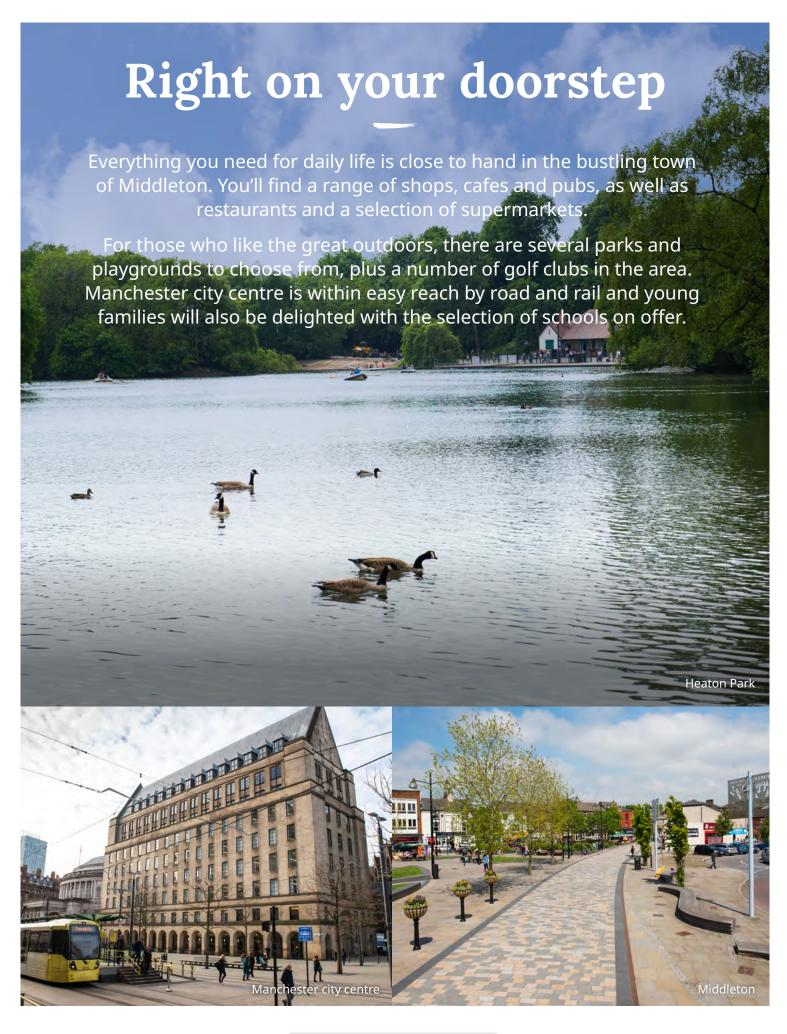


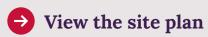


Set in the town of Middleton, East Hollinsfield is perfectly located to commute easily into Rochdale and Manchester for shopping and entertainment. With a new selection of 90, 3 & 4 bedroom homes, there's something for everyone to choose from and young families will be delighted with the selection of schools on offer close by.











Personalise your home

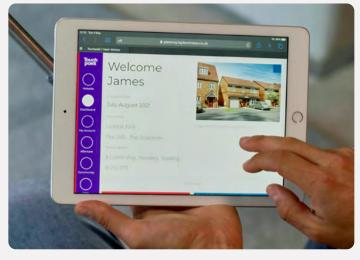
A new Taylor Wimpey home is a blank canvas, ready for you to put your stamp on even before you move in.

You can choose from a range of high quality options for your kitchen, bedroom and bathroom to suit your taste – and all from the comfort of your sofa. We offer dark and light kitchen units and patterned or plain tiles for your bathroom, so whatever your preferred style we've got you covered.

Using our innovative Options Online tool, you can visualise your new home room-by-room and customise each as you go. You can also choose your options with the help of your Sales Executive if you'd prefer.

Our customers have created some fantastic spaces in their homes and you can get inspiration from their choices by following us on Instagram. You can also check out a host of interior design tips on our website.







Options availability is subject to build stage of plots and options won't be available if plots have reached a certain build stage. Please contact the Sales Executive for further information.

Included as standard

From the external features to the finishing touches, every detail of our homes is designed with our customers in mind.

While you'll have the choice to upgrade some of our standard offerings, all of our houses are fitted with a range of high quality features at no extra cost to you.

You'll find a complete list of all items that come as standard in your house below.



Kitchens

All of our kitchens are fitted with beautiful units and worktops and you can choose your preferred style and colour to create your perfect cooking and entertaining space.

A range of accessories including stylish splashbacks, a stainless steel sink and Zeno Taps, and lighting gives your kitchen a clean, contemporary finish. You'll get a modern, energy efficient Zanussi oven with built-in gas hob and integrated hood and extractor fan too.

Utility rooms[†]

Units will be fitted to match your chosen kitchen style, complete with a stainless steel sink and Zeno Taps. If your home has a toilet in the utility room, we'll fit a contemporary white basin and toilet for a sleek finish.



Bathrooms, en suites and shower rooms

Modern white sanitaryware, including toilet, basin and bath with chrome Ideal Standard taps give your main bathroom a clean look. The same sanitaryware is fitted in en suites and shower rooms which also benefit from an Aqualisa shower and glass enclosure.

For a distinct look, we offer a varied range of Porcelanosa ceramic wall tiles for you to choose from to make your bathroom and en suite stand out from the crowd.

Garden[†]

The outside of your home is just as carefully considered as the inside. You'll get a fully turfed and landscaped front garden – including plants. The back garden includes a slabbed area and your privacy is protected by a garden fence.



All of the specification listed is included in our houses as standard. For the specification included in our apartments, please see the separate apartment specification list. Standard specifications are correct at time of going to print, but are subject to change without notice. Please contact the Sales Executive for further information, † = Where applicable.

Our homes

3 bedroom homes



4 bedroom homes







The Dadford

3 BEDROOM HOME, TOTAL 753 SQ. FT.



GROUND FLOOR

Lounge/Dining max.

4.38m × 4.36m 14' 5" × 14' 4"

Kitchen

3.37m × 2.23m 11' 1" × 7' 4"

*Plot specific window



FIRST FLOOR

Bedroom 1

4.15m × 2.40m 13' 7" × 7' 10"

Bedroom 2

3.61m × 2.40m 11' 10" × 7' 10"

Bedroom 3

2.77m × 1.87m 9' 1" × 6' 2"



Discover more about this home





The Flatford

3 BEDROOM HOME, TOTAL 866 SQ. FT.



GROUND FLOOR

Lounge/Dining

4.72m × 3.70m 15' 6" × 12' 2"

Kitchen max.

3.43m × 3.08m 11' 3" × 10' 1"



FIRST FLOOR

Bedroom 1 min.

2.96m × 2.83m 9' 9" × 9' 4"

Bedroom 2

3.30m × 2.63m 10' 10" × 8' 8"

Bedroom 3 max.

3.70m × 2.00m 12' 2" × 6' 7"



Discover more about this home





The Gosford

3 BEDROOM HOME, TOTAL 866 SQ. FT.



GROUND FLOOR

Lounge max.

4.26m × 3.69m 14' 0" × 12' 1"

Kitchen/Dining

4.72m × 2.87m 15' 6" × 9' 5"



FIRST FLOOR

Bedroom 1 min.

2.96m × 2.83m 9' 9" × 9' 4"

Bedroom 2

3.30m × 2.63m 10' 10" × 8' 8"

Bedroom 3 max.

3.55m × 2.00m 11' 8" × 6' 7"



Discover more about this home



> View our current availability



The Milldale

3 BEDROOM HOME, TOTAL 869 SQ. FT.



GROUND FLOOR

Lounge

4.62m × 3.22m 15' 2" × 10' 7"

Kitchen/Dining

4.62m × 2.96m 15' 2" × 9' 9"



FIRST FLOOR

Bedroom 1

3.22m × 2.83m 10' 7" × 9' 3"

Bedroom 2

3.03m × 2.61m 9' 11" × 8' 7"

Bedroom 3

3.03m × 1.97m 9' 11" × 6' 3"



Discover more about this home



View our current availability



The Aldenham

3 BEDROOM HOME, TOTAL 967 SQ. FT.



GROUND FLOOR



FIRST FLOOR

Bedroom 1 max. 3.17m × 4.10m 10' 5" × 13' 6" Bedroom 2 max. 3.57m × 2.99m 11' 9" × 9' 10" Bedroom 3 max 2.68m × 2.99m 8' 9" × 9' 10"







The Alton G

3 BEDROOM HOME, TOTAL 1085 SQ. FT.



GROUND FLOOR

Lounge

4.23m × 3.49m 13' 11" × 11' 6"

Kitchen/Dining max.

5.26m × 3.20m 17' 3" × 10' 6"



FIRST FLOOR

Bedroom 2

4.23m × 3.49m 13' 11" × 11' 6"

Bedroom 3

10' 9" × 7' 1" 3.28m × 2.16m



SECOND FLOOR

Bedroom 1 max ex. dormer

6.56m × 3.11m 21' 7" × 10' 3"





The Lydford

4 BEDROOM HOME, TOTAL 1099 SQ. FT.



GROUND FLOOR

Lounge

4.49m × 3.27m 14' 9" × 10' 9"

Kitchen/Dining

5.36m × 3.38m 17' 7" × 11' 1"

*Bay windows are plot specific



FIRST FLOOR

Bedroom 1

3.79m × 3.17m 12' 5" × 10' 5"

Bedroom 2

3.35m × 3.17m 11' 0" × 10' 5"

Bedroom 3 max.

3.30m × 2.10m 10' 10" × 6' 11"

Bedroom 4

2.23m × 2.10m 7' 4" × 6' 11"



Discover more about this home





The Kentdale

4 BEDROOM HOME, TOTAL 1222 SQ. FT.





GROUND FLOOR

Lounge

FIRST FLOOR

Bedroom 1 max.



Discover more about this home



View our current availability



The Downham

4 BEDROOM HOME, TOTAL 1244 SQ. FT.



GROUND FLOOR

Lounge max.

5.27m × 3.18m 17' 4" × 10' 5"

Kitchen/Dining

7.94m × 2.98m 26' 1" × 9' 10"



FIRST FLOOR

Bedroom 1

4.30m × 3.03m 14' 1" × 10' 0"

Bedroom 2 max.

3.51m × 3.28m 11' 6" × 10' 9"

Bedroom 3

3.55m × 3.03m 11' 8" × 10' 0"

Bedroom 4

2.62m × 2.53m 8' 7" × 8' 4"



Discover more about this home



View our current availability



The Evesham

4 BEDROOM HOME, TOTAL 1259 SQ. FT.



GROUND FLOOR

Kitchen 2.47m × 2.88m	8' 1" × 9' 5"
Dining Area 2.92m × 2.88m	9' 7" × 9' 5"
Lounge 3.84m × 4.53m	12' 7" × 14' 11"



FIRST FLOOR

Bedroom 1 3.84m × 4.53m	12' 7" × 14' 10"
Bedroom 2 3.25m × 3.32m	10' 8" × 10' 11"
Bedroom 3 3.16m × 2.88m	10' 5" × 9' 6"
Bedroom 4 max. 2.77m × 3.23m	9' 1" × 10' 7"





The Teasdale

4 BEDROOM HOME, TOTAL 1290 SQ. FT.



GROUND FLOOR

Lounge

4.77m × 3.61m 15' 8" × 11' 10"

Study

2.94m × 2.70m 9' 8" × 8' 10"

Kitchen/Dining max.

5.81m × 3.07m 19' 1" × 10' 1"



FIRST FLOOR

Bedroom 1

3.67m × 3.57m 12' 1" × 11' 9"

Bedroom 2 max.

4.06m × 2.73m 13' 4" × 8' 11"

Bedroom 3

2.83m × 2.71m 9' 4" × 8' 11"

Bedroom 4

2.63m × 1.90m 8' 8" × 6' 3"



View our current availability



The Haddenham

4 BEDROOM HOME, TOTAL 1460 SQ. FT.



GROUND FLOOR

Lounge max.

5.93m × 3.44m 19' 6" × 11' 3"

Kitchen/Dining

6.34m × 3.90m 20 '9" × 12' 10"



FIRST FLOOR

Bedroom 1 max. 4.04m × 4.65m 13' 3" × 15' 3" Bedroom 2 max.

4.04m × 3.83m 13' 3" × 12' 7"

Bedroom 3

3.28m × 3.23m 10' 9" × 10' 7"

Bedroom 4

2.79m × 3.23m 9' 2" × 10' 7"





Ways to buy

Everyone knows buying a new home is an exciting time. But it can be a stressful one too, which is why our sales executives and customer relations managers are there to help every step of the way, from your initial enquiry right through to opening the front door of your new home for the first time.




First time buyer?

Here's how we can help

Existing home owner?

Here's how we can help



Special Offers are subject to Terms and Conditions, and they cannot be combined with other offers/schemes. Please speak to your sales executive for further details.

Take your next step



Find your dream home on our website.



Book an appointment to view our show homes.



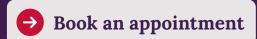
Take a virtual tour of our homes from the comfort of your sofa.



Have your questions answered by calling our sales executives on **0161 768 8821.**



Find out how we can get you moving with our buying schemes.











EAST HOLLINSFIELD Hollin Lane, Middleton, Greater Manchester, M24 6DH

CONTACT US ON 0161 768 8821



Taylor Wimpey in their efforts to improve designs reserve the right to alter site plans, floor plans, elevations and specifications without notice. All lifestyle and location imagery used within this brochure is indicative only. Taylor Wimpey houses are sold freehold and apartments are sold leasehold. Please see the development page on our website for further details. For terms and conditions on our schemes and incentives including Help to Buy, Part Exchange and easymover, go to www.taylorwimpey.co.uk/terms. Information is correct at the time of going to print. Please speak to your sales executive for further details.