# Thorn Fields

BIDWELL, HOUGHTON REGIS

A stunning development of two, three and four-bedroom houses, plus two-bedroom apartments, on the outskirts of the vibrant Bedfordshire town of Houghton Regis.



## **Contents**

Welcome to Thorn Fields





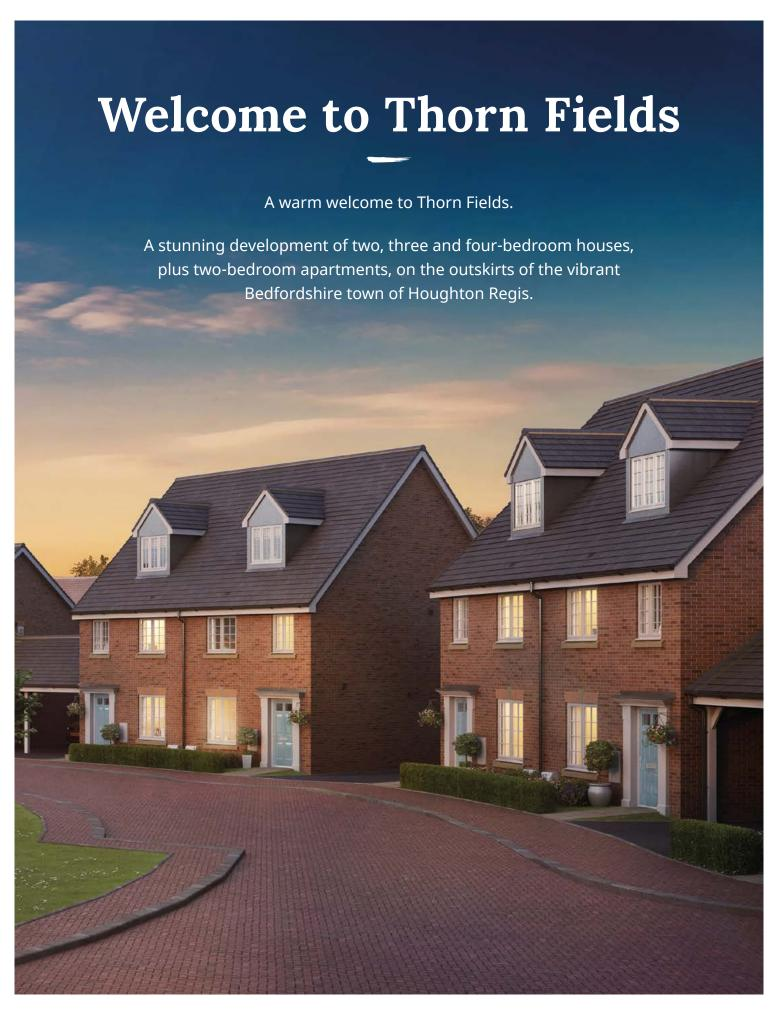


→ Ways to buy

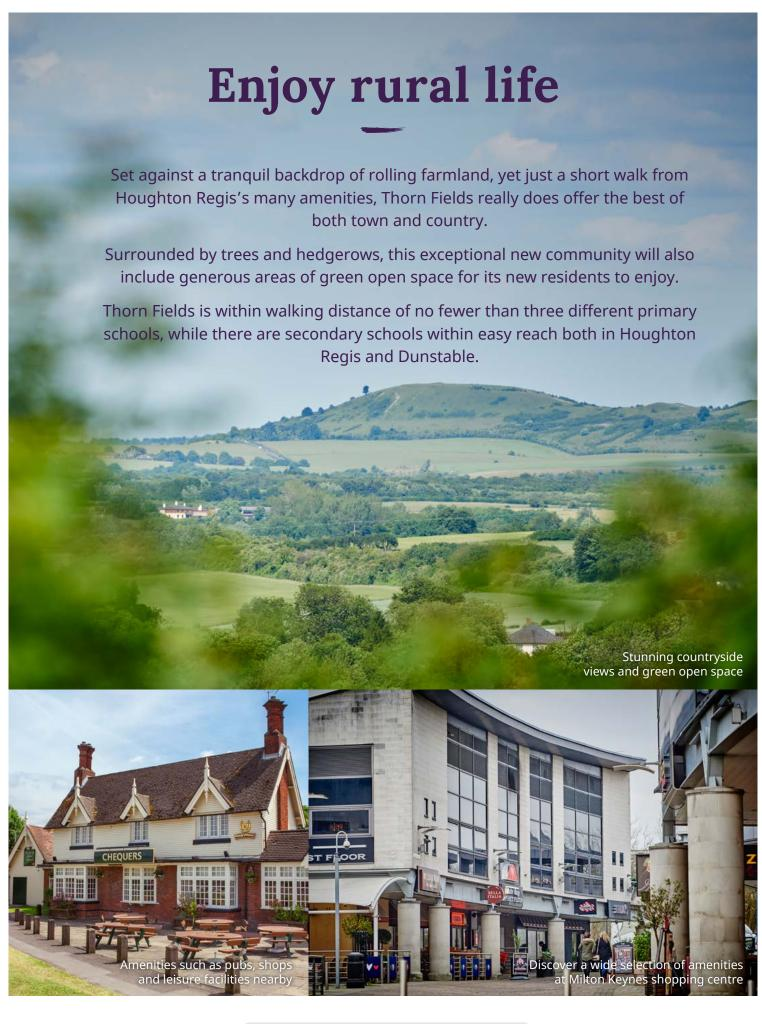














## Our homes


2 bedroom apartments



2 bedroom homes



3 bedroom homes



4 bedroom homes



**♦** View the site plan



## **Thornberry Apartments B**

**2 BEDROOM HOME** 







#### **PLOTS 341 & 344**

Kitchen/Dining/Lounge max.

3.1m × 6.54m 10' 2" × 21' 5"

**Bedroom 1** 

3.3m × 4.25m 10' 10" × 13' 11"

Bedroom 2

2.47m × 3.3m 8' 1" × 10' 10"

Ground floor		First	First floor		Second floor	
	343	345	346		347	348
341		344				

### PLOTS 342, 345 & 347

Kitchen/Dining/Lounge max.

3.1m × 6.54m 10' 2" × 21' 5"

Bedroom 1

3.3m × 4.25m 10' 10" × 13' 11"

**Bedroom 2** 

2.47m × 3.3m 8' 1" × 10' 10"

Grour	Ground floor		First floor		Second floor	
342	343	345	346	347	348	
341		344				

### PLOTS 343, 346 & 348

Kitchen/Dining/Lounge max.

3.1m × 6.54m 10' 2" × 21' 5"

Bedroom 1

3.3m × 4.25m 10' 10" × 13' 11"

**Bedroom 2** 

2.47m × 3.3m 8' 1" × 10' 10"









## **Thornberry Apartments C**

**2 BEDROOM HOME** 







#### **PLOTS 361 & 364**

Kitchen/Dining/Lounge max.

3.1m × 6.54m 10' 2" × 21' 5"

**Bedroom 1** 

3.3m × 4.25m 10' 10" × 13' 11"

**Bedroom 2** 

2.47m × 3.3m 8' 1" × 10' 10"



### PLOTS 362,365 & 367

Kitchen/Dining/Lounge max.

3.1m × 6.54m 10' 2" × 21' 5"

Bedroom 1

3.3m × 4.25m 10' 10" × 13' 11"

**Bedroom 2** 

2.47m × 3.3m 8' 1" × 10' 10"



### PLOTS 363, 366 & 368

Kitchen/Dining/Lounge max.

3.1m × 6.54m 10' 2" × 21' 5"

**Bedroom 1** 

3.3m × 4.25m 10' 10" × 13' 11"

**Bedroom 2** 

2.47m × 3.3m 8' 1" × 10' 10"









## **Thornberry Apartments D**

**2 BEDROOM HOME** 







### PLOTS 430, 433 & 436

Kitchen/Dining/Lounge max.

3.1m × 6.54m 10' 2" × 21' 5"

**Bedroom 1** 

3.3m × 4.25m 10' 10" × 13' 11"

**Bedroom 2** 

2.47m × 3.3m 8' 1" × 10' 10"

۷,4/۱۱۱	^ 3,3111	l	0 1	^ 10	10	
Groun	d floor	First	floor	Secon	d floor	
431	432	434	435	437	438	
430		433		436		

### PLOTS 431, 434 & 437

Kitchen/Dining/Lounge max.

3.1m × 6.54m 10' 2" × 21' 5"

**Bedroom 1** 

3.3m × 4.25m 10' 10" × 13' 11"

**Bedroom 2** 

2.47m × 3.3m 8' 1" × 10' 10"



### PLOTS 432,435 & 438

Kitchen/Dining/Lounge max.

3.1m × 6.54m 10' 2" × 21' 5"

**Bedroom 1** 

3.3m × 4.25m 10' 10" × 13' 11"

Bedroom 2

2.47m × 3.3m 8' 1" × 10' 10"









## **Thornberry Apartments E**

2 BEDROOM HOME







### PLOTS 484, 487 & 490

Kitchen/Dining/Lounge max.

3.1m × 6.54m 10' 2" × 21' 5"

**Bedroom 1** 

3.3m × 4.25m 10' 10" × 13' 11"

**Bedroom 2** 

2.47m × 3.3m 8' 1" × 10' 10"

 Ground floor
 First floor
 Second floor

 484
 485
 487
 488
 490
 491

 486
 489
 492

### PLOTS 485, 488 & 491

Kitchen/Dining/Lounge max.

3.1m × 6.54m 10' 2" × 21' 5"

**Bedroom 1** 

3.3m × 4.25m 10' 10" × 13' 11"

**Bedroom 2** 

2.47m × 3.3m 8' 1" × 10' 10"

 Ground floor
 First floor
 Second floor

 484
 485
 487
 488
 490
 491

 486
 489
 492

### PLOTS 486, 489 & 492

Kitchen/Dining/Lounge max.

3.1m × 6.54m 10' 2" × 21' 5"

**Bedroom 1** 

3.3m × 4.25m 10' 10" × 13' 11"

**Bedroom 2** 

2.47m × 3.3m 8' 1" × 10' 10"









## The Canford

2 BEDROOM HOME, TOTAL NET 676 SQ. FT.



### **GROUND FLOOR**

Lounge/Dining max.

3.98m × 4.73m 13' 1" × 15' 6"

Kitchen

1.85m × 3.02m 6' 1" × 9' 11"



### FIRST FLOOR

**Bedroom 1** 

3.08m × 2.97m 10' 1" × 9' 9"

Bedroom 2 max.

3.98m × 2.56m 13' 1" × 8' 5"



### Discover more about this home



### View our current availability



## The Dovedale

2 BEDROOM HOME, TOTAL NET 641 SQ. FT.



**GROUND FLOOR** 



#### FIRST FLOOR

Lounge/Kitchen/Dining

3.80m × 5.35m 12' 6" × 17' 7"

Bedroom 1 min.

3.05m × 3.24m 10' 0" × 10' 8"

Bedroom 2 min.

1.93m × 3.24m 6' 4" × 10' 8"





### View our current availability



## The Yewdale

3 BEDROOM HOME, TOTAL NET 917 SQ. FT.



### **GROUND FLOOR**

Lounge

3.02m × 5.10m 9' 11" × 16' 9"

Kitchen/Dining

2.95m × 5.10m 9' 8" × 16' 9"



### FIRST FLOOR

**Bedroom 1** 

3.08m × 3.78m 10' 1" × 12' 5"

**Bedroom 2** 

2.95m × 2.86m 9' 8" × 9' 5"

**Bedroom 3** 

2.95m × 2.15m 9' 8" × 7' 1"



### Discover more about this home





## The Chelbury

3 BEDROOM HOME, TOTAL NET 1,288 SQ. FT.



### **GROUND FLOOR**

Lounge/Dining

4.78m × 3.17m 15' 8" × 10' 5"

Kitchen

2.57m × 3.53m 8' 5" × 11' 7"



#### FIRST FLOOR

Family room/Bedroom 4

4.78m × 3.17m 15' 8" × 10' 5"

**Bedroom 3** 

2.65m × 2.83m 8' 9" × 9' 4"



#### **SECOND FLOOR**

**Bedroom 1** 

3.93m × 3.17m 12' 11" × 10' 5"

Bedroom 2

3.71m × 2.89m 12' 2" × 9' 6"



### > View development





## The Gosford

3 BEDROOM HOME, TOTAL NET 852 SQ. FT.



#### **GROUND FLOOR**

Lounge max.

3.69m × 4.26m 12' 1" × 14' 0"

Kitchen/Dining

4.72m × 2.87m 15' 6" × 9' 5"



#### FIRST FLOOR

Bedroom 1 min.

2.96m × 2.83m 9' 9" × 9' 4"

**Bedroom 2** 

2.63m × 3.30m 8' 8" × 10' 10"

Bedroom 3 min.

2.00m × 3.55m 6' 7" × 11' 8"



### Discover more about this home



### View our current availability



## The Braxton

3 BEDROOM HOME, TOTAL NET 1,070 SQ. FT.



#### **GROUND FLOOR**

Lounge max.

3.19m × 4.19m 10' 6" × 13' 9"

Kitchen/Dining max.

4.25m × 3.43m 14' 0" × 11' 3"



#### FIRST FLOOR

Bedroom 2 max.

4.25m × 2.82m 14' 0" × 9' 3"

Bedroom 3

2.15m × 3.59m 7' 1" × 11' 10"



### SECOND FLOOR

Bedroom 1 max.

3.16m × 5.56m 10' 4" × 18' 3"



### Discover more about this home



### View our current availability



## The Easedale

3 BEDROOM HOME, TOTAL NET 917 SQ. FT.



#### **GROUND FLOOR**

Lounge

3.02m × 5.10m 9' 11" × 16' 9"

Kitchen/Dining

2.95m × 5.10m 9' 8" × 16' 9"

#### FIRST FLOOR

**Bedroom 1** 

3.08m × 3.78m 10' 1" × 12' 5"

**Bedroom 2** 

2.95m × 2.86m 9' 8" × 9' 5"

**Bedroom 3** 

2.95m × 2.15m 9' 8" × 7' 1"







## The Lydford

4 BEDROOM HOME, TOTAL NET 1,083 SQ. FT.



#### **GROUND FLOOR**

### Lounge

3.27m × 4.49m 10' 9" × 14' 9"

Kitchen/Dining

5.36m × 3.38m 17' 7" × 11' 1"



### FIRST FLOOR

### **Bedroom 1**

3.17m × 3.79m 10' 5" × 12' 5"

**Bedroom 2** 

3.17m × 3.35m 10' 5" × 11' 0"

Bedroom 3 max.

2.10m × 3.30m 6' 11" × 10' 10"

**Bedroom 4** 

2.23m × 2.10m 7' 4" × 6' 11"



### Discover more about this home



### View our current availability



## The Manford

4 BEDROOM HOME, TOTAL NET 1,368 SQ. FT.



#### **GROUND FLOOR**

<b>Lounge</b> 3.88m × 4.74m	12' 9" × 15' 7"
<b>Kitchen/Dining</b> 8.11m × 2.88m	26' 7" × 9' 6"
<b>Study</b> 2.10m × 2.65m	6' 11" × 8' 8"



#### FIRST FLOOR

<b>Bedroom 1</b> max. 3.88m × 3.03m	12' 9" × 9' 11"
<b>Bedroom 2</b> max. 3.09m × 3.33m	10' 2" × 10' 11"
<b>Bedroom 3</b> max. 3.03m × 3.66m	10' 0" × 12' 0"
<b>Bedroom 4</b> max. 2.75m × 3.28m	9' 0" × 10' 9"





### View our current availability



## The Dunham

4 BEDROOM HOME, TOTAL NET 1,367 SQ. FT.



#### **GROUND FLOOR**

Lounge max.

4.06m × 4.22m 13' 4" × 13' 10"

Kitchen/Dining

6.51m × 3.85m 21' 4" × 12' 8"



#### FIRST FLOOR

**Bedroom 1** 

3.37m × 4.24m 11' 1" × 13' 11"

**Bedroom 2** 

4.11m × 2.83m 13' 6" × 9' 4"

**Bedroom 3** 

3.44m × 3.28m 11' 3" × 10' 9"

**Bedroom 4** 

2.65m × 2.83m 8' 9" × 9' 4"





### View our current availability



## The Elliston

4 BEDROOM HOME, TOTAL NET 1,227 SQ. FT.



### **GROUND FLOOR**

Lounge max.

3.81m × 4.26m 12' 6" × 14' 0"

Kitchen/Dining

4.89m × 2.90m 16' 1" × 9' 6"



#### FIRST FLOOR

**Bedroom 2** 

2.73m × 2.46m 9' 0" × 8' 1"

Bedroom 3 max.

2.34m × 3.31m 7' 8" × 10' 10"

Bedroom 4 max.

2.45m × 3.31m 8' 1" × 10' 10"



### SECOND FLOOR

**Bedroom 1** 

3.89m × 5.43m 12' 9" × 17' 10"



### Discover more about this home



## Ways to buy

Everyone knows buying a new home is an exciting time. But it can be a stressful one too, which is why our Sales Executives and Customer Relations managers are there to help every step of the way, from your initial enquiry right through to opening the front door of your new home for the first time.




# First time buyer?

Here's how we can help

# Existing home owner?

Here's how we can help



Special Offers are subject to Terms and Conditions, and they cannot be combined with other offers/schemes. Please speak to your sales executive for further details.

## Take your next step



Find your dream home on our website.



Book an appointment to view our show homes.



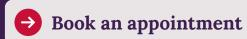
Take a virtual tour of our homes from the comfort of your sofa.

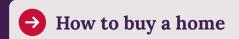


Have your questions answered by calling our sales executives on **01582 343 409.** 



Find out how we can get you moving with our buying schemes.











THORN FIELDS Thorn Road, Bidwell, Houghton Regis, LU5 6JQ

CONTACT US ON 01582 343 409

