

CHESTER, CHESHIRE

This beautiful collection of 2 bedroom apartments and 3, 4 & 5 bedroom homes sit beside the picturesque villages of Dodleston and Huntington, and within the city of Chester



Contents

Welcome to Kings Moat Garden Village



Personalise your home



Included as standard



Our homes



Ways to buy

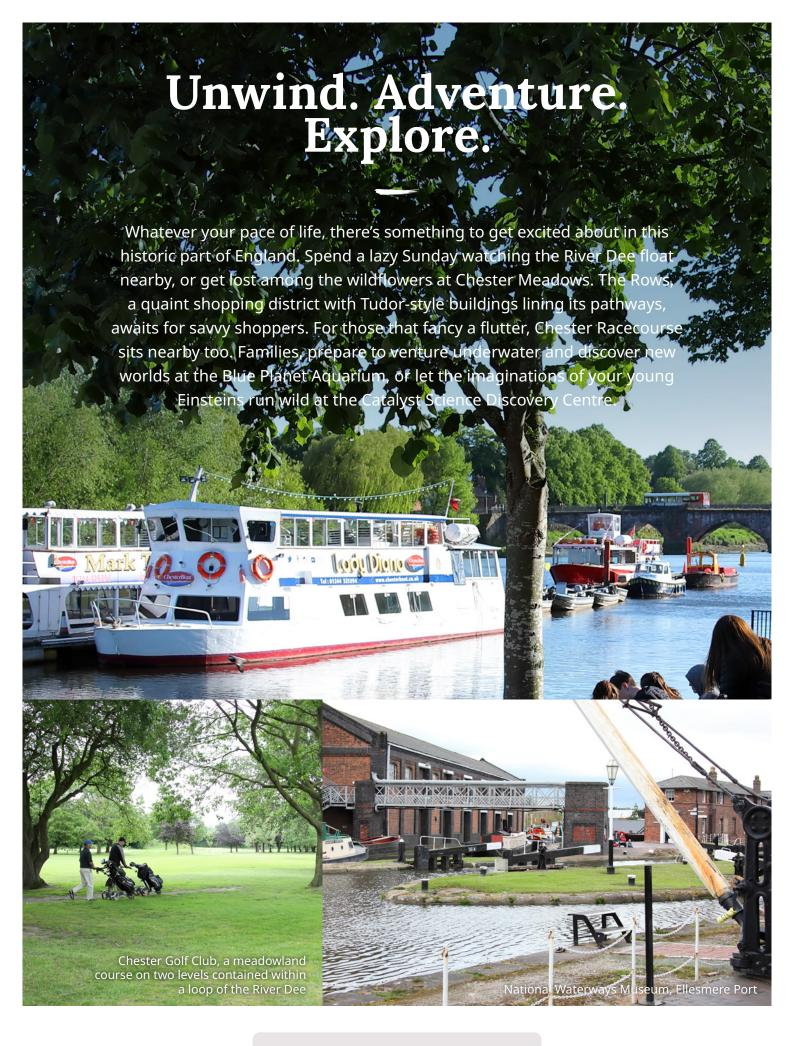


Take your next step





View the site plan



Watch development video



Personalise your home

A new Taylor Wimpey home is a blank canvas, ready for you to put your stamp on even before you move in.

You can choose from a range of high quality options for your kitchen, bedroom and bathroom to suit your taste – and all from the comfort of your sofa. We offer dark and light kitchen units and patterned or plain tiles for your bathroom, so whatever your preferred style we've got you covered.

Using our innovative Options Online tool, you can visualise your new home room-by-room and customise each as you go. You can also choose your options with the help of your Sales Executive if you'd prefer.

Our customers have created some fantastic spaces in their homes and you can get inspiration from their choices by following us on Instagram. You can also check out a host of interior design tips on our website.







Options availability is subject to build stage of plots and options won't be available if plots have reached a certain build stage. Please contact the Sales Executive for further information.

Included as standard

From the external features to the finishing touches, every detail of our homes is designed with our customers in mind.

While you'll have the choice to upgrade some of our standard offerings, all of our houses are fitted with a range of high quality features at no extra cost to you.

You'll find a complete list of all items that come as standard in your house below.



Kitchens

All of our kitchens are fitted with beautiful units and worktops and you can choose your preferred style and colour to create your perfect cooking and entertaining space.

A range of accessories including stylish splashbacks, a stainless steel sink and Zeno Taps, and lighting give your kitchen a clean, contemporary finish. You'll get a modern, energy efficient Zanussi oven with built-in gas hob and integrated hood and extractor fan too.

Utility rooms[†]

Units will be fitted to match your chosen kitchen style, complete with a stainless steel sink and Zeno Taps. If your home has a toilet in the utility room, we'll fit a contemporary white basin and toilet for a sleek finish.



Bathrooms, en suites and shower rooms

Modern white sanitaryware, including toilet, basin and bath with chrome Ideal Standard taps give your main bathroom a clean look. The same sanitaryware is fitted in en suites and shower rooms which also benefit from an Aqualisa shower and glass enclosure. For a distinct look, we offer a varied range of Porcelanosa ceramic wall tiles for you to choose from to make your bathroom and en suite stand out from the crowd.

Garden[†]

The outside of your home is just as carefully considered as the inside. You'll get a fully turfed and landscaped front garden – including plants. The back garden includes a slabbed area and your privacy is protected by a garden fence.



All of the specification listed is included in our houses as standard. For the specification included in our apartments, please see the separate apartment specification list. Standard specifications are correct at time of going to print, but are subject to change without notice. Please contact the Sales Executive for further information, † = Where applicable.

Specification of our houses

						_	C	=	<	D	_		Willow apartment
Kitchens	Gosford	Easedale	Braxton	Elliston	Eastbury	Lydford	Coltham	Trusdale	Manford	Dunham	Marford	Felton	artment
A range of wall and base units from Symphony Kitchens (please refer to our working drawings for layout details)	✓	√	√	✓	√	✓	✓	√	✓	✓	✓	✓	√
Laminated worktops from our standard selection	✓	✓	✓	✓	✓	✓	✓	✓	✓	✓	✓	✓	✓
Stainless steel gas hob with stainless steel splashback	✓	✓	✓	✓	✓	✓	✓	✓	✓	✓	✓	✓	✓
Stainless steel oven	✓	✓	✓	✓	✓	✓	✓	✓	✓	✓	✓	✓	✓
Cooker Hood	✓	✓	✓	✓	✓	✓	✓	✓	✓	✓	✓	✓	✓
Integrated washing machine				✓	✓	✓	✓	✓	✓	✓	✓	✓	
Integrated dishwasher				✓	✓	✓	✓	✓	✓	✓	✓	✓	
Integrated fridge/freezer				✓	✓	✓	✓	✓	✓	✓	✓	✓	
Under pelmet lighting to wall units	✓	✓	✓	✓	✓	✓	✓	✓	✓	✓	✓	✓	✓
Cloakrooms, Bathrooms and En Suite Shower Rooms													
Roca free standing bathroom suite	✓	✓	✓	✓	✓	✓	✓	✓	✓	✓	✓	✓	✓
Ideal Standard chrome taps (where applicable)	✓	✓	✓	✓	✓	✓	✓	✓	✓	✓	✓	✓	✓
Ceramic wall tiling (half height to bathroom & en suite, full height to shower areas, splashback to cloakrooms. Where applicable, please refer to drawings)	✓	✓	✓	✓	✓	✓	✓	✓	✓	✓	✓	✓	✓
Aqualisa shower to cubicles in en suite shower room (please refer to Sales Executive for details)	✓	✓	√	√	✓	✓	✓	✓	✓	✓	✓	✓	✓
Mechanical extraction in bathrooms, en suite shower rooms, utility rooms, kitchens and cloakrooms (where no windows)	√	✓	√	√	✓	√	√	✓	√	√	√	√	✓
Central Heating/Hot Water System													
Fully programmable central heating providing hot water	✓	✓	✓	✓	✓	✓	✓	✓	✓	✓	✓	✓	✓
White thermostatic radiators	✓	✓	✓	✓	✓	✓	✓	✓	✓	✓	✓	✓	✓
Mains pressure hot water system	✓	✓	✓	✓	✓	✓	✓	✓	✓	✓	✓	✓	✓
Cavity wall insulation in line with Building Regulations	✓	✓	✓	✓	✓	✓	✓	✓	✓	✓	✓	✓	✓
Loft insulation in line with Building Regulations	✓	✓	✓	✓	✓	✓	✓	✓	✓	✓	✓	✓	✓
Windows and French Doors		•											
PVCu double glazed lockable windows (style as indicated on finishes schedule)	✓	✓	✓	✓	✓	✓	✓	✓	✓	✓	✓	✓	✓
PVCu French casement doors (where applicable)	✓	✓	✓	✓	✓	✓	✓	✓	✓	✓	✓	✓	✓
External Doors													
GRP front door with chrome effect thumbturn lock furniture, letter plate and chain (style as indicated on finishes schedule)	✓	✓	✓	✓	✓	✓	✓	√	✓	√	✓	✓	✓
Steel pre-finished garage door (colour as indicated on finishes schedule)						✓	✓	✓	✓	✓	✓	✓	
House/door number plate to front	✓	✓	✓	✓	✓	✓	✓	✓	✓	✓	✓	✓	✓

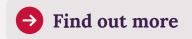
^{✓ =} Standard features * = Options, upgrades and colour choices are available subject to stage of construction † = Where applicable

All of the specification listed is included in our houses as standard. For the specification included in our apartments, please see the separate apartment specification list. Recent changes in building regulations may affect the energy performance calculation on some new build homes. This means that the addition of a shower over a bath as an upgrade may no longer be available on selected homes. Please speak to our Sales Executive to find out more. Standard specifications are correct at time of going to print, but are subject to change without notice.

Please contact the Sales Executive for further information.

Specification of our houses

					m				7				Willow apartment
Internal Finishes	Gosford	Easedale	Braxton	Elliston	Eastbury	Lydford	Coltham	Trusdale	Manford	Dunham	Marford	Felton	artment
Flat ceilings to all rooms finished in emulsion (please refer to Sales Executive for details)	✓	✓	✓	√	✓	✓	✓	✓	✓	✓	✓	✓	✓
All walls finished in emulsion (please refer to Sales Executive for details)	✓	✓	✓	✓	✓	✓	~	~	~	✓	✓	✓	✓
Newark 5 panel white finished vertical slatted internal doors with chrome ironmongery	✓	✓	✓	✓	✓	✓	✓	~	✓	✓	✓	✓	✓
White gloss to all joinery e.g. skirting boards and door architraves	✓	✓	✓	✓	✓	✓	✓	✓	✓	✓	✓	✓	✓
Fitted sliding mirrored wardrobes to master bedroom						✓	✓	✓	✓	✓	✓	✓	
Heating													
Gas-fired thermostatically-controlled central heating	✓	✓	✓	✓	✓	✓	✓	✓	✓	✓	✓	✓	✓
White pre-finished steel radiators with radiator valves	✓	✓	✓	✓	✓	✓	✓	✓	✓	✓	✓	✓	✓
External													
Turf to front gardens	✓	✓	✓	✓	✓	✓	✓	✓	✓	✓	✓	✓	✓
1.8m screen fencing to rear gardens (please refer to our working drawings for layout details)	✓	✓	✓	✓	✓	~	~	~	✓	✓	✓	✓	✓
Side gate	✓	✓	✓	✓	✓	✓	✓	✓	✓	✓	✓	✓	✓
Door number plate	✓	✓	✓	✓	✓	✓	✓	✓	✓	✓	✓	✓	✓
Porch light to front	✓	✓	✓	✓	✓	✓	✓	✓	✓	✓	✓	✓	
Outside tap to rear/side of property	✓	✓	✓	✓	✓	✓	✓	✓	✓	✓	✓	✓	
Electrical													
White slimline electrical sockets and switches throughout	✓	✓	✓	✓	✓	✓	✓	✓	✓	✓	✓	✓	✓
White pendant ceiling lights with low energy bulbs	✓	✓	✓	✓	✓	✓	✓	✓	✓	✓	✓	✓	✓
TV and telephone points to living room, master bedroom, study and family room (where applicable)	✓	✓	✓	✓	✓	✓	✓	✓	✓	✓	✓	✓	✓
Power and lighting to garages						✓	✓	✓	✓	✓	✓	✓	
Security and Safety													
Mains powered smoke detector to each floor (with battery back-up)	✓	✓	✓	✓	✓	✓	✓	✓	✓	✓	✓	✓	✓
Battery operated carbon monoxide monitor	✓	✓	✓	✓	✓	✓	✓	✓	✓	✓	✓	✓	✓
Warranty													
NHBC 10 year Build Mark Policy	✓	✓	✓	✓	✓	✓	✓	✓	✓	✓	✓	✓	✓
Taylor Wimpey warranty for 2 years from date of legal completion	✓	✓	✓	✓	✓	✓	✓	✓	✓	✓	✓	✓	✓



^{✓ =} Standard features * = Options, upgrades and colour choices are available subject to stage of construction † = Where applicable

All of the specification listed is included in our houses as standard. For the specification included in our apartments, please see the separate apartment specification list. Recent changes in building regulations may affect the energy performance calculation on some new build homes. This means that the addition of a shower over a bath as an upgrade may no longer be available on selected homes. Please speak to our Sales Executive to find out more. Standard specifications are correct at time of going to print, but are subject to change without notice.

Please contact the Sales Executive for further information.

Our homes

5 bedroom homes



4 bedroom homes



3 bedroom homes



View the site plan



The Felton

5 BEDROOM HOME, TOTAL NET 1,581 SQ FT







GROUND FLOOR

Lounge

3.14m × 4.62m 10' 4" × 15' 2"

Kitchen/Dining min.

7.89m × 2.50m 25' 11" × 8' 2"

Study

2.52m × 2.19m 8' 3" × 7' 2"

FIRST FLOOR

Bedroom 1

3.14m × 5.02m 10' 4" × 16' 6"

Bedroom 4

2.51m × 3.24m 8' 3" × 10' 8"

Bedroom 5

2.30m × 3.19m 7' 7" × 10' 6"

SECOND FLOOR

Bedroom 2

3.15m × 3.25m 10' 4" × 10' 8"

Bedroom 3

3.40m × 2.16m 11' 2" × 7' 11"

View our current availability



The Marford

4 BEDROOM HOME, TOTAL NET 1,546 SQ FT



GROUND FLOOR

Lounge 4.76m × 3.91m	15' 8" × 12' 10"
Family room 3.26m × 3.91m	10' 8" × 12' 10"
Kitchen 3.32m × 4.79m	10' 11" × 15' 9"
Dining/Study 2.66m × 3.04m	8' 9" × 10' 0"



FIRST FLOOR

Bedroom 1 max. 3.64m × 4.91m	12' 0" × 16' 2"
Bedroom 2 max. 3.32m × 4.00m	10' 11" × 13' 2"
Bedroom 3 max. 3.23m × 4.03m	10' 7" × 13' 3"
Bedroom 4 2.55m × 3.81m	8' 4" × 12' 6"

Discover more about this home

View our current availability



The Manford

4 BEDROOM HOME, TOTAL NET 1,368 SQ FT



GROUND FLOOR

Lounge

3.88m × 4.74m 12' 9" × 15' 7"

Kitchen/Dining

8.11m × 2.88m 26' 7" × 10' 9"

Study

2.10m × 2.65m 6' 11" × 8' 8"



FIRST FLOOR

Bedroom 1 max.

3.88m × 3.03m 12' 9" × 9' 11"

Bedroom 2 max.

3.09m × 3.33m 10' 2" × 10' 11"

Bedroom 3 max.

3.03m × 3.66m 10' 0" × 12' 0"

Bedroom 4 max.

2.75m × 3.28m 9' 0" × 10' 9"

Discover more about this home

View our current availability



The Dunham

4 BEDROOM HOME, TOTAL NET 1,367 SQ FT



GROUND FLOOR

Lounge max.

4.06m × 4.22m 13' 4" × 13' 10"

Kitchen/Dining max.

6.51m × 3.85m 21' 4" × 12' 8"



FIRST FLOOR

Bedroom 1

3.37m × 4.24m 11' 1" × 13' 11" **Bedroom 2** 4.11m × 2.83m 13' 6" × 9' 4"

Bedroom 3 3.44m × 3.28m 11' 3" × 10' 9"

Bedroom 4

2.65m × 2.83m 8' 9" × 9' 4"

View our current availability



The Coltham

4 BEDROOM HOME, TOTAL NET 1,241 SQ FT



GROUND FLOOR

Lounge max.

3.84m × 4.53m 12' 7" × 14' 11"

Kitchen/Dining

5.39m × 2.86m 17' 8" × 9' 5"



FIRST FLOOR

Bedroom 1 max.

3.84m × 3.10m 12' 7" × 10' 2" **Bedroom 2**

3.66m × 3.15m

12' 0" × 10' 4"

Bedroom 3

10' 11" × 9' 2" 3.33m × 2.79m

Bedroom 4

2.58m × 2.88m 8' 6" × 9' 6"

Discover more about this home

View our current availability



The Trusdale

4 BEDROOM HOME, TOTAL NET 1,226 SQ FT



GROUND FLOOR

Lounge

3.46m × 6.09m 11' 4" × 20' 0"

Kitchen/Dining

3.58m × 6.09m 11' 9" × 20' 0"



FIRST FLOOR

Bedroom 1

3.52m × 3.03m 11' 7" × 9' 11"

Bedroom 2

3.64m × 2.95m 11' 11" × 9' 8"

Bedroom 3

2.51m × 3.05m 8' 3" × 10' 0"

Bedroom 4

3.54m × 2.25m 11' 7" × 7' 5"

Discover more about this home

View our current availability



The Lydford

4 BEDROOM HOME, TOTAL NET 1,083 SQ FT



GROUND FLOOR

Lounge

3.27m × 4.49m 10' 9" × 14' 9"

Kitchen/Dining

5.36m × 3.38m 17' 7" × 11' 1"



FIRST FLOOR

Bedroom 1

3.17m × 3.79m 10' 5" × 12' 5"

Bedroom 2

3.17m × 3.35m 10' 5" × 11' 0"

Bedroom 3 max.

2.10m × 3.30m 6' 11" × 10' 10"

Bedroom 4

2.23m × 2.10m 7' 4" × 6' 11"

Discover more about this home

View our current availability



The Braxton

3 BEDROOM HOME, TOTAL NET 1,070 SQ FT



GROUND FLOOR

Lounge max.

3.19m × 4.19m 10' 6" × 13' 9"

Kitchen/Dining max.

4.25m × 3.43m 14' 0" × 11' 3"



FIRST FLOOR

Bedroom 2 max.

4.25m × 2.82m 14' 0" × 9' 3"

Bedroom 3

2.15m × 3.59m 7' 1" × 11' 10"



SECOND FLOOR

Bedroom 1 max.

3.16m × 5.56m 10' 4" × 18' 3"

Discover more about this home

View our current availability

Ways to buy

Everyone knows buying a new home is an exciting time. But it can be a stressful one too, which is why our Sales Executives and Customer Relations managers are there to help every step of the way, from your initial enquiry right through to opening the front door of your new home for the first time.




First time buyer?

Here's how we can help

Existing home owner?

Here's how we can help



Special Offers are subject to Terms and Conditions, and they cannot be combined with other offers/schemes. Please speak to your sales executive for further details.

Take your next step



Find your dream home on our website.



Book an appointment to view our show homes.



Take a virtual tour of our homes from the comfort of your sofa.



Have your questions answered by calling our sales executives on **01244 621 798.**



Find out how we can get you moving with our buying schemes.

Book an appointment

How to buy a home







KINGS MOAT GARDEN VILLAGE

Wrexham Road, Chester, Cheshire CH4 9DE

CONTACT US ON 01244 621 798



Taylor Wimpey in their efforts to improve designs reserve the right to alter site plans, floor plans, elevations and specifications without notice. All lifestyle and location imagery used within this brochure is indicative only. Taylor Wimpey houses are sold freehold and apartments are sold leasehold. Please see the development page on our website for further details. For terms and conditions on our schemes and incentives including Help to Buy, Part Exchange and easymover, go to www.taylorwimpey.co.uk/terms. Information is correct at the time of going to print. Please speak to your sales executive for further details.