

# welcome to Stonebridge Fold Longridge

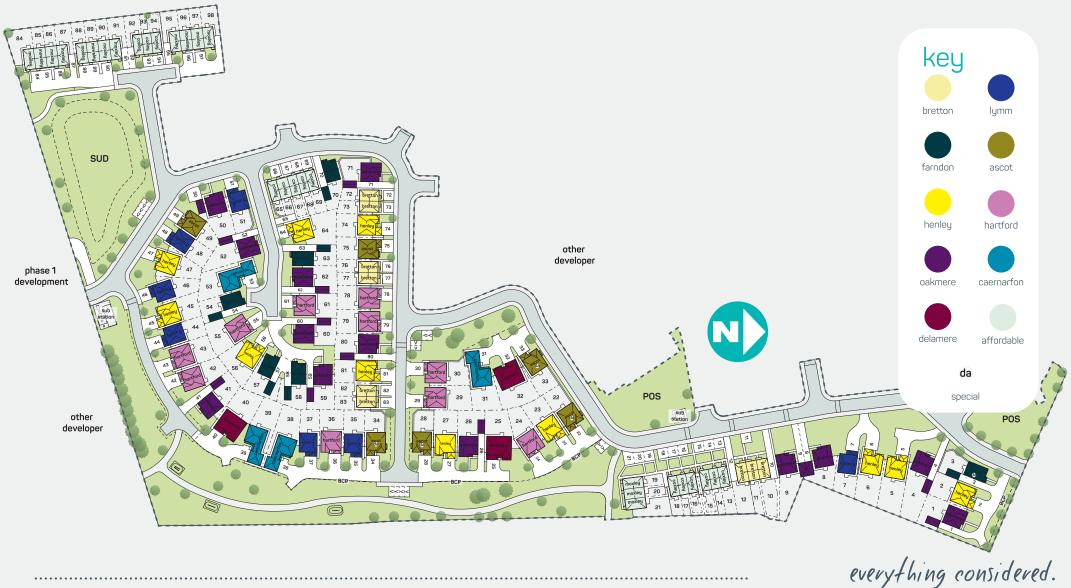


01772 286 095

# Stonebridge Fold

Phase two







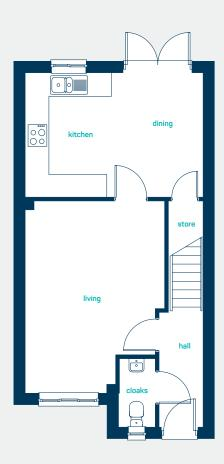
### the bretton

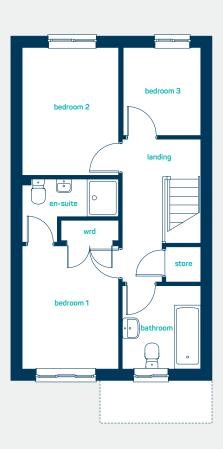
3 bed semi detached

A 3 bedroom semi-detached home. <u>Perfect</u> as a family starter home or for first-time buyers. Key features include an open plan kitchen/diner and master bedroom with en-suite.









 $\begin{array}{lll} \text{kitchen/dining} & 15'4\text{"} \times 10'9\text{"} \\ \text{living room} & 16'8\text{"} \times 12'0\text{"} \\ \text{cloaks} & 5'11\text{"} \times 3'1\text{"} \end{array}$ 

kitchen/dining living room cloaks 4.67m x 3.28m 5.08m x 3.66m 1.79m x 0.95m

#### first floor

bedroom 1 12'10" x 8'4" en-suite 8'4" x 5'6" bedroom 2 11'0" x 8'4" bedroom 3 7'7" x 6'8" bathroom 7'2" x 6'8"

 bedroom 1
 3.91m x 2.53m

 en-suite
 2.53m x 1.67m

 bedroom 2
 3.35m x 2.53m

 bedroom 3
 2.30m x 2.04m

 bathroom
 2.18m x 2.02m

# **the bretton**3 bed semi detached







### www.anwylhomes.co.uk

Anwyl Homes is a Registered Developer with the NHQB. This is a computer-generated image of the bretton, elevation treatment may vary. Room sizes are approximate, dimensions are taken from the longest room point (please consult homes advisor for measurement points). Plots may be handed and any garages may be single or double. Kitchen and bathroom layouts are indicative. These plans are correct at the time of going to press, but may be subject to change during construction. Please ensure that you check for specific plot details. 01/11/22.

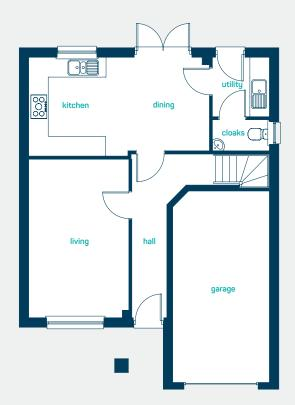


# the lymm

### 4 bed detached with garage

A *spacious* 4-bedroom detached home. The Lymm is thoughtfully designed to make the most of the space available, providing a well-planned open plan living space and a separate lounge in which to relax. Boasting 4 generously sized bedrooms, integral garage, lovely high ceilings and a roofed porch the lymm is designed for today's family.

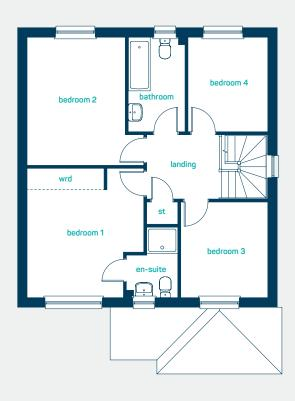






kitchen/dining utility 18'11" x 10'1" utility 6'1" x 5'11" living room cloaks 5'11" x 3'2"

kitchen/dining utility living room cloaks 5.76m x 3.07m 1.85m x 1.80m 4.96m x 3.18m 1.80m x 0.96m



#### first floor

bedroom 1 13'4" x 12'2" en-suite 7'3" x 5'5" bedroom 2 13'2"" x 12'2" bedroom 3 9'10" x 9'1" bedroom 4 9'9" x 8'4" bathroom 9'9" x 6'0"

 bedroom 1
 4.06m x 3.71m

 en-suite
 2.20m x 1.65m

 bedroom 2
 4.02m x 3.71m

 bedroom 3
 3.00m x 2.76m

 bedroom 4
 2.96m x 2.53m

 bathroom
 2.96m x 1.82m

# the lymm

4 bed detached with garage







### www.anwylhomes.co.uk

Anwyl Homes is a Registered Developer with the NHQB. This is a computer-generated image of the lymm, elevation treatment may vary. Room sizes are approximate, dimensions are taken from the longest room point (please consult homes advisor for measurement points). Plots may be handed and any garages may be single or double. Kitchen and bathroom layouts are indicative. These plans are correct at the time of going to press, but may be subject to change during construction. Please ensure that you check for specific plot details. 01/11/22 (grand version).

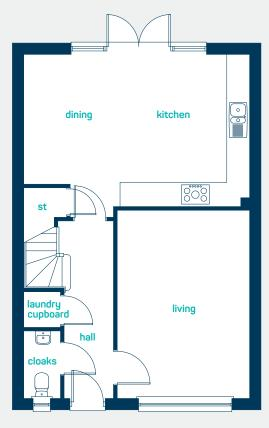


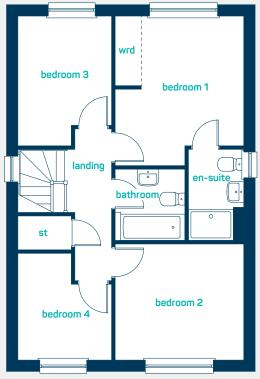
# the farndon

4 bed detached

A <u>spacious</u> 4 bedroom detached family home. Key features include a large separate living room, master bedroom with en-suite and open plan kitchen, dining room.









kitchen/dining 19'7" x 13'2" laundry cupboard 3'2" x 2 '11" cloaks 5'10" x 3'2" living room 16'4" x 11'5"

#### first floor

bedroom 1 13'0" x 11'2" en-suite 8'0" x 4'9" bedroom 2 11'2" x 10'0" bedroom 3 11'2" x 8'1" bedroom 4 9'2" x 8'0" bathroom 6'3" x 6'1"

bedroom 1 3.96m x 3.40m en-suite 2.43m x 1.45m bedroom 2 3.40m x 3.05m bedroom 3 3.41m x 2.47m bedroom 4 2.80m x 2.45m bathroom 1.90m x 1.86m

### the farndon

4 bed detached







### www.anwylhomes.co.uk

Anwyl Homes is a Registered Developer with the NHQB. This is a computer-generated image of the farndon, elevation treatment may vary. Room sizes are approximate, dimensions are taken from the longest room point (please consult homes advisor for measurement points). Plots may be handed and any garages may be single or double. Kitchen and bathroom layouts are indicative. These plans are correct at the time of going to press, but may be subject to change during construction. Please ensure that you check for specific plot details. 01/11/22.



# the ascot special

4 bed detached with garage

A 4 bedroom <u>defached</u> home. Key features include a separate living room, 4 double bedrooms and master bedroom with en-suite.







 $\begin{array}{lll} \text{kitchen/dining} & 20'9" \times 12'1" \\ \text{utility} & 6'1" \times 5'11" \\ \text{living room(inc bay)} & 16'4" \times 13'8" \\ \text{cloaks} & 5'11" \times 3'2" \end{array}$ 

kitchen/dining  $6.33 \,\mathrm{m} \times 3.67 \,\mathrm{m}$  utility  $1.85 \,\mathrm{m} \times 1.80 \,\mathrm{m}$  living room(inc bay)  $4.96 \,\mathrm{m} \times 4.17 \,\mathrm{m}$  cloaks  $1.80 \,\mathrm{m} \times 0.96 \,\mathrm{m}$ 



#### first floor

bedroom 1 15'4" x 13'4" en-suite 8'9" x 3'11" bedroom 2 12'5" x 11'9" bedroom 3 13'4" x 8'2" bedroom 4 11'1" x 8'11" 7'3" x 5'7"

 bedroom 1
 4.66m x 4.06m

 en-suite
 2.66m x 1.20m

 bedroom 2
 3.78m x 3.59m

 bedroom 3
 4.06m x 2.48m

 bedroom 4
 3.39m x 2.71m

 bathroom
 2.21m x 1.71m

### the ascot special

4 bed detached with garage







### www.anwylhomes.co.uk

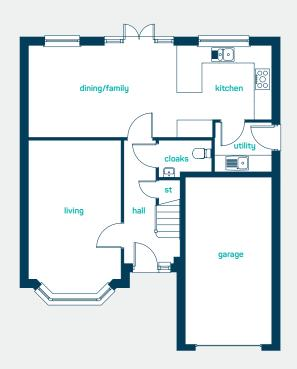
Anwyl Homes is a Registered Developer with the NHQB. This is a computer-generated image of the ascot special, elevation treatment may vary. Room sizes are approximate, dimensions are taken from the longest room point (please consult homes advisor for measurement points). Plots may be handed and any garages may be single or double. Kitchen and bathroom layouts are indicative. These plans are correct at the time of going to press, but may be subject to change during construction. Please ensure that you check for specific plot details. 01/11/22.



# the henley 4 bed detached with garage

A fraditional 4 bedroom detached home. Designed to capture the essence of traditional house building with lovely high ceilings, beautiful bay windows and a roofed porch. Step inside and the henley is thoughtfully designed for modern family life with open plan family space, separate living room and generously sized bedrooms on offer.







kitchen/dining/ family 28'6" x 10'8"

utility living room cloaks 6'1" x 5'10" 18'0" x10'9" 6'8" x 4'3"

kitchen/dining/

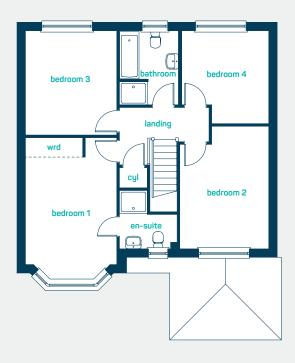
8.67m x 3.25m

family

utility
living room
cloaks

1.85m x 1.76m 5.48m x 3.27m

ng room 5.48m x 3.27m baks 2.03m x 1.31m



#### first floor

bedroom 1 16'9" x 10'8" en-suite 6'9" x 6'9" bedroom 2 14'4"" x 10'5" bedroom 3 12'2" x 10'8" bedroom 4 10'10" x 10'2" bathroom 8'6" x 6'11"

bedroom 1 5.09m x 3.25m en-suite 2.07m x 2.07m bedroom 2 4.37m x 3.16m bedroom 3 3.72m x 3.25m bedroom 4 3.31m x 3.09m bathroom 2.60m x 2.11m

# **the henley** 4 bed detached with garage







### www.anwylhomes.co.uk

Anwyl Homes is a Registered Developer with the NHQB. This is a computer-generated image of the henley, elevation treatment may vary. Room sizes are approximate, dimensions are taken from the longest room point (please consult homes advisor for measurement points). Plots may be handed and any garages may be single or double. Kitchen and bathroom layouts are indicative. These plans are correct at the time of going to press, but may be subject to change during construction. Please ensure that you check for specific plot details. 01/11/22 (grand version).

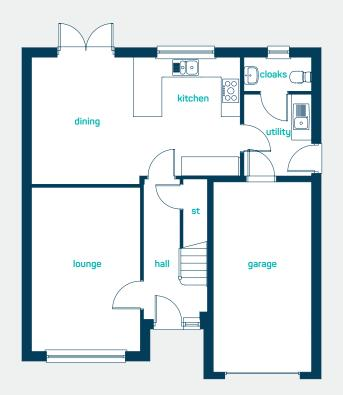


# the hartford

4 bed detached with garage

A <u>spacious</u> modern 4 bedroom detached home. Key features include feature high ceilings, separate living room, integral garage and an <u>open plan</u> kitchen diner.

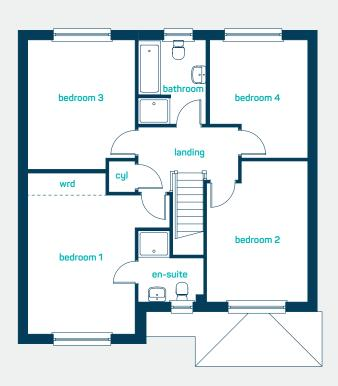






kitchen/dining utility living room cloaks 21'6" x 13'0" 8'6" x 6'11" 16'10" x11'1" 6'11" x 3'5"

kitchen/dining utility living room cloaks 6.56m x 3.96m 2.58m x 2.11m 5.13m x 3.38m 2.11m x 1.05m



#### first floor

bedroom 1 16'7" x 11'0"
en-suite 7'4" x 6'9"
bedroom 2 14'6" x 10'5"
bedroom 3 13'4" x 11'0"
bedroom 4 12'2" x 10'1"
bathroom 8'8" x 7'0"

bedroom 1 5.06m x 3.36m

en-suite 2.22m x 2.07m bedroom 2 4.42m x 3.16m bedroom 3 4.06m x 3.36m bedroom 4 3.70m x 3.07m bathroom 2.63m x 2.14m

### the hartford

4 bed detached with garage







### www.anwylhomes.co.uk

Anwyl Homes is a Registered Developer with the NHQB. This is a computer-generated image of the hartford, elevation treatment may vary. Room sizes are approximate, dimensions are taken from the longest room point (please consult homes advisor for measurement points). Plots may be handed and any garages may be single or double. Kitchen and bathroom layouts are indicative. These plans are correct at the time of going to press, but may be subject to change during construction. Please ensure that you check for specific plot details. 01/11/22.



# the oakmere

4 bed detached

An <u>impressive</u> 4 bedroom detached home, ideal for families. Key features include large open plan kitchen, dining and family room with a separate living room, utility and study.







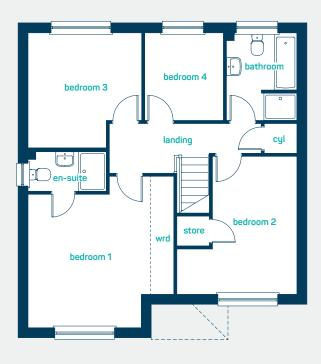
 kitchen/dining
 8.11m x 3.32m

 utility
 2.40m x 1.76m

 living room
 5.43m x 3.38m

 study
 2.56m x 2.54m

 cloaks
 1.76m x 0.92m



#### first floor

bedroom 1 15'0" x 14'5" en-suite 7'9" x 3'11" bedroom 2 13'8" x 11'10" bedroom 3 11'4" x 11'3" bedroom 4 8'8" x 7'10" bathroom 8'8" x 6'11"

 bedroom 1
 4.57m x 4.40m

 en-suite
 2.35m x 1.20m

 bedroom 2
 4.16m x 3.62m

 bedroom 3
 3.46m x 3.42m

 bedroom 4
 2.63m x 2.38m

 bathroom
 2.63m x 2.11m

### the oakmere

4 bed detached







### www.anwylhomes.co.uk

Anwyl Homes is a Registered Developer with the NHQB. This is a computer-generated image of the oakmere, elevation treatment may vary. Room sizes are approximate, dimensions are taken from the longest room point (please consult homes advisor for measurement points). Plots may be handed and any garages may be single or double. Kitchen and bathroom layouts are indicative. These plans are correct at the time of going to press, but may be subject to change during construction. Please ensure that you check for specific plot details. 01/11/22.



### the delamere

4 bed detached with double garage

An <u>Impressive</u> detached 4 bedroom family home. Generously proportioned and superbly designed the delamere offers open plan modern family living space in addition to a separate living room. Classic exteriors, feature high ceilings combined with modern and thoughtfully considered living space, make this the perfect family home.









kitchen/dining/

family 29'5" x 13'5" utility 9'11" x 6'1" living room 18'7" x 12'3" cloaks 6'1" x 3'2"

kitchen/dining/

 $\begin{array}{lll} \text{family} & 8.97\text{m x } 4.08\text{m} \\ \text{utility} & 3.03\text{m x } 1.87\text{m} \\ \text{living room} & 5.67\text{m x } 3.72\text{m} \\ \text{cloaks} & 1.87\text{m x } 0.95\text{m} \end{array}$ 

#### first floor

bedroom 1 16'2" x 13'1" 7′10″ x 6′3″ dressing room 9′9″ x 5′11″ en-suite 1 20'6" x 12'3" bedroom 2 en-suite 2 8'0" x 5'3" 13'1" x 10'2" bedroom 3 bedroom 4 12'8" x 10'11" bathroom 9'1" x 8'1"

4.92m x 3.99m bedroom 1 dressing room 2.38m x 1.90m 2.96m x 1.80m en-suite 1 6.25m x 3.72m bedroom 2 2.43m x 1.59m en-suite 2 bedroom 3 3.99m x 3.10m 3.87m x 3.33m bedroom 4 2.76m x 2.46m bathroom

### the delamere

4 bed detached with double garage







www.anwylhomes.co.uk

Anwyl Homes is a Registered Developer with the NHQB. This is a computer-generated image of the delamere, elevation treatment may vary. Room sizes are approximate, dimensions are taken from the longest room point (please consult homes advisor for measurement points). Plots may be handed and any garages may be single or double. Kitchen and bathroom layouts are indicative. These plans are correct at the time of going to press, but may be subject to change during construction. Please ensure that you check for specific plot details. 01/11/22.



# the caernarfon at stonebridge fold 4 bed detached with double garage

A <u>spacious</u> family home. Key features include high ceilings, an open plan kitchen dining and family room with French doors, a double garage, separate living room, media room and a large utility.







kitchen/ 27'9" x 12'3" dining/family utility 6′11" x 6′7" living room media room

16'4" x 10'8" 10'9" x 10'7" 6'7" x 4'1"

kitchen/ dining/family utility

cloaks

8.45m x 3.73m

living room media room cloaks

2.1m x 2m 4.98m x 3.26m 3.27m x 3.23m 2m x 1.25m



#### first floor

bedroom 1 15'9" x 10'9" en suite 9'6" x 6'9" 13' x 11'9" bedroom 2 bedroom 3 11'9" x 10'9" 10'6" x 9'2" bedroom 4 9'2" x 6'9" bathroom

4.79m x 3.27m bedroom 1 2.89m x 2.06m en suite bedroom 2 3.95m x 3.57m bedroom 3 3.57m x 3.28m 3.2m x 2.8m bedroom 4 bathroom 2.8m x 2.07m

### the caernarfon at stonebridge fold 4 bed detached with double garage

thoughtful homes





www.anwylhomes.co.uk

Anwyl Homes is a Registered Developer with the NHQB. This is a computer-generated image of the caernarfon, elevation treatment may vary. Room sizes are approximate, dimensions are taken from the longest room point (please consult homes advisor for measurement points). Plots may be handed and any garages may be single or double. Kitchen and bathroom layouts are indicative. These plans are correct at the time of going to press, but may be subject to change during construction. Please ensure that you check for specific plot details. 01/11/22.



Email: stonebridgefold@anwyl.co.uk Stonebridge Fold, Whittingham Road, Longridge, Preston, PR3 2AB anwylhomes.co.uk/stonebridge