Bingham Gate

BINGHAM, NOTTINGHAM

HIR CONTRACTOR

HAROM

A beautiful collection of two, three, four and five bedroom new homes set within the small town of Bingham in Nottinghamshire.



Contents

Welcome to Bingham Gate



Our homes



→ Ways to buy



Take your next step

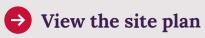


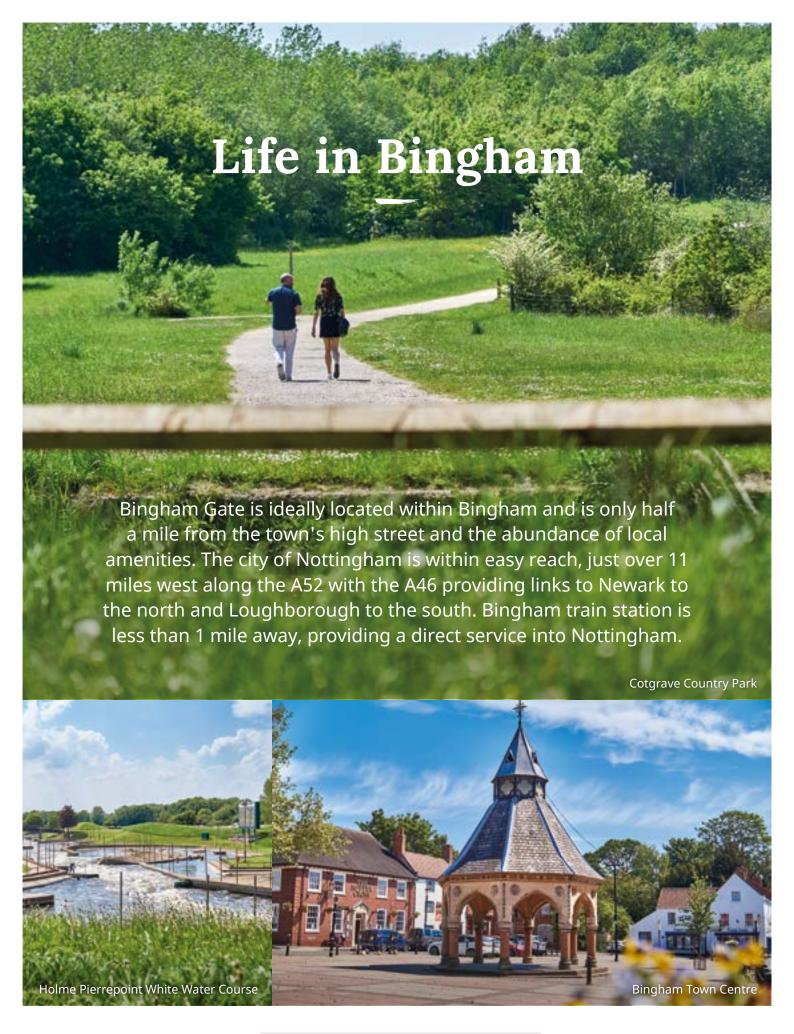


Situated to the East of Nottingham, Bingham Gate provides excellent access to a mixture of high street and independent stores, cafes, restaurants and bars.

The development is surrounded by some stunning countryside in the nearby Vale of Belvoir, as well as attractions near Grantham such as Belton House.









Our homes

5 bedroom homes







3 bedroom homes

2 bedroom homes





→ View the site plan



The Garrton

5 BEDROOM HOME, TOTAL 1,803 sq. ft.







GROUND FLOOR

Lounge

3.34m × 4.74m 11' 0" × 15' 7"

Kitchen/Dining min.

8.34m × 2.85m 27' 4" × 9' 4"

Study

2.73m × 2.31m 9' 0" × 7' 7"

FIRST FLOOR

Bedroom 1

3.34m × 3.98m 11' 0" × 13' 1"

Bedroom 4 min.

2.75m × 3.62m 9' 0" × 11' 11"

Bedroom 5

2.54m × 2.98m 8' 4" × 9' 9"

* Plot Specific Window.

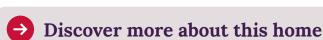
SECOND FLOOR

Bedroom 2

3.36m × 4.39m 11' 1" × 14' 5"

Bedroom 3

3.65m × 2.57m 12' 0" × 8' 5"





View our current availability



The Manford

4 BEDROOM HOME, TOTAL 1,368 sq. ft.



GROUND FLOOR

| Lounge | |
|--|-----------------|
| 3.88m × 4.74m | 12' 9" × 15' 7" |
| Kitchen/Dining min. 8.11m × 2.88m | 26' 7" × 9' 6" |
| Study 2.10m × 2.61m | 6' 11" × 8' 7" |

^{*} Plot Specific Window.



FIRST FLOOR

| Bedroom 1 max. 3.88m × 3.71m | 12' 9" × 12' 2" |
|--|-----------------|
| Bedroom 2 max. 3.09m × 4.02m | 10' 2" × 13' 2" |
| Bedroom 3 max. 3.03m × 3.66m | 10' 0" × 12' 0" |
| Bedroom 4 max. 2.75m × 3.97m | 9' 0" × 13' 0" |



Discover more about this home



View our current availability



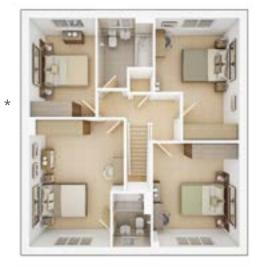
The Marford

4 BEDROOM HOME, TOTAL 1,546 sq. ft.



GROUND FLOOR

| Lounge 4.76m × 3.91m | 15' 8" × 12' 10" |
|--------------------------------------|------------------|
| Family room 3.26m × 3.91m | 10' 8" × 12' 10" |
| Kitchen 3.32m × 4.79m | 10' 11" × 15' 9" |
| Dining/Study 2.66m × 3.04m | 8' 9" × 10' 0" |



FIRST FLOOR

| Bedroom 1 max. 3.64m × 4.91m | 12' 0" × 16' 2" |
|-------------------------------------|------------------|
| Bedroom 2 max. 3.32m × 4.00m | 10' 11" × 13' 2" |
| Bedroom 3 max. 3.23m × 4.72m | 10' 7" × 15' 6" |
| Bedroom 4 2.55m × 3.81m | 8' 4" × 12' 6" |

* Plot Specific Window.



Discover more about this home





The Midford

4 BEDROOM HOME, TOTAL 1,153 sq. ft.



GROUND FLOOR

Lounge

3.62m × 4.37m 11' 11" × 14' 4"

Kitchen/Dining

5.71m × 3.38m 18' 9" × 11' 1"



FIRST FLOOR

Bedroom 1

3.27m × 3.61m 10' 9" × 11' 10"

Bedroom 2

2.81m × 3.53m 9' 3" × 11' 7"

Bedroom 3 min.

2.81m × 2.52m 9' 3" × 8' 3"

Bedroom 4

2.35m × 2.23m 7' 9" × 7' 4"







The Wortham

4 BEDROOM HOME, TOTAL 1,505 sq. ft.



GROUND FLOOR

| Lounge 3.57m × 5.75m | 11' 9" × 18' 10" |
|-----------------------------|------------------|
| Kitchen/Dining | |
| 6.48m × 3.34m | 21' 3" × 10' 11" |



FIRST FLOOR

| TIKSTILOOK | |
|-------------------------------------|------------------|
| Bedroom 1 max. 3.60m × 4.78m | 11' 10" × 15' 9" |
| Bedroom 2 min. 4.13m × 3.10m | 13' 7" × 10' 2" |
| Bedroom 3 3.03m × 4.19m | 10' 0" × 13' 9" |
| Bedroom 4 3.41m × 3.04m | 11' 2" × 10' 0" |



Discover more about this home



> View our current availability

^{*} Plot Specific Window.



The Gosford

3 BEDROOM HOME, TOTAL 852 sq. ft.



GROUND FLOOR

Lounge max.

3.69m × 4.26m 12' 1" × 14' 0"

Kitchen/Dining

4.72m × 2.87m 15' 6" × 9' 5"



FIRST FLOOR

Bedroom 1 min.

2.96m × 2.83m 9' 9" × 9' 4"

Bedroom 2

2.63m × 3.30m 8' 8" × 10' 10"

Bedroom 3 max.

2.00m × 3.55m 6' 7" × 11' 8"



Discover more about this home





The Amersham

3 BEDROOM HOME, TOTAL 975 sq. ft.



GROUND FLOOR

Lounge max.

11' 6" × 13' 3" 3.49m × 4.03m

Kitchen/Dining

4.36m × 2.87m 14' 4" × 9' 5"



FIRST FLOOR

Bedroom 1

10' 6" × 13' 10" 3.21m × 4.21m

Bedroom 2 max.

4.36m × 3.02m 14' 4" × 9' 11"

Bedroom 3 max.

9'6" × 9'6" 2.89m × 2.88m

* Plot Specific Window. ** Optional personnel door.



Discover more about this home



> View our current availability



The Braxton

3 BEDROOM HOME, TOTAL 1,070 sq. ft.



GROUND FLOOR

Lounge max.

3.19m × 4.19m 10' 6" × 13' 9"

Kitchen/Dining max.

4.25m × 3.43m 14' 0" × 11' 3"



FIRST FLOOR

Bedroom 2 max.

4.25m × 2.82m 14' 0" × 9' 3"

Bedroom 3

2.15m × 3.59m 7' 1" × 11' 10"



SECOND FLOOR

Bedroom 1 max.

3.16m × 5.53m 10' 4" × 18' 2"



Discover more about this home





The Easedale

3 BEDROOM HOME, TOTAL 917 sq. ft.



GROUND FLOOR

Lounge

3.02m × 5.10m 9' 11" × 16' 9"

Kitchen/Dining

2.95m × 5.10m 9' 8" × 16' 9"



FIRST FLOOR

Bedroom 1

3.08m × 3.81m 10' 1" × 12' 6"

Bedroom 2

2.95m × 2.86m 9' 8" × 9' 5"

Bedroom 3

2.95m × 2.15m 9' 8" × 7' 1"







The Chelbury

3 BEDROOM HOME, TOTAL 1,288 sq. ft.



GROUND FLOOR

Lounge/Dining

4.78m × 3.17m 15' 8" × 10' 5"

Kitchen min.

2.57m × 3.53m 8' 5" × 11' 7"



FIRST FLOOR

Family room/Bedroom 4

4.78m × 3.17m 15' 8" × 10' 5"

Bedroom 3

8' 9" × 9' 4" 2.65m × 2.83m



SECOND FLOOR

Bedroom 1

4.78m × 3.17m 15' 8" × 10' 5"

Bedroom 2

4.78m × 2.89m 15' 8" × 9' 6"

* Plot Specific Window.



> View our current availability



The Rosedale

3 BEDROOM HOME, TOTAL 862 sq. ft.



GROUND FLOOR

Lounge

4.85m × 3.01m 15' 11" × 9' 11"

Kitchen/Dining max.

4.85m × 3.19m 15' 11" × 10' 6"



FIRST FLOOR

Bedroom 1 max.

3.54m × 3.07m 11' 8" × 10' 1"

Bedroom 2 max.

11' 8" × 7' 9" 3.54m × 2.37m

Bedroom 3 min.

7' 10" × 6' 7" 2.39m × 2.02m



> View our current availability



The Appleford

2 BEDROOM HOME, TOTAL 590 sq. ft.



GROUND FLOOR

Lounge/Dining

3.98m × 2.95m 13' 1" × 9' 1"

Kitchen

2.11m × 2.74m 6' 11" × 9' 0"



FIRST FLOOR

Bedroom 1

3.98m × 2.41m 13' 1" × 7' 11"

Bedroom 2 max.

3.98m × 2.33m 13' 1" × 7' 8"



> View our current availability

Ways to buy

Everyone knows buying a new home is an exciting time. But it can be a stressful one too, which is why our sales executives and customer relations managers are there to help every step of the way, from your initial enquiry right through to opening the front door of your new home for the first time.




First time buyer?

Here's how we can help

Existing home owner?

Here's how we can help



Special Offers are subject to Terms and Conditions, and they cannot be combined with other offers/schemes. Please speak to your sales executive for further details.

Take your next step



Find your dream home on our website.



Book an appointment to view our show homes.



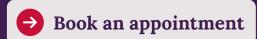
Take a virtual tour of our homes from the comfort of your sofa.

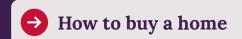


Have your questions answered by calling our sales executives on **01949 480 463.**



Find out how we can get you moving with our buying schemes.











BINGHAM GATE Land off Chapel Lane, Bingham, Nottingham NG13 8GF

CONTACT US ON 01949 480 463

