
EDINBURGH LODGE

STATION ROAD | ORPINGTON






OUR HERITAGE · YOUR FUTURE
BUILT ON INTEGRITY AND TRUST



WELCOME

surrounded by like-minded people, leaving behind maintenance and upkeep of your current property, then look no further than Churchill Retirement Living.

Our developments are always well located, meaning Owners enjoy easy access to transport links, local shops and amenities, and Edinburgh Lodge is no exception.





BUILT ON INTEGRITY AND TRUST

At Churchill we are proud to say we have a trusted, quality product so you can be sure you're in safe hands. Churchill is a family run, independent company so family values are embedded throughout the business, meaning passion, pride and quality underpin everything we do.



We have a strong, established, trusted relationship with our Customers that is supported by our experience, knowledge and our award-winning management company, Churchill Estates Management.

What's more, Churchill advocates an independent lifestyle. We believe retirement is all about having time to enjoy the things you love the most. We offer quality facilities to enhance and support your new, low maintenance lifestyle. Above all we offer a safe and secure retirement providing peace of mind for you and your loved ones.



We've been changing retirement living for the better for 20 years and we continually strive to be the retirement housebuilder of choice. We hope that you will be able to visit Edinburgh Lodge soon and see for yourself how good retirement living is with Churchill."

Manuf.

Spencer J. McCarthy
Chairman and Chief
Executive Officer

o<u>g.</u>HAL.

Clinton J. McCarthy Managing Director

DISCOVER YOUR NEW LIFESTYLE WITH CHURCHILL...

SAY GOODBYE TO MAINTENANCE

Maintaining a large house and garden could soon be a thing of the past, as the communal maintenance and upkeep of the development including the gardens are all taken care of for you. All those irritating, time-consuming jobs like window cleaning are now someone else's problem. Your new, low maintenance lifestyle will mean more time for you to enjoy doing the things you love.

OFFERING PEACE OF MIND

Owners enjoy the benefit of a 'lock up and leave' lifestyle enabling them to simply lock up and leave their apartment in safe hands for weekends away and holidays.

Your Lodge Manager will be on hand, and your safety is of paramount importance to us. Living in a Churchill apartment means you'll be able to close your front door in complete confidence knowing that your apartment will be safe. What's more, Owners often find they are closer to friends and family, who can also benefit from the peace of mind that comes with a Churchill apartment.

RELAX, YOU'RE IN SAFE HANDS

We have won numerous awards for our Customer service and the way we operate, so it's fair to say we put our Customers at the heart of everything we do. With over 90% of Customers saying they would recommend us to a family member or friend (Home Builders Federation (HBF) Customer Satisfaction Survey) it's no wonder we are seeing more happy Owners enjoy their new Churchill lifestyle.



When surveyed 85% of Customers gave Churchill 8 out of 10 or higher for their "overall moving experience"

FEEL SAFE & SECURE

SIMPLY SIT BACK, RELAX AND ENJOY YOUR RETIREMENT

We take the time to consider the little details; the ones that often make the biggest difference.

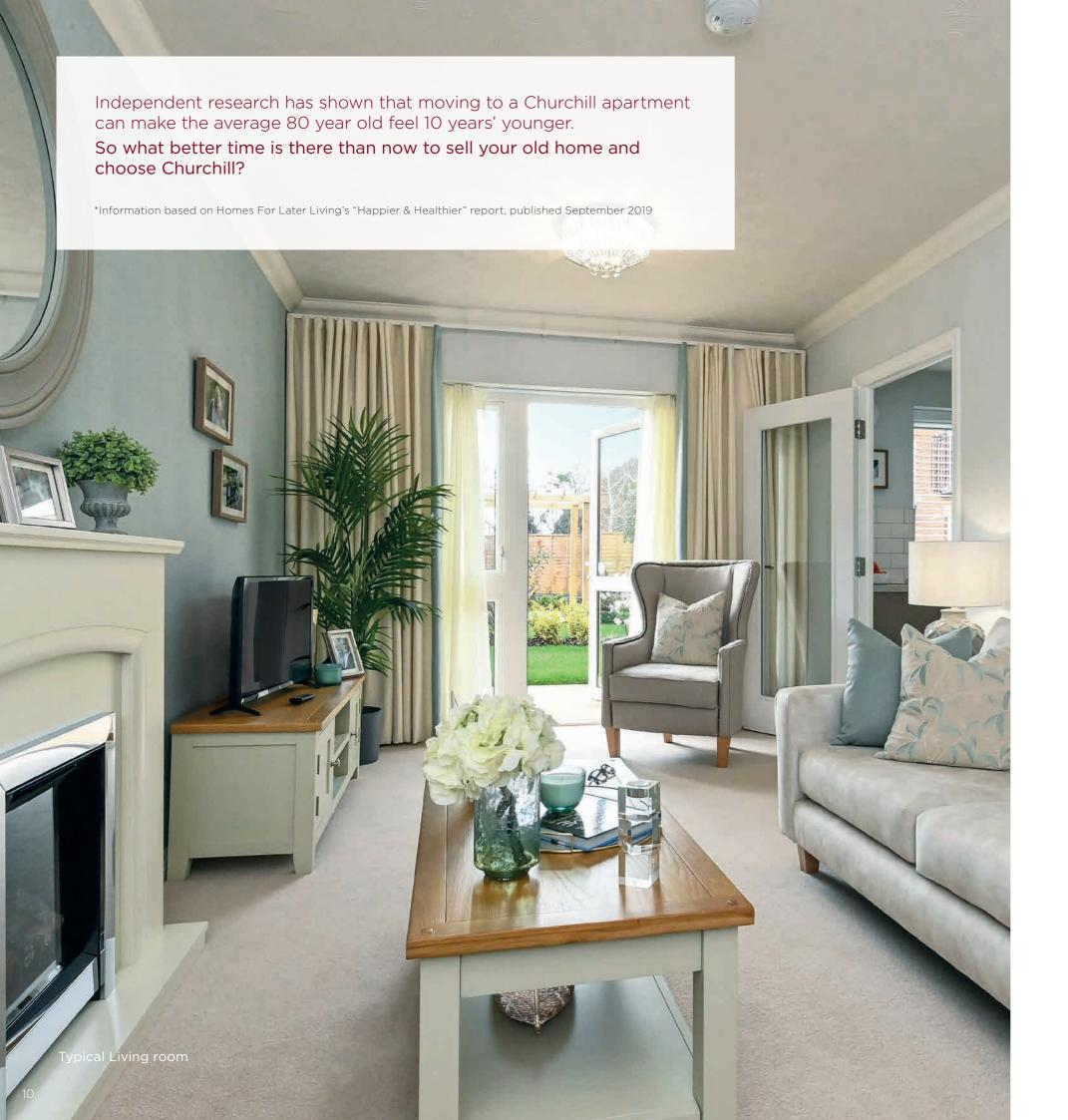
We fit all of our apartments with a careline support system. This is connected to a 24-hour support service, so in the event of an emergency, you have direct contact with either the Lodge Manager, or a member of the call-centre team, 24 hours a day, 365 days a year.

The system can be used for video or audio calls to keep in touch with your neighbours, but it also provides video door entry, allowing you to view any visitors on a display screen before you choose to let them into the main entrance. An intruder alarm is fitted protecting the front door of your apartment, while ground floor apartments have additional sensors fitted, giving you that extra peace of mind. Fire and smoke detectors are fitted in communal areas and within your apartment, so you feel really safe and secure.

The welcoming Owners' Lounge is home to a variety of events, and is a popular spot for a catch up with your neighbours and friends, or for settling in a quiet corner to enjoy a good book. We have a programme of events which include an array of social activities. From cheese and wine evenings to keep fit classes, there is something for everyone.

Each Lodge has a Guest Suite which Owners can book for friends and family who wish to stay overnight, meaning no worries about making up the spare room.





INTRODUCING YOUR NEW APARTMENT

WELCOME TO YOUR NEW LIFESTYLE

All of our developments are designed with you in mind. Your own front door gives you privacy when you want it, but a communal Owners' Lounge opens up a whole new social life with like-minded neighbours when you wish.

FEATURES

Shower rooms feature level shower trays and easy turn taps, while kitchens include a waist-height oven, hob and washer/dryer as standard. You'll find a walk-in wardrobe in the bedroom and open space in the living room, giving you flexibility with furnishings.

Two bedroom apartments feature an en-suite, while the second bedroom can also serve as a dining room, home office or a guest room - the choice is yours. Both one and two bedroom apartments include space for storage which is specific to each apartment.

The heating system in your apartment consists of contemporary electric panel radiators. The slim, wall mounted panel radiators include an easy to use programmer and thermostat so that you can set each room differently. The electricity at this development is supplemented by photo voltaic (PV) solar panels. This helps to reduce your electricity bills and ultimately reduces our carbon emissions to help the environment.

Beautifully landscaped grounds are all maintained for you and are ideal for enjoying a cup of tea with the neighbours, or your family and friends. What's more, there is a Lodge Manager on hand to manage the Lodge and ensure everything is running smoothly.



From the Lodge Manager, to friendly neighbours, life at Churchill is more than just a retirement apartment.



Orpington High Street

LOCATION IS EVERYTHING

EVERYTHING YOU NEED ON YOUR DOORSTEP

Shopping and leisure facilities are plentiful in Orpington. The Walnuts Shopping Centre which houses the Library, the state-of-the-art Odeon Cinema and the Nugent Shopping Park, provides a variety of shops, in addition to those in Orpington's High Street. Orpington also has a number of supermarkets, including two superstores. A variety of leisure pursuits can be undertaken at The Walnuts Leisure Centre, which includes swimming pool, a gym, a multi-purpose sports hall and squash courts.

Situated to the north of the town are Priory Gardens which has ornamental gardens and ponds and is home to a medieval "hall house" containing Bromley Museum. Slightly further out, towards the south of Orpington in Farnborough, is the High Elms Country Park Local Nature Reserve - 250 acres of countryside combined with a golf course and it is a Site of Special Scientific Interest (SSSI).

Orpington benefits from good transport links, with trains from Orpington offering services to London's Charing Cross, Cannon St. and Victoria stations, Tunbridge Wells, Hastings and Sevenoaks; whilst buses provide links to destinations such as Bromley, Chislehurst, Crystal Palace and Lewisham. The town also benefits from the Freedom Pass which for those eligible, allows free travel across London and local bus journeys.

With a multitude of shopping and leisure facilities, places of historical interest and excellent transport links, Orpington is the perfect place to enjoy your retirement to the full.





LOCAL AMENITIES

What is close to Edinburgh Lodge?





Coffee Shop

X Dentist 0.3 miles



Medical Practice 0.4 miles

Newsagents
0.3 miles

Pharmacy
0.4 miles

Post office

Railway Station
0.3 miles

Shopping Centre

0.4 miles

Supermarket 0.1 miles

EDINBURGH LODGE

A stunning development of 27 retirement apartments



Site Plan and Ground Floor

One bedroom apartment ■ Two bedroom apartment

☐ Communal areas

BS Buggy Store CB Coffee Bar RE Refuse

E Entrance SC Store Cupboard EV EV charging SS Smoke Shaft

Plant room

L Lift UT Utility

OF Office WC Communal WC

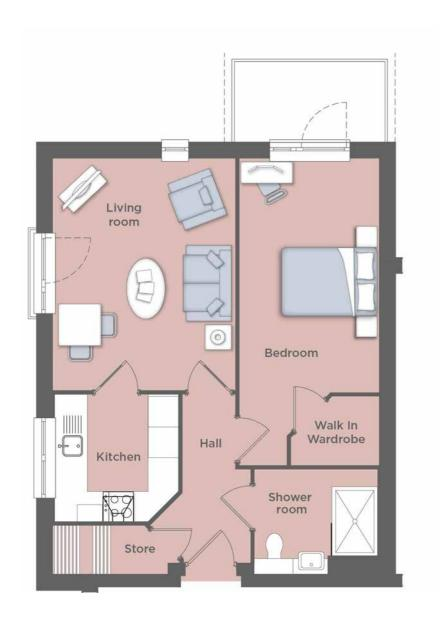
Balconies on selected apartments





TYPICAL **ONE BEDROOM**APARTMENT LAYOUT

Kitchen	8'0" x 8'3"	2450mm x	2515mm
Living room	11′9″ × 14′11″	3575mm x	4550mm
Shower room	8′1″ x 6′9″	2455mm x	2065mm
Bedroom	8′11″ x 19′9″	2730mm x	6030mm
Walk in wardrobe	5'8" x 4'6"	1735mm x	1365mm



TYPICAL **TWO BEDROOM**APARTMENT LAYOUT

Kitchen	8′1″ × 8′3″	2475mm x	2515mm
Living room	11'9" x 14'11"	3575mm x	4550mm
Shower room	6'9" x 8'1"	2065mm x	2460mm
En Suite	6′11″ x 5′7″	2100mm x	1705mm
Bedroom one	9'5" x 12'10"	2875mm x	3900mm
Bedroom two	8′11″ x 16′1″	2730mm x	4905mm
Walk in wardrobe	4'2" × 5'9"	1265mm x	1745mm



WHAT'S INCLUDED AS STANDARD?

APARTMENT SPECIFICATION

While we tailor each development to be unique in its own way, it's also important that we always provide a certain set of features chosen to meet our Owners' needs.

We are constantly listening to our Customers to ensure we are learning from them and improving. These are just some of the elements we include on our developments each informed by our Customers and our experience.





SECURITY & SAFETY

- Video entry system
- Intruder alarm
- Mains-connected smoke detector
- 24-hour support system provided by a digital call system
- Multi-point locking system to front door of apartment

KITCHEN

- Integrated electric waist-height oven
- Ceramic hob
- Integrated Zanussi washer/dryer
- Integral upright fridge and frost-free freezer
- Stainless steel sink with chrome mixer tap
- Slip-resistant flooring
- Ceramic wall tiling
- Provisions for a dishwasher
- Downlights

INTERIOR

- Double glazed windows
- Walk-in wardrobes to main bedroom*
- Fitted mirror wardrobes to second bedroom
- Illuminated light switches
- Safety locks on windows
- SkyQ enabled
- TV and telephone points in living room and main bedroom
- Energy-efficient, low-carbon, economical heating system
- Connecting glass-panelled door to kitchen and living area
- Hallway storage cupboard

SHOWER ROOM

- Contemporary white sanitary ware with chrome finishes
- Easy turn mixer taps
- Heated chrome towel rail
- · Under sink vanity unit
- Mirrored wall unit with integrated shaver point
- Level shower tray
- Thermostatic shower
- Slip-resistant flooring
- · Ceramic wall tiling

EXTERNAL & COMMUNAL AREAS

- Free parking
- Landscaped grounds
- Lodge Manager to assist with the daily running of the Lodge
- Owners' Lounge and coffee bar with communal Wi-Fi
- Lift to all floors
- Guest Suite with shower room for visitors
- Online shopping service for groceries available through the Lodge Manager
- Refuse room
- Secure door entry system to the main entrance
- Cycle and buggy storage
- Fully maintained external areas
- Electric Vehicle (EV) charging**







21

*Selected apartments, please ask the Sales Executive for more details.

**Spesited Sales Executive for more information.



AWARD WINNING PROPERTY MANAGEMENT

SERVICE YOU CAN TRUST

All Churchill Retirement Living developments are looked after by Churchill Estates, our own property management company. The Lodge Manager takes care of the day-to-day running of the development. They can answer any queries and help keep an eye on your apartment if you go away. Many of our Owners see their Lodge Manager as a friendly neighbour they can call upon, and someone who is there to offer a helping hand, should they need it.



The Lodge Manager is fundamental to ensuring our Owners enjoy an active social lifestyle. They are responsible for helping to facilitate a variety of events and activities so there is always something for the Owners to get involved with.



A TRANSPARENT APPROACH

We are completely transparent when it comes to costs with no hidden charges, so you don't have to worry about unexpected bills. Our Sales team will be able to give you a breakdown of specific charges, so that you can see exactly how much everything costs.

Your service charge includes many things that you would ordinarily pay extra for, such as the 24-hour support system, the furnishings, heating and cleaning of the Owners' Lounge and the services of the Lodge Manager.

Churchill does not charge a transfer or exit fee if you sell or sublet your property. On resale 1% of the gross sale price or 1% of the open market value if subletting is payable by way of contribution to the Contingency Fund, which is held on behalf of Owners towards longer term repair and replacement costs.

Edinburgh Lodge

20 Station Road, Orpington, Kent BR6 0FJ Tel: 01689 769301 Email: Edinburgh.Lodge@crl.co.uk

Any and all pictures used throughout this brochure are a selection of typical internal and external images of Churchill Retirement Living developments. (This includes but is not limited to: furniture, fixtures and fittings, landscaping and gardens). Dimensions quoted are maximum room sizes, for general guidance and are subject to final measurement on completion of the actual apartment and development. Please ensure you check full details of these items at the development you are interested in. This brochure is neither a contract nor forms part of any contract and no responsibility can be accepted for any misstatement contained herein. The Company also reserves the right to alter the specification without notice.



Head Office, Churchill House, Parkside Ringwood, Hampshire BH24 3SG

