



Contents


- Welcome to Woodside Vale
- 03
- Personalise your home



Included as standard



Our homes



→ Ways to buy



Take your next step



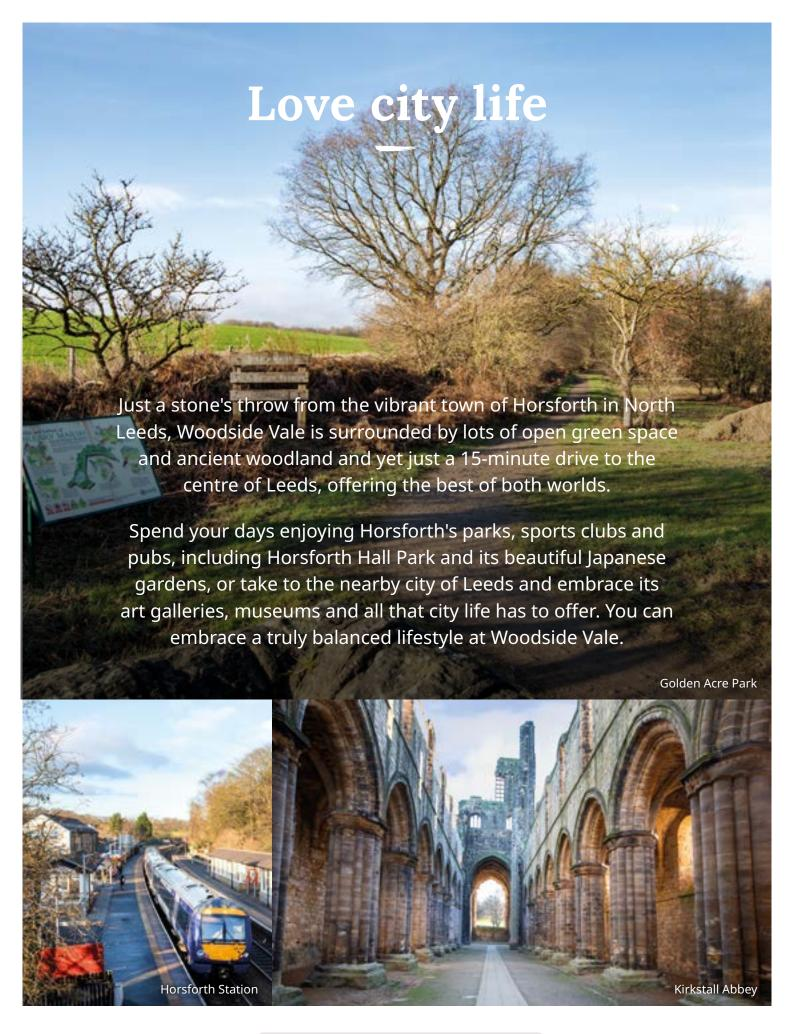
Welcome to Woodside Vale

Here you'll find a stunning collection of two, three, and four-bedroom homes near Horsforth, North Leeds. Each home has been carefully designed to complement the character of the area and is ready to be enjoyed by your family for many years to come.

Take a deep breath and embrace a new life at Woodside Vale.











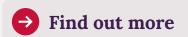
Personalise your home

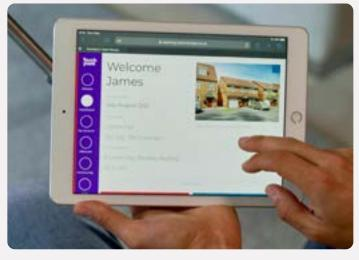
A new Taylor Wimpey home is a blank canvas, ready for you to put your stamp on even before you move in.

You can choose from a range of high quality options for your kitchen, bedroom and bathroom to suit your taste – and all from the comfort of your sofa. We offer dark and light kitchen units and patterned or plain tiles for your bathroom, so whatever your preferred style we've got you covered.

Using our innovative Options Online tool, you can visualise your new home room-by-room and customise each as you go. You can also choose your options with the help of your Sales Executive if you'd prefer.

Our customers have created some fantastic spaces in their homes and you can get inspiration from their choices by following us on Instagram. You can also check out a host of interior design tips on our website.







Options availability is subject to build stage of plots and options won't be available if plots have reached a certain build stage. Please contact the Sales Executive for further information.

Included as standard

From the external features to the finishing touches, every detail of our homes is designed with our customers in mind.

While you'll have the choice to upgrade some of our standard offerings, all of our houses are fitted with a range of high quality features at no extra cost to you.

You'll find a complete list of all items that come as standard in your house below.



Kitchens

All of our kitchens are fitted with beautiful units and worktops and you can choose your preferred style and colour to create your perfect cooking and entertaining space.

A range of accessories including stylish splashbacks, a stainless steel sink and Zeno Taps, and lighting give your kitchen a clean, contemporary finish. You'll get a modern, energy efficient Zanussi oven with built-in gas hob and integrated hood and extractor fan too.

Utility rooms[†]

Units will be fitted to match your chosen kitchen style, complete with a stainless steel sink and Zeno Taps. If your home has a toilet in the utility room, we'll fit a contemporary white basin and toilet for a sleek finish.



Bathrooms, en suites and shower rooms

Modern white sanitaryware, including toilet, basin and bath with chrome Ideal Standard taps give your main bathroom a clean look. The same sanitaryware is fitted in en suites and shower rooms which also benefit from an Aqualisa shower and glass enclosure. For a distinct look, we offer a varied range of Porcelanosa ceramic wall tiles for you to choose from to make your bathroom and en suite stand out from the crowd.

Garden[†]

The outside of your home is just as carefully considered as the inside. You'll get a fully turfed and landscaped front garden – including plants. The back garden includes a slabbed area and your privacy is protected by a garden fence.



All of the specification listed is included in our houses as standard. For the specification included in our apartments, please see the separate apartment specification list. Standard specifications are correct at time of going to print, but are subject to change without notice. Please contact the Sales Executive for further information, † = Where applicable.

Our homes

2 bedroom homes



3 bedroom homes



4 bedroom homes



→ View the site plan



The Quarterhouse

2 BEDROOM HOME, TOTAL 852 sq ft / 79m²







GROUND FLOOR

Lounge

2.75m × 3.11m 9' 0" × 10' 3"

Kitchen/Dining

5.04m × 1.92m 16' 7" × 6' 4"

FIRST FLOOR

Bedroom 1

2.61m × 5.04m 8' 7" × 16' 7"

SECOND FLOOR

Bedroom 2

2.61m × 5.04m 8' 7" × 16' 7"







The Ashenford

2 BEDROOM HOME, TOTAL 771 sq ft / 71.62m²



GROUND FLOOR

Lounge/Dining

4.31m × 4.02m 14' 2" × 13' 2"

Kitchen

2.11m × 2.74m 6' 11" × 9' 0"



FIRST FLOOR

Bedroom 1

4.31m × 3.27m 14' 2" × 10' 9"

Bedroom 2 max.

4.31m × 2.51m 14' 2" × 8' 3"





> View our current availability

*Plot specific windows. The floor plans depict a typical layout of this house type. For exact plot specification, details of external and internal finishes, dimensions and floor plan differences consult your sales executive. All dimensions are + or - 50mm and floor plans are not shown to scale. The kitchen layout and furniture positions are for indicative purposes only. The computer generated image is for illustrative purposes only and it is from an imaginary viewpoint within an open space area. Its purpose is to give a feel for the development, not an accurate description of each property. The illustration shows a typical Taylor Wimpey home of this type, but there are, however, variances from site to site. External materials, finishes, landscaping and the position of garages (where provided) may vary throughout the development. Properties may also be built handed (mirror image). Images may include optional upgrades at an additional cost. Please ask for further details. 69440_TWY/March 2023



The Byford

3 BEDROOM HOME, TOTAL 976 sq ft / 90.67m²



GROUND FLOOR

Lounge max.

3.98m × 4.24m 13' 1" × 13' 11"

Kitchen/Dining

5.06m × 2.87m 16' 7" × 9' 5"



FIRST FLOOR

Bedroom 1 max.

3.98m × 3.00m 13' 1" × 9' 10"

Bedroom 2

2.82m × 3.46m 9' 3" × 11' 4"

Bedroom 3

2.15m × 3.91m 7' 1" × 12' 10"



Discover more about this home



View our current availability

*Plot specific windows. The floor plans depict a typical layout of this house type. For exact plot specification, details of external and internal finishes, dimensions and floor plan differences consult your sales executive. All dimensions are + or - 50mm and floor plans are not shown to scale. The kitchen layout and furniture positions are for indicative purposes only. The computer generated image is for illustrative purposes only and it is from an imaginary viewpoint within an open space area. Its purpose is to give a feel for the development, not an accurate description of each property. The illustration shows a typical Taylor Wimpey home of this type, but there are, however, variances from site to site. External materials, finishes, landscaping and the position of garages (where provided) may vary throughout the development. Properties may also be built handed (mirror image). Images may include optional upgrades at an additional cost. Please ask for further details. 69440_TWY/March 2023



The Kingdale

3 BEDROOM HOME, TOTAL 1,040 sq ft / 96.62m²





GROUND FLOOR

Lounge max.

3.07m × 5.41m 10' 1" × 17' 9"

Kitchen/Dining max.

3.35m × 5.41m 11' 0" × 17' 9"

FIRST FLOOR

Bedroom 1

3.09m × 4.15m 10' 2" × 13' 7"

Bedroom 2

3.33m × 2.94m 10' 11" × 9' 8"

Bedroom 3

3.41m × 2.37m 11' 2" × 7' 9"







The Braxton

3 BEDROOM HOME, TOTAL 1,092 sq ft / 101.45m²



GROUND FLOOR

Lounge max.

3.19m × 4.19m 10' 6" × 13' 9"

Kitchen/Dining max.

14' 0" × 11' 3" 4.25m × 3.43m



FIRST FLOOR

Bedroom 2 max.

14' 0" × 9' 3" 4.25m × 2.82m

Bedroom 3

2.11m × 3.59m 6' 11" × 11' 10"



SECOND FLOOR

Bedroom 1 max.

10' 4" × 21' 10" 3.16m × 6.64m



Discover more about this home





The Byrneham

3 BEDROOM HOME, TOTAL 1,130 sq ft / 104.98m²



GROUND FLOOR

Lounge

4.17m × 4.37m 13' 8" × 14' 4"

Kitchen/Dining

4.17m × 4.39m 13' 8" × 14' 5"



FIRST FLOOR

Bedroom 1

3.28m × 5.57m 10' 9" × 18' 3"

Bedroom 2

4.17m × 2.89m 13' 8" × 9' 6"

Bedroom 3

2.23m × 3.59m 7' 4" × 11' 10"

Study

1.85m × 2.60m 6' 1" ×8' 6"



Discover this development





The Manford

4 BEDROOM HOME, TOTAL 1,385 sq ft / 128.67m²



GROUND FLOOR

Lounge

3.88m × 4.74m 12' 9" × 15' 7"

Kitchen/Dining

8.11m × 2.88m 26' 7" × 9' 6"

Study

2.10m × 2.61m 6' 11" × 8' 7"



FIRST FLOOR

Bedroom 1 max.

3.88m × 3.71m 12' 9" × 12' 2"

Bedroom 2 max.

3.09m × 4.02m 10' 2" × 13' 2"

Bedroom 3 max.

10' 0" × 12' 0" 3.03m × 3.66m

Bedroom 4 max.

2.75m × 3.97m 9' 0" × 13' 0"



Discover more about this home





The Manford with hipped roof

4 BEDROOM HOME, TOTAL 1,385 sq ft / 128.67m²



GROUND FLOOR

Lounge 3.88m × 4.74m	12' 9" × 15' 7"
Kitchen/Dining 8.11m × 2.88m	26' 7" × 9' 6"
Study 2.10m × 2.61m	6' 11" × 8' 7"



FIRST FLOOR

Bedroom 1 3.88m × 3.71m	12' 9" × 12' 2"
Bedroom 2 3.09m × 4.02m	10' 2" × 13' 2"
Bedroom 3 3.03m × 3.66m	10' 0" × 12' 0"
Bedroom 4 2.75m × 3.97m	9' 0" × 13' 0"



Discover this development





The Huxford

4 BEDROOM HOME, TOTAL 1,175 sq ft / 109.16m²



GROUND FLOOR

Lounge

3.63m × 4.66m 11' 11" × 15' 4"

Kitchen/Dining

5.73m × 3.00m 18' 10" × 9' 10"



FIRST FLOOR

Bedroom 1

3.42m × 3.16m 11' 3" × 10' 5"

Bedroom 2

3.23m × 2.84m 10' 7" × 9' 4"

Bedroom 3

2.23m × 3.25m 7' 4" × 10' 8"

Bedroom 4

2.42m × 2.48m 7' 11" × 8' 2"



Discover this development





The Elliston

4 BEDROOM HOME, TOTAL 1,249 sq ft / 116.04m²



GROUND FLOOR

Lounge max.

3.81m × 4.26m 12' 6" × 14' 0"

Kitchen/Dining

4.89m × 2.90m 16' 1" × 9' 6"



FIRST FLOOR

Bedroom 2

2.73m × 3.15m 9'0" × 10'4"

Bedroom 3 max.

2.34m × 3.31m 7' 8" × 10' 10"

Bedroom 4 max.

8'1" × 10' 10" 2.45m × 3.31m



SECOND FLOOR

Bedroom 1 max.

3.86m × 6.64m 12' 8" × 21' 10"



Discover more about this home





The Blyton

4 BEDROOM HOME, TOTAL 1,366 sq ft / 126.90m²



GROUND FLOOR

Lounge

3.86m × 4.39m 12' 8" × 14' 5"

Kitchen/Dining

4.39m × 3.26m 14' 5" × 10' 8"



FIRST FLOOR

Bedroom 1

4.39m × 3.86m 14' 5" × 12' 8"

Bedroom 2

4.39m × 3.86m 14' 5" × 12' 8"



SECOND FLOOR

Bedroom 3

4.39m × 3.26m 14' 5" × 10' 8"

Bedroom 4

2.40m × 3.38m 7' 11" × 11' 1"



Discover this development





The Corkham

4 BEDROOM HOME, TOTAL 1,303 sq ft / 121.05m²



GROUND FLOOR

Lounge

3.37m × 4.61m 11' 1" × 15' 2"

Kitchen

3.93m × 5.19m 12' 11" × 17' 0"



FIRST FLOOR

Bedroom 1

3.38m × 4.20m 11' 1" × 13' 9"

Bedroom 2

3.07m × 4.14m 10' 1" × 13' 7"

Bedroom 3

3.38m × 3.29m 11' 1" × 10' 10"

Bedroom 4 max.

3.11m × 3.74m 10' 2" × 12' 3"



Discover this development



View our current availability

*Plot specific windows. The floor plans depict a typical layout of this house type. For exact plot specification, details of external and internal finishes, dimensions and floor plan differences consult your sales executive. All dimensions are + or - 50mm and floor plans are not shown to scale. The kitchen layout and furniture positions are for indicative purposes only. The computer generated image is for illustrative purposes only and it is from an imaginary viewpoint within an open space area. Its purpose is to give a feel for the development, not an accurate description of each property. The illustration shows a typical Taylor Wimpey home of this type, but there are, however, variances from site to site. External materials, finishes, landscaping and the position of garages (where provided) may vary throughout the development. Properties may also be built handed (mirror image). Images may include optional upgrades at an additional cost. Please ask for further details. 69440_TWY/March 2023



The Woodleigh

4 BEDROOM HOME, TOTAL 1,396 sq ft / 129.69m²



GROUND FLOOR

Lounge	
3.38m × 5.79m	10' 11" × 19' 0"
Kitchen	
2.93m × 3.59m	9' 8" × 11' 10"
Dining	
3.75m × 3.84m	12' 4" × 12' 7"



FIRST FLOOR

Bedroom 1	
4.64m × 3.77m	15' 3" × 12' 5"
Bedroom 2 2.57m × 2.91m	8' 5" × 9' 7"
Bedroom 3 3.13m × 2.64m	10' 4" × 8' 8"
Bedroom 4 2.03m × 2.98m	6' 8" × 9' 9"



Discover this development



Ways to buy

Everyone knows buying a new home is an exciting time. But it can be a stressful one too, which is why our sales executives and customer relations managers are there to help every step of the way, from your initial enquiry right through to opening the front door of your new home for the first time.




First time buyer?

Here's how we can help

Existing home owner?

Here's how we can help



Special Offers are subject to Terms and Conditions, and they cannot be combined with other offers/schemes. Please speak to your sales executive for further details.

Take your next step



Find your dream home on our website.



Book an appointment to view our show homes.



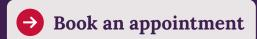
Take a virtual tour of our homes from the comfort of your sofa.

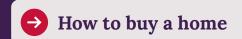


Have your questions answered by calling our sales executives on **01134 670 317.**



Find out how we can get you moving with our buying schemes.











WOODSIDE VALE, Clayton Wood Road, Leeds, West Yorkshire LS16 6EB

CONTACT US ON 01134 670 317

