



Contents

- Welcome to
 Culm Valley Park
- Personalise your home
- Included as standard







- Our homes
- Ways to buy
- Take your next step



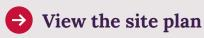




Welcome to Culm Valley Park

Culm Valley Park is a brand new community situated on the outskirts of the market town of Cullompton, surrounded by beautiful countryside. The homes have modern designs and interior layouts to suit a variety of needs.





The perfect mix of town and country

Surrounded by stunning Devonshire countryside and conveniently located close to a great range of local amenities, Culm Valley Park is the perfect place to call home.

Cullompton is a picturesque market town, set on the banks of the River Culm. There is a great selection of shops, cafes, bars and restaurants, as well as good local schools for all ages. Cullompton is known as the gateway to Culm Valley and the Blackdown Hills Area of Outstanding Natural Beauty offering stunning walks in some beautiful countryside. There is lots to see and do in the area.





Personalise your home

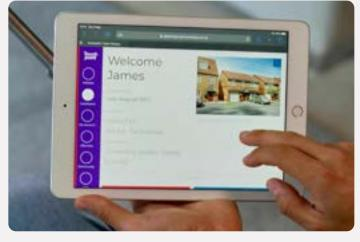
A new Taylor Wimpey home is a blank canvas, ready for you to put your stamp on even before you move in.

You can choose from a range of high quality options for your kitchen, bedroom and bathroom to suit your taste – and all from the comfort of your sofa. We offer a range of contemporary and traditional kitchen units and patterned or plain tiles for your bathroom, so whatever your preferred style we've got you covered.

Using our innovative Options Online tool, you can visualise your new home room-by-room and customise each as you go. For example, across different rooms, you can select your personal favourite from our extensive range of flooring offerings which include luxury carpet, LVT, vinyl and tiles. You can also choose your options with the help of your Sales Executive if you'd prefer.

Our customers have created some fantastic spaces in their homes and you can get inspiration from their choices by following us on Instagram. You can also check out a host of interior design tips on our website.







Options availability is subject to build stage of plots and options won't be available if plots have reached a certain build stage. Please contact the Sales Executive for further information.

Included as standard

From the external features to the finishing touches, every detail of our homes is designed with our customers in mind.

While you'll have the choice to upgrade, all of our houses are fitted with a range of high quality features at no extra cost to you.

You'll find a complete list of all items that come as standard in your house below.



Kitchens

All of our kitchens are fitted with beautiful units and worktops and you can choose your preferred style and colour to create your perfect cooking and entertaining space.

A range of accessories including stylish splashbacks, a granite sink and taps, and lighting* give your kitchen a clean, contemporary finish. You'll get a modern, energy efficient oven with built-in hob and integrated hood.

Utility rooms[†]

Units will be fitted to match your chosen kitchen style, complete with a sink and tap. If your home has a toilet in the utility room, we'll fit a contemporary white basin and toilet for a sleek finish.



Bathrooms, en suites and shower rooms

Modern white sanitaryware, including toilet, basin and bath with chrome taps give your main bathroom a clean look. The matching sanitaryware is fitted in en suites and shower rooms which also benefit from an shower and glass enclosure. For a distinct look, we offer a varied range of ceramic wall tiles for you to choose from to make your bathroom and en suite stand out from the crowd.

Garden[†]

The outside of your home is just as carefully considered as the inside. You'll get a fully turfed and landscaped front garden – including plants. The back garden includes a slabbed area and your privacy is protected by a garden fence.



All of the specification listed is included in our houses as standard. For the specification included in our apartments, please see the separate apartment specification list. Recent changes in building regulations may affect the energy performance calculation on some new build homes. This means that the addition of a shower over a bath as an upgrade may no longer be available on selected homes. Please speak to our Sales Executive to find out more. Standard specifications are correct at time of going to print, but are subject to change without notice. Please contact the Sales Executive for further information. † = Where applicable.

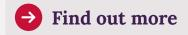
Specification of our houses

Kitchens	
Fitted kitchen with choice of door fronts*	✓
Choice of post formed laminate worktops with matching upstand*	✓
Granite 1.5 bowl sink and chrome tap [†] /1 bowl	✓
Stainless steel electric oven and built-in gas hob	✓
Integrated hood	✓
Stainless steel splashback above hob	✓
Bathrooms, en suites, utility and cloakrooms	
Chrome taps and fittings	✓
Choice of splashback tiling from selected range*	√
Modern white sanitaryware	✓
Central heating/hot water system	
Fully programmable gas central heating providing hot water	✓
White thermostatic controlled radiators	✓
Cavity wall insulation	✓
Loft insulation in line with building regulations	✓
Electrical features	
Power points in line with NHBC requirements	✓
TV socket to lounge and bedroom one (if indicated on service layout)	✓
CAT 5 or 6 data cabling	✓
One double socket in kitchen to incorporate USB charging points	✓

^{✓ =} Standard features * = Options, upgrades and colour choices are available subject to stage of construction † = Where applicable

Specification of our houses

Finishing touches	
White emulsion to walls and ceiling	✓
White paint to woodwork	✓
White doors with chrome ironmongery	✓
External features	
Smooth finish buff concrete slabs to pathways and patios	✓
Polished chrome door numerals	√
Front outside light and wiring for outside rear light	✓
Outside tap to rear garden	✓
Security and safety	
Mains operated smoke detectors supplied in line with building regulations	✓
Gardens, paths and drives	
Front garden turfed or shrubbed (weather permitting) [†]	✓
1.8m fencing to rear garden	✓
NHBC 10 year warranty	
NHBC 10 year Buildmark policy	✓
Taylor Wimpey warranty for 2 years from date of legal completion	✓



Our homes



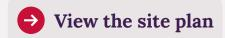


3 bedroom homes











The Ashenford

2 BEDROOM HOME, TOTAL 755 sq ft / 70.1m²




GROUND FLOOR

Lounge/Dining

4.31m × 4.02m 14' 2" × 13' 2"

Kitchen

2.11m × 2.74m 6' 11" × 9' 0"



FIRST FLOOR

Bedroom 1

3.66m × 3.27m 12' 0" × 10' 9"

Bedroom 2 max.

4.31m × 2.51m 14' 2" × 8' 3"



View development



View our current availability



The Benford

3 BEDROOM HOME, TOTAL 904 sq ft / 84m²



GROUND FLOOR

Lounge/Dining

4.77m × 3.72m 15' 8" × 12' 3"

Kitchen

2.57m × 3.43m 8' 5" × 11' 3"



FIRST FLOOR

Bedroom 1

3.69m × 3.11m 12' 2" × 10' 3"

Bedroom 2 max.

2.24m × 3.55m 7' 4" × 11' 8"

Bedroom 3 max.

2.44m × 3.35m 8' 0" × 11' 0"



View development



View our current availability



The Byford

3 BEDROOM HOME, TOTAL 958 sq ft / 89.02m²



GROUND FLOOR

Lounge

3.98m × 4.24m 13' 1" × 13' 11"

Kitchen/Dining

5.06m × 2.87m 16' 7" × 9' 5"



FIRST FLOOR

Bedroom 1

3.98m × 3.00m 13' 1" × 9' 10"

Bedroom 2

2.82m × 2.57m 9' 3" × 8' 5"

Bedroom 3

2.15m × 3.91m 7' 1" × 12' 10"



Discover more about this home



View our current availability



The Kingdale

3 BEDROOM HOME, TOTAL 1,024 sq ft / 95.18m²



GROUND FLOOR

Lounge

3.07m × 5.41m 10' 1" × 17' 9"

Kitchen/Dining max.

3.35m × 5.41m 11' 0" × 17' 9"



FIRST FLOOR

Bedroom 1

3.09m × 4.14m 10' 2" × 13' 7" **Bedroom 2** 2.67m × 2.95m 8' 9" × 9' 8"

Bedroom 3

3.41m × 2.37m 11' 2" × 7' 9"





View our current availability



The Huxford

4 BEDROOM HOME, TOTAL 1,156 sq ft / 107.4m²



GROUND FLOOR

Lounge

3.63m × 4.66m 11' 11" × 15' 4"

Kitchen/Dining

5.73m × 3.00m 18' 10" × 9' 10"



FIRST FLOOR

Bedroom 1

3.42m × 3.16m 11' 3" × 10' 5"

Bedroom 2

3.23m × 2.84m 10' 7" × 9' 4"

Bedroom 3

2.23m × 3.25m 7' 4" × 10' 8"

Bedroom 4

2.41m × 2.52m 7' 11" × 8' 3"



> View development



View our current availability



The Trusdale

4 BEDROOM HOME, TOTAL 1,226 sq ft / 113.9m²



GROUND FLOOR

Lounge

3.46m × 6.09m 11' 4" × 20' 0"

Kitchen/Dining max.

3.58m × 6.09m 11' 9" × 20' 0"



FIRST FLOOR

Bedroom 1

3.52m × 3.09m 11' 7" × 10' 2"

Bedroom 2 max.

3.64m × 2.95m 11' 11" × 9' 8"

Bedroom 3

2.51m × 3.05m 8' 3" × 10' 0"

Bedroom 4 max.

3.54m × 2.25m 11' 7" × 7' 5"



Discover more about this home



View our current availability



The Manford

4 BEDROOM HOME, TOTAL 1,368 sq ft / 127.07m²



GROUND FLOOR

Lounge	
3.88m × 4.74m	12' 9" × 15' 7"
Kitchen/Dining 8.11m × 2.88m	26' 7" × 9' 6"
Study 2.10m × 2.61m	6' 11" × 8' 7"



FIRST FLOOR

Bedroom 1 max. 3.88m × 3.06m	12' 9" × 10' 0"
Bedroom 2 max.	
3.09m × 3.37m	10' 2" × 11' 1"
Bedroom 3 max.	
3.03m × 3.66m	10' 0" × 12' 0"
Bedroom 4 max.	
2.75m × 3.31m	9' 0" × 10' 10"



Discover more about this home



View our current availability

Ways to buy

Everyone knows buying a new home is an exciting time. But it can be a stressful one too, which is why our sales executives and customer relations managers are there to help every step of the way, from your initial enquiry right through to opening the front door of your new home for the first time.




First time buyer?

Here's how we can help

Existing home owner?

Here's how we can help



Take your next step



Find your dream home on our website.



Book an appointment to view our show homes.



Take a virtual tour of our homes from the comfort of your sofa.



Have your questions answered by calling our sales executives on **01884 212 066.**



Find out how we can get you moving with our buying schemes.



Book an appointment







CULM VALLEY PARK Siskin Close, Cullompton, Devon, EX15 1UD

CONTACT US ON 01884 212 066

