Fox Wood Garden Village

WHISTON, MERSEYSIDE

Set within the village of Whiston, Fox Wood Garden Village offers a stunning collection of three and four bedroom homes in a range of styles.



Contents

 \rightarrow





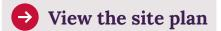


Our homes



Welcome to Fox Wood Garden Village

Set within the village of Whiston, Fox Wood Garden Village offers a stunning collection of 3 and 4 bedroom new homes in a range of styles. It's the perfect place to settle down.



Life in Whiston

The village of Whiston lies just to the east of Liverpool, and is nestled next to beautiful open green countryside. In town you'll find everything you need to settle into village life, including a selection of local stores, pubs, cafes and restaurants. There's plenty to do nearby too, with lots of local activities and groups for all ages to get involved in. Plus, Liverpool city centre and the beaches along the Lancashire coast are also just a short drive from home.

Fox Wood Garden Village has been thoughtfully landscaped to create a highly attractive and walkable neighbourhood. Beautiful gardens, tree-lined streets, wellconnected open spaces and wildlife corridors perfectly complement the existing natural features of the village to create a picturesque community.





Watch development video

Our homes













The Gosford

3 BEDROOM HOME, TOTAL 866 sq. ft.



GROUND FLOOR

Lounge max. 3.69m × 4.26m

3.09111 × 4.2011

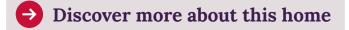
Kitchen/Dining 4.72m × 2.87m 12' 1" × 14' 0"

15' 6" × 9' 5"



FIRST FLOOR

Bedroom 1 max.	
3.69m × 2.83m	12' 1" × 9' 4"
Bedroom 2 2.63m × 3.30m	8' 8" × 10' 10"
Bedroom 3 max. 2.00m × 3.55m	6' 7" × 11' 8"



View our current availability



The Easedale

3 BEDROOM HOME, TOTAL 931 sq. ft.





GROUND FLOOR

Lounge 3.02m × 5.10m

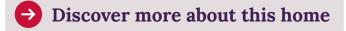
m 9' 11" × 16' 9"

Kitchen/Dining 2.95m × 5.10m

9' 8" × 16' 9"

FIRST FLOOR

Bedroom 1	
3.08m × 3.81m	10' 1" × 12' 6"
Bedroom 2	
2.95m × 2.86m	9' 8" × 9' 5"
Bedroom 3	
2.95m × 2.15m	9' 8" × 7' 1"



View our current availability



The Amersham

3 BEDROOM HOME, TOTAL 990 sq. ft.



GROUND FLOOR

Lounge max.

4.36m × 4.03m

Kitchen 4.36m × 2.87m

* 6m × 3m internal garage ** Optional personnel door Δ WC window only available on plots 33, 97, 103, 124, 158 & 280.



FIRST FLOOR

Bedroom 1	
3.21m × 4.21m	10' 6" × 13' 10"
Bedroom 2 max. 4.36m × 3.02m	14' 4" × 9' 11"
Bedroom 3 max. 2.89m × 2.88m	9' 6" × 9' 6"

Discover more about this home

14' 14" × 13' 3"

14' 4" × 9' 5"

View our current availability



The Braxton

3 BEDROOM HOME, TOTAL 1,092 sq. ft.



GROUND FLOOR

Lounge max.	
3.19m × 4.19m	10' 6" × 13' 9"
Kitchen/Dining max.	

FIRST FLOOR Bedroom 2 max. 14' 0" × 9' 3" 4.25m × 2.82m

7' 1" × 11' 10"



SECOND FLOOR Bedroom 1 max. 6.64m × 4.25m

21' 10" × 9' 1"

Bedroom 3 2.15m × 3.59m

 Δ Storage only required where space standards are a requirement - can be replaced with fitted wardrobes







The Lydford

4 BEDROOM HOME, TOTAL 1,099 sq. ft.



GROUND FLOOR

Lounge 3.27m × 4.43m

3m 10' 9" × 14' 6"

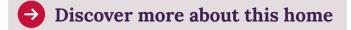
Kitchen/Dining 5.36m × 3.38m

17' 7" × 11' 1"



FIRST FLOOR

Bedroom 1 3.17m × 3.79m	10' 5" × 12' 5"
Bedroom 2 3.17m × 3.35m	10' 5" × 11' 0"
Bedroom 3 max. 2.10m × 3.30m	6' 11" × 10' 10"
Bedroom 4 2.23m × 2.10m	7' 4" × 6' 11"



View our current availability



The Trusdale

4 BEDROOM HOME, TOTAL 1,243 sq. ft.



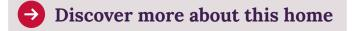
GROUND FLOOR Lounge 3.46m × 6.09m 11' 4" × 20' 0"

Kitchen/Dining max. 3.58m × 6.09m 11' 9" × 20' 0"



FIRST FLOOR

Bedroom 1 3.52m × 3.74m	11' 7" × 12' 4"
Bedroom 2 3.64m × 2.95m	11' 11" × 9' 8"
Bedroom 3 max. 2.51m × 3.05m	8' 3" × 10' 0"
Bedroom 4 3.54m × 2.25m	11' 7" × 7' 5"



View our current availability



The Elliston

4 BEDROOM HOME, TOTAL 1,249 sq. ft.



GROUND FLOOR

Lounge max. 3.81m × 4.26m	12' 6" × 14' 0"
Kitchen/Dining	
4.89m × 2.90m	16' 1" × 9' 6"

 Δ Storage only required where space standards are a requirement – can be replaced with fitted wardrobes



 FIRST FLOOR

 Bedroom 2

 2.73m × 3.15m
 9' 0" × 10' 4"

 Bedroom 3 max.

 2.34m × 3.31m
 7' 8" × 10' 10"

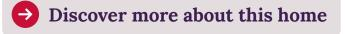
 Bedroom 4 max.

 2.45m × 3.31m
 8' 1" × 10' 10"



SECOND FLOOR Bedroom 1 max.

3.89m × 6.64m 12' 9" × 21' 10"







The Coltham

4 BEDROOM HOME, TOTAL 1,259 sq. ft.



GROUND FLOOR

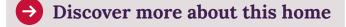
Lounge max. 3.84m × 4.53m

12' 7" × 14' 11"

Kitchen/Dining 5.39m × 2.86m

17' 8" × 9' 5"

** Optional personnel door Δ Storage only required where space standards are a requirement – can be replaced with fitted wardrobes





FIRST FLOOR

Bedroom 1 max. 3.84m × 3.10m	12' 7" × 10' 2"
Bedroom 2 3.66m × 3.15m	12' 0" × 10' 4"
Bedroom 3 3.33m × 3.40m	10' 11" × 11' 2"
Bedroom 4 2.58m × 2.88m	8' 6" × 9' 6"

View our current availability



The Manford

4 BEDROOM HOME, TOTAL 1,385 sq. ft.



GROUND FLOOR

L	ο	u	n	q	е
_	_			_	_

3.88m × 4.74m	12' 9" × 15' 7"

Kitchen/Dining 8.11m × 2.88m

0.11111 ~ 2.0011

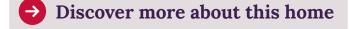
Study

2.10m × 2.61m

* Alternative WC arrangement for M4(2) compliance available. Δ Storage only required where space standards are a requirement – can be replaced with fitted wardrobes

26' 7" × 9' 6"

6' 11" × 8' 8"





FIRST FLOOR

Bedroom 1 max. 3.88m × 3.71m	12' 9" × 12' 2"
Bedroom 2 max. 3.09m × 4.02m	10' 2" × 13' 2"
Bedroom 3 max. 3.03m × 3.66m	10' 0" × 12' 0"
Bedroom 4 max. 2.75m × 3.97m	9' 0" × 13' 0"

> View our current availability



The Waysdale

4 BEDROOM HOME, TOTAL 1,549 sq. ft.



GROUND FLOOR

Lour	nge
------	-----

4.47m × 4.62m 14' 8" × 15' 2"

Kitchen 3.50m × 6.82m

Dining

11' 6" × 22' 5"

10'0" × 9'6"

3.05m × 2.89m

* Alternative WC arrangement for M4(2) compliance available. Δ Storage only required where space standards are a requirement – can be replaced with fitted wardrobes



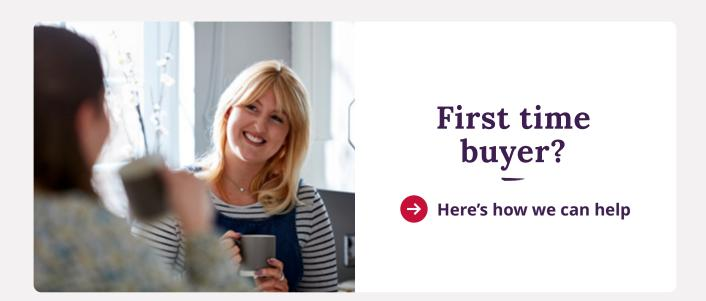
FIRST FLOOR

Bedroom 1 max. 3.50m × 6.08m	11' 6" × 20' 0"
Bedroom 2 max. 2.95m × 4.62m	9' 8" × 15' 2"
Bedroom 3 3.05m × 2.89m	10' 0" × 9' 6"
Bedroom 4 max. 2.78m × 3.54m	9' 2" × 11' 8"






Everyone knows buying a new home is an exciting time. But it can be a stressful one too, which is why our sales executives and customer relations managers are there to help every step of the way, from your initial enquiry right through to opening the front door of your new home for the first time.



Existing home owner?



Here's how we can help



Special Offers are subject to Terms and Conditions, and they cannot be combined with other offers/schemes. Please speak to your sales executive for further details.

Take your next step



Find your dream home on our website.



Book an appointment to view our show homes.



Take a virtual tour of our homes from the comfort of your sofa.

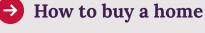


Have your questions answered by calling our sales executives on **01513 177 056.**



Find out how we can get you moving with our buying schemes.

Book an appointment







FOX WOOD GARDEN VILLAGE FOX'S BANK LANE, WHISTON, MERSEYSIDE L35 3SS CONTACT US ON 01513 177 056



Taylor Wimpey in their efforts to improve designs reserve the right to alter site plans, floor plans, elevations and specifications without notice. All lifestyle and location imagery used within this brochure is indicative only. Taylor Wimpey houses are sold freehold and apartments are sold leasehold. Please see the development page on our website for further details. For terms and conditions on our schemes and incentives including Help to Buy, Part Exchange and easymover, go to www.taylorwimpey.co.uk/terms. Information is correct at the time of going to print. Please speak to your sales executive for further details.