Wool Gardens CREWKERNE, SOMERSET A stunning range of two, three and four bedroom homes situated in Crewkerne, a picturesque market town surroundedby beautiful countryside.




Contents

Welcome to Wool Gardens



Personalise your home



Included as standard



Our homes



Ways to buy



Take your next step



Welcome to Wool Gardens

Wool Gardens is located in the picturesque market town of Crewkerne and is surrounded by beautiful countryside, perfect for long scenic walks and those looking to get back in touch with nature.

The town centre is located nearby, along with a great selection of local schools, small boutique shops, bars, restaurants, and more to enjoy and make use of.





Excellent transport facilities

The homes at Wool Gardens have all been thoughtfully designed to be in keeping with the local area and are built to maintenance-light, modern standards and to suit a variety of different lifestyles. In addition, the town the development is within, holds excellent transport facilities nearby, with Crewkerne railway station only being a 7-minute walk, with direct connections to Exeter St David's and London Waterloo.



Surrounding countryside







Personalise your home

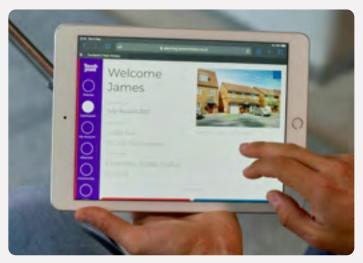
A new Taylor Wimpey home is a blank canvas, ready for you to put your stamp on even before you move in.

You can choose from a range of high quality options for your kitchen, bedroom and bathroom to suit your taste – and all from the comfort of your sofa. We offer dark and light kitchen units and patterned or plain tiles for your bathroom, so whatever your preferred style we've got you covered.

Using our innovative Options Online tool, you can visualise your new home room-by-room and customise each as you go. You can also choose your options with the help of your Sales Executive if you'd prefer.

Our customers have created some fantastic spaces in their homes and you can get inspiration from their choices by following us on Instagram. You can also check out a host of interior design tips on our website.







Options availability is subject to build stage of plots and options won't be available if plots have reached a certain build stage. Please contact the Sales Executive for further information.

Our homes

2 bedroom homes

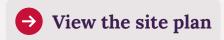


3 bedroom homes



4 bedroom homes







The Canford

2 BEDROOM HOME, TOTAL 689 sq ft



GROUND FLOOR

Lounge/Dining max.

3.98m × 4.73m 13' 1" × 15' 6"

Kitchen

1.85m × 3.02m 6' 1" × 9' 11"



FIRST FLOOR

Bedroom 1

2.95m × 3.09m 9' 8" × 10' 1"

Bedroom 2 max.

3.98m × 2.56m 13' 1" × 8' 5"



Discover more about this home



> View our current availability



The Gosford

3 BEDROOM HOME, TOTAL 866 sq ft



GROUND FLOOR

Lounge max.

3.69m × 4.26m 12' 1" × 14' 0"

Kitchen/Dining

4.72m × 2.87m 15' 6" × 9' 5"



FIRST FLOOR

Bedroom 1 min.

2.96m × 2.83m 9' 9" × 9' 4"

Bedroom 2

2.63m × 3.30m 8' 8" × 10' 10"

Bedroom 3 max.

2.00m × 3.55m 6' 7" × 11' 8"



Discover more about this home



View our current availability



The Easedale

3 BEDROOM HOME, TOTAL 931 sq ft



GROUND FLOOR

Lounge

3.02m × 5.10m 9' 11" × 16' 9"

Kitchen/Dining

2.95m × 5.10m 9' 8" × 16' 9"



FIRST FLOOR

Bedroom 1

3.08m × 3.78m 10' 1" × 12' 5"

Bedroom 2

2.95m × 2.86m 9' 8" × 9' 5"

Bedroom 3

2.95m × 2.15m 9' 8" × 7' 1"



Discover more about this home



> View our current availability



The Huxford

4 BEDROOM HOME, TOTAL 1,156 sq ft



GROUND FLOOR

Lounge

3.63m × 4.66m 11' 11" × 15' 4"

Kitchen/Dining

5.73m × 3.00m 18' 10" × 9' 10"



FIRST FLOOR

Bedroom 1

3.42m × 3.16m 11' 3" × 10' 5"

Bedroom 2

3.23m × 2.84m 10' 7" × 9' 4"

Bedroom 3

2.23m × 3.25m 7' 4" × 10' 8"

Bedroom 4

2.41m × 2.52m 7' 11" × 8' 3"





View our current availability



The Rossdale

4 BEDROOM HOME, TOTAL 1,243 sq ft



GROUND FLOOR

Lounge

3.46m × 6.09m 11' 4" × 20' 0"

Kitchen/Dining max.

11' 9" × 20' 0" 3.58m × 6.09m



FIRST FLOOR

Bedroom 1

3.52m × 3.03m 11' 7" × 9' 11"

Bedroom 2 max.

3.64m × 2.95m 11' 11" × 9' 8"

Bedroom 3

2.51m × 3.05m 8'3" × 10'0"

Bedroom 4 max.

3.54m × 2.25m 11' 7" × 7' 5"



> View development



> View our current availability

*Plot specific windows. The floor plans depict a typical layout of this house type. For exact plot specification, details of external and internal finishes, dimensions and floor plan differences consult your sales executive. All dimensions are + or - 50mm and floor plans are not shown to scale. The kitchen layout and furniture positions are for indicative purposes only. The computer generated image is for illustrative purposes only and it is from an imaginary viewpoint within an open space area. Its purpose is to give a feel for the development, not an accurate description of each property. The illustration shows a typical Taylor Wimpey home of this type, but there are, however, variances from site to site. External materials, finishes, landscaping and the position of garages (where provided) may vary throughout the development. Properties may also be built handed (mirror image). Images may include optional upgrades at an additional cost. Please ask for further details. 69848 TWE / April 2023.



The Manford

4 BEDROOM HOME, TOTAL 1,368 sq ft



GROUND FLOOR

Lounge 3.88m × 4.74m	12' 9" × 15' 7"
Kitchen/Dining 8.11m × 2.88m	26' 7" × 9' 6"
Study 2.10m × 2.65m	6' 11" × 8' 8"



FIRST FLOOR

Bedroom 1 max. 3.88m × 3.71m	12' 9" × 12' 2"
Bedroom 2 max. 4.02m × 3.09m	13' 2" × 10' 1"
Bedroom 3 max. 3.03m × 3.66m	10' 0" × 12' 0"
Bedroom 4 max. 2.75m × 3.92m	9' 0" × 12' 10"



Discover more about this home



> View our current availability

Ways to buy

Everyone knows buying a new home is an exciting time. But it can be a stressful one too, which is why our Sales Executives and Customer Relations managers are there to help every step of the way, from your initial enquiry right through to opening the front door of your new home for the first time.




First time buyer?

Here's how we can help

Existing home owner?

Here's how we can help



Special Offers are subject to Terms and Conditions, and they cannot be combined with other offers/schemes. Please speak to your sales executive for further details.

Take your next step



Find your dream home on our website.



Book an appointment to view our show homes.



Take a virtual tour of our homes from the comfort of your sofa.

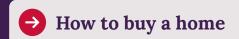


Have your questions answered by calling our sales executives on **01460 948 097.**



Find out how we can get you moving with our buying schemes.











WOOL GARDENS Station Road, Crewkerne, Somerset, TA18 8AJ
CONTACT US ON 01460 948 097

