



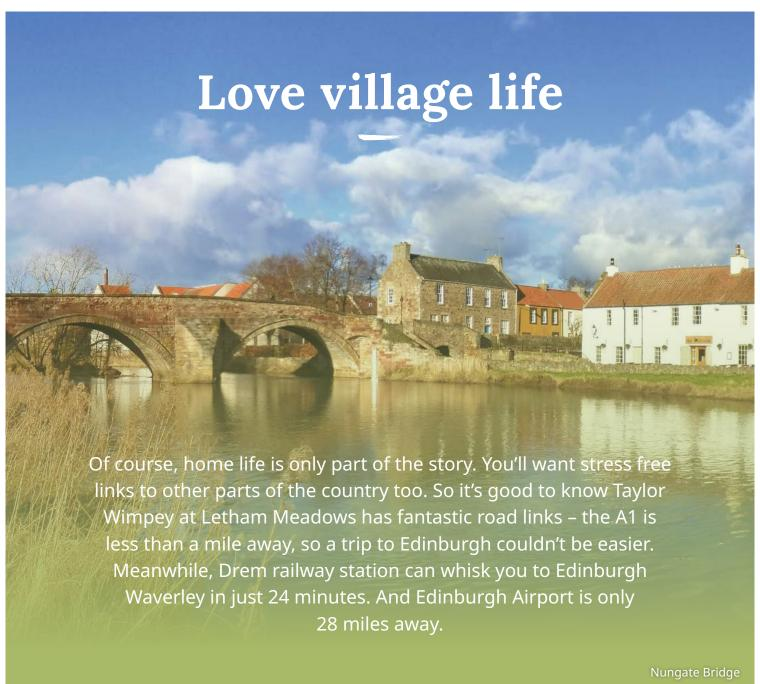
Contents



If you love the rural charm of the countryside yet still need great connections for work, Taylor Wimpey at Letham Meadows is right up your street. The area offers all the sense of community you could ask for, yet Haddington is just a few short miles away.

A charming, historic town on the banks of the River Tyne, Haddington's shops, bars and restaurants strike the perfect balance between East Lothian's peaceful countryside and beautiful coastline.









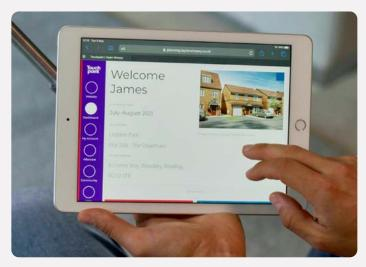
Personalise your home

A new Taylor Wimpey home is a blank canvas, ready for you to put your stamp on even before you move in.

You can choose from a range of high quality options for your kitchen, bedroom and bathroom to suit your taste – and all from the comfort of your sofa. We offer dark and light kitchen units and patterned or plain tiles for your bathroom, so whatever your preferred style we've got you covered.

Using our innovative Options Online tool, you can visualise your new home room-by-room and customise each as you go. You can also choose your options with the help of your Sales Executive if you'd prefer.

Our customers have created some fantastic spaces in their homes and you can get inspiration from their choices by following us on Instagram. You can also check out a host of interior design tips on our website.





Options availability is subject to build stage of plots and options won't be available if plots have reached a certain build stage. Please contact the Sales Executive for further information.

Included as standard

From the external features to the finishing touches, every detail of our homes is designed with our customers in mind.

While you'll have the choice to upgrade some of our standard offerings, all of our houses are fitted with a range of high quality features at no extra cost to you.

You'll find a complete list of all items that come as standard in your house below.



Kitchens

All of our kitchens are fitted with beautiful units and worktops and you can choose your preferred style and colour to create your perfect cooking and entertaining space.

A range of accessories including stylish splashbacks, a stainless steel sink and Zeno Taps, and lighting give your kitchen a clean, contemporary finish. You'll get a modern, energy efficient Zanussi oven with built-in gas hob and integrated hood and extractor fan too.

Utility rooms[†]

Units will be fitted to match your chosen kitchen style, complete with a stainless steel sink and Zeno Taps. If your home has a toilet in the utility room, we'll fit a contemporary white basin and toilet for a sleek finish.



Bathrooms, en suites and shower rooms

Modern white sanitaryware, including toilet, basin and bath with chrome Ideal Standard taps give your main bathroom a clean look. The same sanitaryware is fitted in en suites and shower rooms which also benefit from an Aqualisa shower and glass enclosure.

For a distinct look, we offer a varied range of Porcelanosa ceramic wall tiles for you to choose from to make your bathroom and en suite stand out from the crowd.

Garden[†]

The outside of your home is just as carefully considered as the inside. You'll get a fully turfed front garden and the back garden includes a slabbed area.



All of the specification listed is included in our houses as standard. For the specification included in our apartments, please see the separate apartment specification list. Standard specifications are correct at time of going to print, but are subject to change without notice. Please contact the Sales Executive for further information, † = Where applicable.

Specification of our houses

Kitchens	
'Symphony' kitchen with a selection of doors,worktops and upstands	✓
Singleor 1.5 bowl stainless steel insert sink c/w mixer taps* (House type specific.)	✓
Single oven*	✓
Integrated Pull Out Hood with Filter	✓
Stainless steel splashback	✓
Utility with 'Symphony' base unit and work top choices from our 'Standard Range'	✓
Soft close doors	✓
Bathrooms, en suites, utility and cloakrooms	
White free standing sanitary ware	✓
Chrome mixer tap	✓
3 rows of tiles to bath and splashback to basin (2 rows if tile is portrait)	✓
Thermostatic shower with shower curtain and full height tiling on the shower wall dropping to 3 tiles half way along *Not including Chalmers or Boswell house types (only in properties without en-suite)	✓
Full-height tiling to shower enclosure and splashback to basin in the en suite	✓
Shower tray and 'Roman' Chrome finish glass shower door in the en suite	✓
Central heating/hot water system	
Fully programmable gas central heating providing hot water	✓
White thermostatic controlled radiators	√
Mains pressure hot water system providing plumbing free roof space	√
Cavity wall insulation	√
Loft insulation in line with building regulations	√
Electrical features	
Power points in line with NHBC requirements	✓
TV socket to lounge and bedroom one (if indicated on service layout)	✓
CAT 5E Data Cabling	✓
Master telephone socket to lounge	✓
Light and power socket to garages	✓

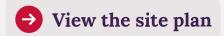
All of the specification listed is included in our houses as standard. For the specification included in our apartments, please see the separate apartment specification list. Standard specifications are correct at time of going to print, but are subject to change without notice. Please contact the Sales Executive for further information.

Specification of our houses

Finishing Touches	
Flat white finish to ceilings	✓
White emulsion to walls	✓
White paint to woodwork	✓
White pre-finished doors with chrome ironmongery	✓
Vinyl floor covering to all wet areas, kitchen, kitchen/diner and utility	*
Half height tiling to walls around bath area (only in all main bathrooms)	*
External Features	
Smooth finish buff concrete slabs to pathways and patios	✓
Front and rear outdoor light with PIR	✓
External tap outside kitchen of property	✓
Security and Safety	
Mains operated smoke detectors supplied in line with Building Regulations	✓
GRP front entrance door with multi-point locking	✓
Double-glazed PVC-U multi-point locking french doors (plot specific)	✓
Double-glazed PVC-U windows with multi-point locking	✓
Gardens, Paths and Drives	
Front garden turfed	✓
Topsoil rotavated rear garden	✓
Fencing at boundary enclosure layout with 1.8m open board fence and 450mm post and rail (divisional)	✓
NHBC 10-year Warranty	
NHBC 10 year Build Mark policy	✓
Taylor Wimpey warranty for 2 years from date of Legal Completion	✓

^{✓ =} Standard features * = Options, upgrades and colour choices are available subject to stage of construction † = Where applicable

Our homes





The Andrew

2 BEDROOM HOME, TOTAL 727 sq ft / 66.5m²



GROUND FLOOR

Kitchen

2.06m × 3.30m 6' 9" × 10' 10"

Living Room/Dining Area

4.02m x 3.54m 13′ 2″ x 11′ 8″

 WC

1.80m x 1.22m 5′ 11″ x 4′ 0″



FIRST FLOOR

Bedroom 1

4.02m x 3.59m 13' 2" x 11' 9"

Bedroom 2 (max)

4.02m x 2.40m 13' 2" x 7' 11"

Bathroom (over bath)

1.77m x 2.10m 5′ 10″ x 6′ 11″



The Barclay

3 BEDROOM HOME, TOTAL 811sq ft / 75.3m²



GROUND FLOOR

Living Room 3.50m x 4.49m	11′ 6″ x 14′ 9″
Kitchen 2.72m x 4.08m	8′ 11″ x 13′ 5″
Bedroom 1 2.95m x 3.14m	9′ 8″ x 10′ 4″
Bedroom 2 2.55m x 3.23m	8′ 4″ x 10′ 7″
Bedroom 3 2.26m x 2.82m	7′ 5″ x 9′ 3″
Bathroom 2.72m x 1.83m	8′ 11″ x 6′ 0″



The Baxter

3 BEDROOM HOME, TOTAL 818 sq ft / 76m²



GROUND FLOOR

Kitchen (max)

2.39m x 2.77m 7′ 10″ x 9′ 1″

Living Room/Dining Area (max)

4.58m x 4.10m 15′ 0″ x 13′ 5″

WC

2.39m x 1.17m 7′ 10″ x 3′ 10″



FIRST FLOOR

Bedroom 1 (max)

4.58m x 3.64m 15′ 0″ x 11′ 11″

Bedroom 2 (max)

2.59m x 3.33m 8' 6" x 10' 11"

Bedroom 3 (max)

1.92m x 3.33m 6' 4" x 10' 11"

Bathroom (over bath)

1.81m x 2.00m 5′ 11″ x 6′ 7″



The Blair

3 BEDROOM HOME, TOTAL 915 sq ft / $85m^2$



GROUND FLOOR

 Kitchen/Dining Area (max)

 5.10m x 2.77m
 16′ 9″ x 9′ 1″

 Living Room
 3.18m x 4.10m
 10′ 5″ x 13′ 5″

 WC
 2.22m x 1.17m
 7′ 3″ x 3′ 10″



FIRST FLOOR

Bedroom 1 (max) 4.01m x 3.64m	13′ 2″ x 11′ 11″
Bedroom 2 (max) 2.88m x 3.33m	9′ 6″ x 10′ 11″
Bedroom 3 2.19m x 3.33m	7′ 2″ x 10′ 11″
Bathroom (over bath) 1.81m x 2.00m	5′ 11″ x 6′ 7″
En suite (over shower) 1.73m x 2.02m	5′ 8″ x 6′ 8″



The Boswell

3 BEDROOM HOME, TOTAL 859SQ FT / 79.9M²



GROUND FLOOR

Kitchen/Dining Area

111101101111111111111111111111111111111	
4.58m x 2.98m	15′ 0″ x 9′ 9″
Living Room	
4.63m x 3.17m	15′ 2″ x 10′ 5″
WC	
1.82m x 1.10m	6′ 0″ x 3′ 7″



FIRST FLOOR

Bedroom 1 3.33m x 3.21m	10′ 11″ x 10′ 6″
Bedroom 2 2.61m x 3.03m	8′ 7″ x 9′ 11″
Bedroom 3 1.94m x 3.03m	6′ 4″ x 9′ 11″
Bathroom 1.83m x 1.99m	6′ 0″ x 6′ 6″
En suite 1.83m x 2.43m	6′ 0″ x 8′ 0″



The Chalmers

3 BEDROOM HOME, TOTAL 1015sq ft / 94.3m²



GROUND FLOOR

Kitchen (max)

2.68m x 3.56m 8' 10" x 11' 8"

Living Room/Dining Area

3.87m x 5.47m 12′ 9″ x 18′ 0″

WC (max)

1.73m x 2.13m 5′ 8″ x 7′ 0″



FIRST FLOOR

Bedroom 1

3.55m x 3.65m 11′ 8″ x 12′ 0″ **Bedroom 2**3.04m x 3.65m 10′ 0″ x 12′ 0″ **Bedroom 3** (max)
3.76m x 3.05m 12′ 4″ x 10′ 0″ **Bathroom** (over bath)
2.83m x 2.03m 9′ 4″ x 6′ 8″ **En suite** (over shower)

2.44m x 1.84m 8' 0" x 6' 1"



The Douglas

4 BEDROOM HOME, TOTAL 1117sq ft / 103.7m²



GROUND FLOOR

9′ 9″ x 11′ 10″
441511441611
11′ 5″ x 14′ 6″
8' 4" x 10' 4"
6′ 2″ x 4′ 1″



FIRST FLOOR

Bedroom 1 2.76m × 3.45m	9′ 1″ × 11′ 4″
Bedroom 2 (max) 2.83m × 3.72m	9′ 3″ × 12′ 3″
Bedroom 3 (max) 3.66m × 2.36m	12′ 0″ × 7′ 9″
Bedroom 4 (max) 3.04m × 3.19m	10' 0" × 10' 6"
Bathroom 2.54m × 1.60m	8′ 3″ × 5′ 3″
En suite (over shower) 2.08m × 1.65m	6′ 10″ × 5′ 4″



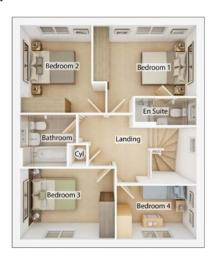
The Drummond

4 BEDROOM HOME, TOTAL 1205sq ft / 111.9m²



GROUND FLOOR

Kitchen 3.07m x 3.80m	10′ 1″ x 12′ 6″
Living Room 3.44m x 4.99m	11′ 3″ x 16′ 4″
Dining Room 3.72m x 3.11m	12′ 2″ x 10′ 3″
WC 1.86m x 1.16m	6′ 1″ x 3′ 10″



FIRST FLOOR

Bedroom 1 3.97m x 2.72m	13′ 0″ x 8′ 11″
Bedroom 2 2.74m x 3.36m	9′ 0″ x 11′ 0″
Bedroom 3 3.65m x 2.72m	12′ 0″ x 8′ 11″
Bedroom 4 3.07m x 2.06m	10′ 1″ x 6′ 9″
Bathroom 2.15m x 2.02m	7′ 1″ × 6′ 7″
En suite 2.36m x 1.05m	7′ 9″ x 3′ 5″



The Fraser

4 BEDROOM HOME, TOTAL 1271sq ft / 118.1m²



GROUND FLOOR

Kitchen/Dining Area

8.02m × 2.66m 26' 4" × 8' 9

Living Room
3.17m × 5.24m 10' 5" × 17' 2"

WC
2.03m × 1.10m 6' 8" × 3' 6"



FIRST FLOOR

Bedroom 1 4.28m × 3.09m	14' 0" × 10' 1"
Bedroom 2 3.18m × 3.58m	10′ 5″ × 11′ 9″
Bedroom 3 3.68m × 2.89m	12′ 1″ × 9′ 6″
Bedroom 4 2.58m × 2.79m	8′ 5″ × 9′ 2″
Bathroom 2.58m × 2.20m	8′ 5″ × 7′ 3″
En suite 2.43m × 1.58m	8′ 0″ × 5′ 2″



The Geddes

4 BEDROOM HOME, TOTAL 1348sq ft / 125.2m²



GROUND FLOOR

Kitchen/Dining Area

8.27m × 2.80m	27' 2" × 9' 2"
Living Room	
3.16m × 5.34m	10′ 5″ × 17′ 6″
WC	
2.54m × 1.14m	8′ 4″ × 3′ 9″



FIRST FLOOR

Bedroom 1 (max) 3.78m × 3.89m	12′ 5″ × 13′ 1″
Bedroom 2 (max) 4.39m × 2.88m	14′ 5″ × 9′ 6″
Bedroom 3 2.65m × 3.48m	8′ 8″ × 11′ 5″
Bedroom 4 3.19m × 2.89m	10' 6" × 9' 6"
Bathroom (max) 2.25m × 2.34m	7′ 5″ × 7′ 8″
En suite 1 (over shower) 2.10m × 1.81m	6′ 11 × 5′ 11
En suite 2 (over shower) 2.65m × 1.73m	8′ 8″ × 5′ 8″



The Hume

4 BEDROOM HOME, TOTAL 1427sq ft / 132.7m²



GROUND FLOOR

Kitchen/Breakfast A	rea
3.95m x 3.54m	13′ 0″ x 11′ 7″
Living Room (max) 4.28m x 4.15m	14′ 1″ x 13′ 8″
Dining Room	
3.04m x 3.63m	10' 0" x 11' 11"
Study 2.81m x 3.12m	9′ 3″ x 10′ 3″
wc 1.12m x 2.15m	3′ 8″ x 7′ 1″



CT	RST	E I	0) D

Bedroom 1 3.50m x 4.30m	11′ 6″ x 14′ 1″
Bedroom 2 4.04m x 3.53m	13′ 3″ x 11′ 7″
Bedroom 3 3.08m x 2.92m	10′ 1″ x 9′ 7″
Bedroom 4 3.05m x 2.73m	10′ 0″ x 9′ 0″
Bathroom 1.95m x 2.10m	6′ 5″ x 6′ 11″
En suite 1 1.66m x 2.48m	5′ 5″ x 8′ 2″
En suite 2 1.93m x 2.38m	6′ 4″ x 7′ 10″



The Maxwell

4 BEDROOM HOME, TOTAL 1475sq ft / 137m²



GROUND FLOOR

Kitchen/Dining Are	ea
8.69m x 3.07m	28′ 6″ x 10′ 1″
Living Room	
4.20m x 4.44m	13′ 9″ x 14′ 7″
WC	
1.78m x 1.12m	5′ 11″ x 3′ 7″
Utility	
1.82m x 2.14m	6′ 0″ x 7′ 2″



FIDCT	FLOOR
111/21	LOOK

Bedroom 1 (max) 4.20m × 4.49m	13′ 9″ × 14′ 9″
Bedroom 2 (max) 3.39m × 3.39m	11′ 1″ × 11′ 1″
Bedroom 3 3.26m × 3.10m	10' 8" × 10' 2"
Bedroom 4 (max) 3.09m × 3.77m	10′ 2″ × 12′ 5″
Bathroom (over bath) 2.20m × 3.10m	7′ 3″ × 10′ 2″
En suite (inc. shower) 1.64m × 2.72m	5′ 5″ × 8′ 11″



The Stewart

4 BEDROOM HOME, TOTAL 1629SQ FT / 151.4M²



GROUND FLOOR

Kitchen	
3.93m × 3.90m	12' 11" × 12' 10"
Living Room 4.87m × 3.90m	16' 0" × 12' 10"
Dining Room 3.41m × 2.88m	11' 2" × 9' 5"
Utility ^(max) 2.83m × 2.09m	9′ 4″ × 6′ 11″
WC 2.83m × 1.16m	9′ 4″ × 3′ 10″



FIRST FLOOR

Bedroom 1 3.95m × 3.96m	13′ 0″ × 13′ 0″
Bedroom 2 (max)	40/0" 44/6"
3.95m × 3.50m	13′ 0″ × 11′ 6″
Bedroom 3 (max) 3.59m × 3.95m	11′ 10″ × 13′ 0″
Bedroom 4	
3.41m × 2.88m	11′ 2″ × 9′ 5″
Bathroom (over bath & sh	ower)
3.59m × 1.91m	11′ 0″ × 6′ 3″
En suite 1 (over shower)	
2.51m × 1.52m	8′ 3″ × 5′ 0″
En suite 2 (over shower)	
1.84m × 2.16m	6′ 1″ × 7′ 1″



The Wallace

5 BEDROOM HOME, TOTAL 1704sq ft / 158.3m²



GROUND FLOOR

Kitchen/Dining Area	
5.86m x 3.41m	19′ 3″ x 11′ 2″
Living Room 3.86m x 5.06m	12′ 8″ x 16′ 7″
Dining Room 2.86m x 3.41m	9′ 5″ x 11′ 2″
Utility 1.75m x 2.21m	5′ 9″ x 7′ 3″
WC 1.13m x 2.14m	3′ 8″ x 7′ 0″




FIRST FLOOR

Bedroom 1	
3.86m x 3.95m	12′ 8″ x 13′ 0″
Bedroom 2 (max)	
3.86m × 4.32m	12′ 8″ × 14′ 2″
Bedroom 3 (max)	
3.85m × 3.34m	12′ 8″ × 11′ 0″
Bedroom 4 (max)	
3.86m × 2.86m	12′ 8″ × 9′ 5″
Bedroom 5	
2.75m × 2.45m	9′0″×8′1″
Bathroom (over bath & sh	ower)
Batilioolii	o,
2.74m × 2.14m	9′ 0″ × 7′ 0″
2.74m × 2.14m	
2.74m × 2.14m En suite 1 (over shower)	9′ 0″ × 7′ 0″
2.74m × 2.14m En suite 1 (over shower) 2.61m × 1.58m	9′ 0″ × 7′ 0″

Ways to buy

Everyone knows buying a new home is an exciting time. But it can be a stressful one too, which is why our Sales Executives and Customer Relations Managers are there to help every step of the way, from your initial enquiry right through to opening the front door of your new home for the first time.





Special Offers are subject to Terms and Conditions, and they cannot be combined with other offers/schemes. Please speak to your sales executive for further details.

Take your next step



Find your dream home on our website.



Book an appointment to view our show homes.



Take a virtual tour of our homes from the comfort of your sofa.



Have your questions answered by calling our Sales Executives on **01620 670 292.**



Find out how we can get you moving with our buying schemes.







LETHAM MEADOWS Off Davids Way, Haddington, East Lothian EH41 3DY

CONTACT US ON 01620 670 292

