

ΗН

CORBY, NORTHAMPTONSHIRE

A beautiful collection of one, two, three, four and five bedroom new homes on the outskirts of Corby in Northamptonshire.



# **Contents**

# Welcome to Weldon Manor

Situated in North Northamptonshire, Weldon Manor is found just outside the charming town of Corby.

The development is surrounded by plenty of green open space.

Each home has been designed to suit a variety of needs, with modern designs and thoughtful layouts.





## The perfect location







# Personalise your home

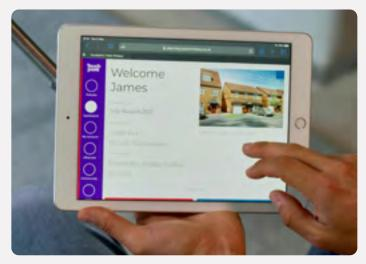
A new Taylor Wimpey home is a blank canvas, ready for you to put your stamp on even before you move in.

You can choose from a range of high quality options for your kitchen, bedroom and bathroom to suit your taste – and all from the comfort of your sofa. We offer dark and light kitchen units and patterned or plain tiles for your bathroom, so whatever your preferred style we've got you covered.

Using our innovative Options Online tool, you can visualise your new home room-by-room and customise each as you go. You can also choose your options with the help of your Sales Executive if you'd prefer.

Our customers have created some fantastic spaces in their homes and you can get inspiration from their choices by following us on Instagram. You can also check out a host of interior design tips on our website.







Options availability is subject to build stage of plots and options won't be available if plots have reached a certain build stage. Please contact the Sales Executive for further information.

## Included as standard

From the external features to the finishing touches, every detail of our homes is designed with our customers in mind.

While you'll have the choice to upgrade some of our standard offerings, all of our houses are fitted with a range of high quality features at no extra cost to you.

You'll find a complete list of all items that come as standard in your house below.



#### **Kitchens**

All of our kitchens are fitted with beautiful units and worktops and you can choose your preferred style and colour to create your perfect cooking and entertaining space.

A range of accessories including stylish splashbacks, a stainless steel sink and Zeno Taps, and lighting gives your kitchen a clean, contemporary finish. You'll get a modern, energy efficient Zanussi oven with built-in gas hob and integrated hood and extractor fan too.

#### Utility rooms<sup>†</sup>

Units will be fitted to match your chosen kitchen style, complete with a stainless steel sink and Zeno Taps. If your home has a toilet in the utility room, we'll fit a contemporary white basin and toilet for a sleek finish.



#### Bathrooms, en suites and shower rooms

Modern white sanitaryware, including toilet, basin and bath with chrome Ideal Standard taps give your main bathroom a clean look. The same sanitaryware is fitted in en suites and shower rooms which also benefit from an Aqualisa shower and glass enclosure.

For a distinct look, we offer a varied range of Porcelanosa ceramic wall tiles for you to choose from to make your bathroom and en suite stand out from the crowd.

#### Garden<sup>†</sup>

The outside of your home is just as carefully considered as the inside. You'll get a fully turfed and landscaped front garden – including plants. The back garden includes a slabbed area and your privacy is protected by a garden fence.



All of the specification listed is included in our houses as standard. For the specification included in our apartments, please see the separate apartment specification list. Standard specifications are correct at time of going to print, but are subject to change without notice. Please contact the Sales Executive for further information, † = Where applicable.

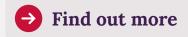
# Specification of our houses

Kitchen							
Fitted kitchen with choice of door fronts	✓						
Choice of laminate worktops	✓						
Sink unit liner							
Stainless steel 1½ bowl sink and drainer with mixer tap							
Oven							
Integrated gas hob							
Integrated cooker hood							
Plumbing for washing machine	✓						
Plumbing for dishwasher*	✓						
Space for fridge freezer	✓						
Bathrooms, En suites & Cloakrooms							
Chrome taps and fittings	✓						
Porcelenosa tiling <sup>†</sup>							
Modern white sanitary ware							
Central Heating / Hot Water System							
Fully programmable gas central heating providing hot water	✓						
White thermostatic controlled radiators	✓						
Cavity wall insulation	✓						
Loft insulation in line with building regulations							
Electrical features							
White power points in line with NHBC requirements	✓						
TV socket to lounge and master bedroom (if indicated on working drawings)	✓						
Master telephone socket							
Extractor fans (as indicated on working drawings)							
Mains doorbell							
PIR coach lamp to front of property							
Wiring only to rear light							
Cat 5 cabling to BT point							
USB charger point to kitchen	✓						

<sup>✓ =</sup> Standard features \* = Options, upgrades and colour choices are available subject to stage of construction † = Where applicable

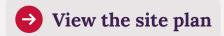
# Specification of our houses

Windows, Doors & Joinery					
PVCu window frames and French doors	✓				
Multi Point locking doors	✓				
Low maintenance PVCu fascias and soffits					
Utility Room (where shown on floorplans)					
Stainless steel single bowl sink and drainer with mixer tap	✓				
Finishing touches					
White emulsion to walls and ceilings	✓				
White gloss paint to woodwork (except doors)	✓				
White Newark Door with chrome ironmongery					
White loft hatch	✓				
External					
Front entrance path <sup>†</sup>	✓				
Driveways finished as working drawing	✓				
Fencing/boundary wall (as per drawings)	✓				
External tap					
Door numbers	✓				
Security and safety					
Mains operated smoke detectors supplied in line with building regulations	✓				
CO <sup>2</sup> monitor (where boiler or gas appliance)	✓				
Gardens, paths and drives					
Front garden turfed or shrubbed (weather permitting) <sup>†</sup>	✓				
1.8m fencing to rear garden					
Turf to rear garden					
Warranties					
NHBC 10 year Build Mark policy					
Taylor Wimpey warranty for 2 years from date of legal completion					



✓ = Standard features \* = Options, upgrades and colour choices are available subject to stage of construction † = Where applicable

# Our homes





## The Gretton

1 BEDROOM HOME, TOTAL 590 sq ft



#### **GROUND FLOOR**

Kitchen max.

2.91m × 2.10m 9' 7" × 6' 11"

Dining/Lounge

5.03m × 3.30m 16' 6" × 10' 10"



#### FIRST FLOOR

Bedroom 1 max.

5.03m × 3.76m 16' 6" × 12' 4"







## The Gilldale

2 BEDROOM HOME, TOTAL 725 sq ft





#### **GROUND FLOOR**

#### FIRST FLOOR

Kitchen/Lounge

3.85m × 6.08m 12' 8" × 19' 11"

Bedroom 1 min.

3.91m × 3.79m 12' 10" × 12' 5"

Bedroom 2 min.

2.69m × 3.79m 8' 10" × 12' 5"







## The Braxton

3 BEDROOM HOME, TOTAL 1,070 sq ft







#### **GROUND FLOOR**

**Lounge** max.

3.19m × 4.19m 10' 6" × 13' 9"

**Kitchen/Dining** max.

4.25m × 3.43m 14' 0" × 11' 3"

#### FIRST FLOOR

Bedroom 2 max.

4.25m × 2.82m 14' 0" × 9' 3"

**Bedroom 3** 

2.15m × 3.59m 7' 1" × 11' 10"

#### SECOND FLOOR

Bedroom 1 max.

3.13m × 6.64m 10' 4" × 21' 10"



### Discover more about this home



### View our current availability

\*Plot specific windows. \*\*Optional door. † Window styles may vary. The floor plans depict a typical layout of this house type. For exact plot specification, details of external and internal finishes, dimensions and floor plan differences consult your sales executive. All dimensions are + or - 50mm and floor plans are not shown to scale. The kitchen layout and furniture positions are for indicative purposes only. The computer generated image is for illustrative purposes only and it is from an imaginary viewpoint within an open space area. Its purpose is to give a feel for the development, not an accurate description of each property. The illustration shows a typical Taylor Wimpey home of this type, but there are, however, variances from site to site. External materials, finishes, landscaping and the position of garages (where provided) may vary throughout the development. Properties may also be built handed (mirror image). Images may include optional upgrades at an additional cost. Please ask for further details. 72096 TWEM / April 2023



# The Kingdale

3 BEDROOM HOME, TOTAL 1,024 sq ft





#### **GROUND FLOOR**

Lounge

3.07 × 5.41m 10' 1" × 17' 9"

Kitchen/Dining max.

3.35m × 5.41m 11' 0" × 17' 9"

#### FIRST FLOOR

Bedroom 1

3.09m × 4.14m 10' 2" × 13' 7"

Bedroom 2 max.

3.32m × 2.95m 10' 11" × 9' 8"

**Bedroom 3** 

3.41m × 2.37m 11' 2" × 7' 9"







# The Byford

3 BEDROOM HOME, TOTAL 958 sq ft



#### **GROUND FLOOR**

**Lounge** max.

3.98m × 4.24m 13' 1" × 13' 11"

Kitchen/Dining

5.06m × 2.87m 16' 7" × 9' 5"



#### FIRST FLOOR

Bedroom 1 max.

3.98m × 3.00m 13' 1" × 9' 10"

Bedroom 2 max.

2.82m × 3.46m 9' 3" × 11' 4"

**Bedroom 3** 

2.15m × 3.91m 7' 1" × 12' 10"







# The Waysdale

4 BEDROOM HOME, TOTAL 1,525 sq ft



#### **GROUND FLOOR**

<b>Lounge</b> 4.47m × 4.62m	14' 8" × 15' 2"
<b>Kitchen/Family</b> 3.50m × 6.82m	11' 6" × 22' 5"
<b>Dining</b> 3.05m × 2.89m	10' 0" × 9' 6"



#### FIRST FLOOR

<b>Bedroom 1</b> 3.50m × 3.77m	11' 6" × 12' 5"
<b>Bedroom 2</b> max. 2.95m × 4.62m	9' 8" × 15' 2
<b>Bedroom 3</b> 3.05m × 2.89m	10' 0" × 9' 6"
<b>Bedroom 4</b> max. 2.78m × 3.54m	9' 2" × 11' 8"







## The Trusdale

4 BEDROOM HOME, TOTAL 1,226 sq ft





#### **GROUND FLOOR**

Lounge

3.46m × 6.09m 11' 4" × 20' 0"

Kitchen/Dining max.

3.58m × 6.09m 11' 9" × 20' 0"

#### FIRST FLOOR

Bedroom 1 max.

3.52m × 3.74m 11' 7" × 12' 4"

Bedroom 2 max.

3.64m × 2.95m 11' 11" × 9' 8"

Bedroom 3

2.51m × 3.05m 8' 3" × 10' 0"

Bedroom 4 max.

3.54m × 2.25m 11' 7" × 7' 5"



### Discover more about this home



### View our current availability

\*Plot specific windows. \*\*Optional door. † Window styles may vary. The floor plans depict a typical layout of this house type. For exact plot specification, details of external and internal finishes, dimensions and floor plan differences consult your sales executive. All dimensions are + or - 50mm and floor plans are not shown to scale. The kitchen layout and furniture positions are for indicative purposes only. The computer generated image is for illustrative purposes only and it is from an imaginary viewpoint within an open space area. Its purpose is to give a feel for the development, not an accurate description of each property. The illustration shows a typical Taylor Wimpey home of this type, but there are, however, variances from site to site. External materials, finishes, landscaping and the position of garages (where provided) may vary throughout the development. Properties may also be built handed (mirror image). Images may include optional upgrades at an additional cost. Please ask for further details. 72096 TWEM / April 2023



## The Lanford

4 BEDROOM HOME, TOTAL 1,235 sq ft



## GROUND FLOOR



#### FIRST FLOOR

Bedroom 1 max. 3.31m × 4.16m 10' 10" × 13' 8" Bedroom 2 max. 2.69m × 3.51m 8' 10" × 11' 6" Bedroom 3 max. 2.84m × 3.27m 9' 4" × 10' 9" Bedroom 4 max. 3.10m × 2.62m 10' 2" × 8' 7"







## The Manford

4 BEDROOM HOME, TOTAL 1,368 sq ft



#### **GROUND FLOOR**

CKOOND I LOOK							
12' 9" × 15' 7"							
26' 7" × 9' 6"							
6' 11" × 8' 8"							



#### FIRST FLOOR

<b>Bedroom 1</b> max. 3.88m × 3.71m	12' 9" × 12' 2"
<b>Bedroom 2</b> max 3.09m × 4.02m	10' 2" × 13' 2"
<b>Bedroom 3</b> max 3.03m × 3.66m	10' 0" × 12' 0"
<b>Bedroom 4</b> max 2.75m × 3.97m	9' 0" × 13' 0"



### Discover more about this home





## The Coltham

4 BEDROOM HOME, TOTAL 1,241 sq ft



#### **GROUND FLOOR**

Lounge max.

3.84m × 4.53m 12' 7" × 14' 11"

Kitchen/Dining

5.39m × 2.86m 17' 8" × 9' 5"



#### FIRST FLOOR

Bedroom 1 max.

3.84m × 3.10m 12' 7" × 10' 2"

**Bedroom 2** 

3.66m × 3.15m 12' 0" × 10' 4"

Bedroom 3

3.33m × 3.40m 10' 11" × 11' 2"

**Bedroom 4** 

2.58m × 2.88m 8' 6" × 9' 6"







## The Marford

4 BEDROOM HOME, TOTAL 1,546 sq ft



#### **GROUND FLOOR**

Laure	
<b>Lounge</b> 4.76m × 3.91m	15' 8" × 12' 10"
Family Room 3.26m × 3.91m	10' 8" × 12' 10"
<b>Kitchen</b> 3.32m × 4.79m	10' 11" × 15' 9"
<b>Dining/Study</b> 2.66m × 3.04m	8' 9" × 10' 0"





#### FIRST FLOOR

<b>Bedroom 1</b> max. 3.64m × 4.91m	12' 0" × 16' 2"				
<b>Bedroom 2</b> max. 3.32m × 4.00m	10' 11" × 13' 2"				
<b>Bedroom 3</b> max. 3.23m × 4.72m	10' 7" × 15' 6"				
<b>Bedroom 4</b> 2.55m × 3.80m	8' 4" × 12' 6"				



### > View our current availability

\*Plot specific windows. \*\*Optional door. † Window styles may vary. The floor plans depict a typical layout of this house type. For exact plot specification, details of external and internal finishes, dimensions and floor plan differences consult your sales executive. All dimensions are + or - 50mm and floor plans are not shown to scale. The kitchen layout and furniture positions are for indicative purposes only. The computer generated image is for illustrative purposes only and it is from an imaginary viewpoint within an open space area. Its purpose is to give a feel for the development, not an accurate description of each property. The illustration shows a typical Taylor Wimpey home of this type, but there are, however, variances from site to site. External materials, finishes, landscaping and the position of garages (where provided) may vary throughout the development. Properties may also be built handed (mirror image). Images may include optional upgrades at an additional cost. Please ask for further details. 72096 TWEM / April 2023



## The Midford

4 BEDROOM HOME, TOTAL 1,153 sq ft



#### **GROUND FLOOR**

Lounge

3.62m × 4.37m 11' 11" × 14' 4"

Kitchen/Dining

5.71m × 3.38m 18' 9" × 11' 1"



#### FIRST FLOOR

**Bedroom 1** 

3.27m × 3.61m 10' 9" × 11' 10"

**Bedroom 2** 

2.81m × 3.53m 9' 3" × 11' 7"

Bedroom 3 min.

2.81m × 2.52m 9' 3" × 8' 3"

**Bedroom 4** 

2.35m × 2.23m 7' 9" × 7' 4"



### Discover more about this home



### View our current availability

\*Plot specific windows. \*\*Optional door. † Window styles may vary. The floor plans depict a typical layout of this house type. For exact plot specification, details of external and internal finishes, dimensions and floor plan differences consult your sales executive. All dimensions are + or - 50mm and floor plans are not shown to scale. The kitchen layout and furniture positions are for indicative purposes only. The computer generated image is for illustrative purposes only and it is from an imaginary viewpoint within an open space area. Its purpose is to give a feel for the development, not an accurate description of each property. The illustration shows a typical Taylor Wimpey home of this type, but there are, however, variances from site to site. External materials, finishes, landscaping and the position of garages (where provided) may vary throughout the development. Properties may also be built handed (mirror image). Images may include optional upgrades at an additional cost. Please ask for further details. 72096 TWEM / April 2023



## The Garrton

5 BEDROOM HOME, TOTAL 1,803 sq ft







5	ĸ	U	U	N	D	)	- L	_U	O	K

Lounge

3.34m × 4.74m 11' 0" × 15' 7"

Kitchen/Dining min.

8.34m × 2.83m 27' 4" × 9' 4"

Study

2.73m × 2.31m 9' 0" × 7' 7"

#### FIRST FLOOR

**Bedroom 1** 

3.34m × 3.98m 11' 0" × 13' 1"

**Bedroom 4** 

2.75m × 3.62m 9' 0" × 11' 11"

**Bedroom 5** 

2.54m × 2.98m 8' 4" × 9' 9"

#### SECOND FLOOR

**Bedroom 2** 

3.36m × 4.66m 11' 1" × 15' 1"

Bedroom 3

3.65m × 2.84m 12' 0" × 9' 4"



### Discover more about this home




# Ways to buy

Everyone knows buying a new home is an exciting time. But it can be a stressful one too, which is why our Sales Executives and Customer Relations managers are there to help every step of the way, from your initial enquiry right through to opening the front door of your new home for the first time.



First time buyer?

Existing home owner?



Special Offers are subject to Terms and Conditions, and they cannot be combined with other offers/schemes. Please speak to your sales executive for further details.

# Take your next step



Find your dream home on our website.



Book an appointment to view our show homes.



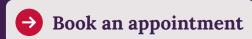
Take a virtual tour of our homes from the comfort of your sofa.

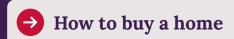


Have your questions answered by calling our sales executives on **01536 211 096.** 



Find out how we can get you moving with our buying schemes.











#### **WELDON MANOR AT PRIORS HALL PARK**

Land of Stamford Road, Corby, NN17 3JR

**CONTACT US ON 01536 211 096** 



Taylor Wimpey in their efforts to improve designs reserve the right to alter site plans, floor plans, elevations and specifications without notice. All lifestyle and location imagery used within this brochure is indicative only. Taylor Wimpey houses are sold freehold and apartments are sold leasehold. Please see the development page on our website for further details. For terms and conditions on our schemes and incentives including Help to Buy, Part Exchange and easymover, go to www.taylorwimpey.co.uk/terms. Information is correct at the time of going to print. Please speak to your sales executive for further details.