Shared Ownership



CAVALIER COURT

AT CHATHAM WATERS

1 & 2 Bedroom Apartments and 3 Bedroom Townhouses

Minerva Place



CHATHAM WATERS

Contents

About Cavalier Court	06
Shops & Restaurants	08
Outdoor Space	10
Local Area	12
Travel	14
Siteplan	16
Floorplans	18
Specifications	40
Home Buying Guide	42
Shared Ownership FAQs	44
About Legal & General	48
How to Find Us	50

Welcome to

Cavalier Court

Situated off the Medway Waterfront Peninsula, Cavalier Court brings an exciting new community to Gillingham, a town well known for its rich maritime history.

With a vast range of nearby amenities available and well placed for commuting, Cavalier Court is the perfect place to call home.

This beautiful collection of 1 & 2 bedroom apartments and 3 bedroom townhouses are available with Shared Ownership.

NED

04

A new community off the River Medway



Computer generated image of Cavalier Court is indicative only









Your new home

With stylish interiors, finished to high specifications, open plan layouts offer flexibility which is ideal for modern living. Enjoy an abundance of natural light that floods each room through large windows, making your home feel warm and inviting.

Many of the apartments offer balconies, allowing you to unwind in privacy. Meanwhile, the townhouses offer the luxury of an open-plan kitchen, and living rooms that seamlessly connect to a private garden, ideal for indoor/outdoor living during the warmer months.



New horizons

Cavalier Court is part of a wider regeneration across the Medway, which is seeing a significant investment in enhancing local areas and providing better places to live, work and enjoy.

The homes here will benefit from a beautiful new waterfront boulevard, perfect for a walk or jog along the water's edge, as well as a newly landscaped residential park area which is central to the development.

You will be within a few minutes' walk of The Mast & Rigging pub and restaurant, an Asda Superstore and other amenities. There is also a wide range of local shops, schools, restaurants and outdoor spaces nearby.

Experience the best of modern living in our thoughtfully designed apartments and townhouses.

The communal gardens offer the ideal place for meeting your neighbours, or socialising with friends or family, while secluded spots along the flower planting offer the perfect retreat for those seeking peace and quiet.



CAVALIER COURT

Shop *local*

Asda Gillingham **Pier Superstore**

↑ 1 min walk | 0.4 miles

For ultimate convenience, your local Asda Superstore is just a stone's throw away. From groceries, household essentials, clothing and more, you'll find a selection of products at competitive prices.

Shop till you drop with a wide range of nearby options, equipped with all the essentials for everyday living.

Dockside **Shopping Centre**

🚘 5 min drive | 1.2 miles

Located next to the marina and built within the frame of a Grade II listed building, Dockside Shopping Centre is home to an Odeon cinema and over 40 retailers.



The Pentagon Shopping Centre

🔁 7 min drive | 2.1 miles

Indulge in retail therapy with over 70 high street favourites at The Pentagon Shopping Centre. Discover a diverse range of stores, then treat yourself to a bite to eat or relax with a cup of coffee.



Bluewater Shopping Centre

🚘 21 min drive | 15.4 miles

Bluewater offers a selection of over 300 high street and designer brand stores, nestled in a modern environment. Grab a bite to eat in one of the 40 cafés and restaurants and sit back and relax in the 17-screen cinema.





Eat local

The Mast & Rigging

🕺 1 min walk | 0.3 miles

At this nautical-themed pub you can enjoy a selection of great drinks and delicious pub food. Relax in the beer garden and choose from a selection of handcrafted pizzas, sizzling grills and refreshing drinks - there is something for everyone.



Pier Five Bar & Kitchen

🚘 5 min drive | 1 mile

Pier Five is a vibrant waterside destination, catering to beer and food enthusiasts. Indulge in a gourmet burger, superfood salad, or oven-baked pizza while satisfying your thirst with a choice of hand-crafted beers, lagers, and craft cocktails.



Whether you're looking for an authentic dish, sweet treat or classic pub grub, there's something for everyone nearby.

Ship & Trades

🚘 5 min drive | 1 mile

Boasting a beautiful marina setting, this contemporary bar, restaurant and hotel offers panoramic views across the River Medway. With modern interiors, unique wines and local cask ales, the Ship & Trades truly is a special place to dine.



The Pumproom @ **Copper Rivet Distillery**

🚘 5 min drive | 1.4 miles

Serving dishes from around the world, The Pumproom offers a contemporary twist on much-loved classic dishes using seasonal produce. Known for their curated wines and signature cocktails, quirky eating and dining experience.



CAVALIER COURT

Outdoor space

Relax and roam through a range of open green spaces, all within easy reach of your new home.



Hillyfields Community Park

🛋 4 min drive | 🖈 14 min walk | 🏍 6 min cycle

Close to the centre of Chatham, Hillyfields is popular amongst locals and is known for its children's play areas, open grassland and wooded orchard. This large open space is an ideal place for ball games, dog walking, jogging and summertime picnics.

Schools and nurseries

Discover educational opportunities catering to children of all ages, providing quality education in nurturing environments.

Nursery Schools

Busy Bees at Gillingham Brompton

Poppins Pre-School

🚘 4 min drive | 1.4 miles Ofsted: Outstanding

🚘 5 min drive | 1.2 miles

Ofsted: Good

Great Lines Heritage Park

🛋 6 min drive | 🖈 20 min walk | 🏍 8 min cycle

Whether you're after walking routes, cycle paths or wildflower areas, Great Lines Heritage Park boasts spectacular views of The Medway and is the perfect place to escape to from the busyness of everyday life.



Primary Schools

Burnt Oak Primary School Saxon Way **Primary School**

Ofsted: Good

🚘 4 min drive | 1.0 mile

Waterfront UTC

★ 2 min walk | 469 ft

Ofsted: Good

Ofsted: Good

🚘 4 min drive | 0.5 miles

Secondary Schools

The Robert Napier School

🚘 9 min drive | 2.0 miles

Ofsted: Good



Riverside Country Park

🛱 7 min drive | 🖈 46 min walk | 🏍 13 min cycle

An idyllic escape covering 100 hectares along the Medway Estuary, Riverside Country Park is renowned for its beauty and variety of wildlife-rich habitats. Enjoy peaceful walks and stop for a hot chocolate or bite to eat in the café.

Journey times and distances are taken from google.co.uk/maps



Dockside Day Nursery & Pre-School

🚘 6 min drive | 1.3 miles

Ofsted: Outstanding

St Nicholas Cevc Infant School

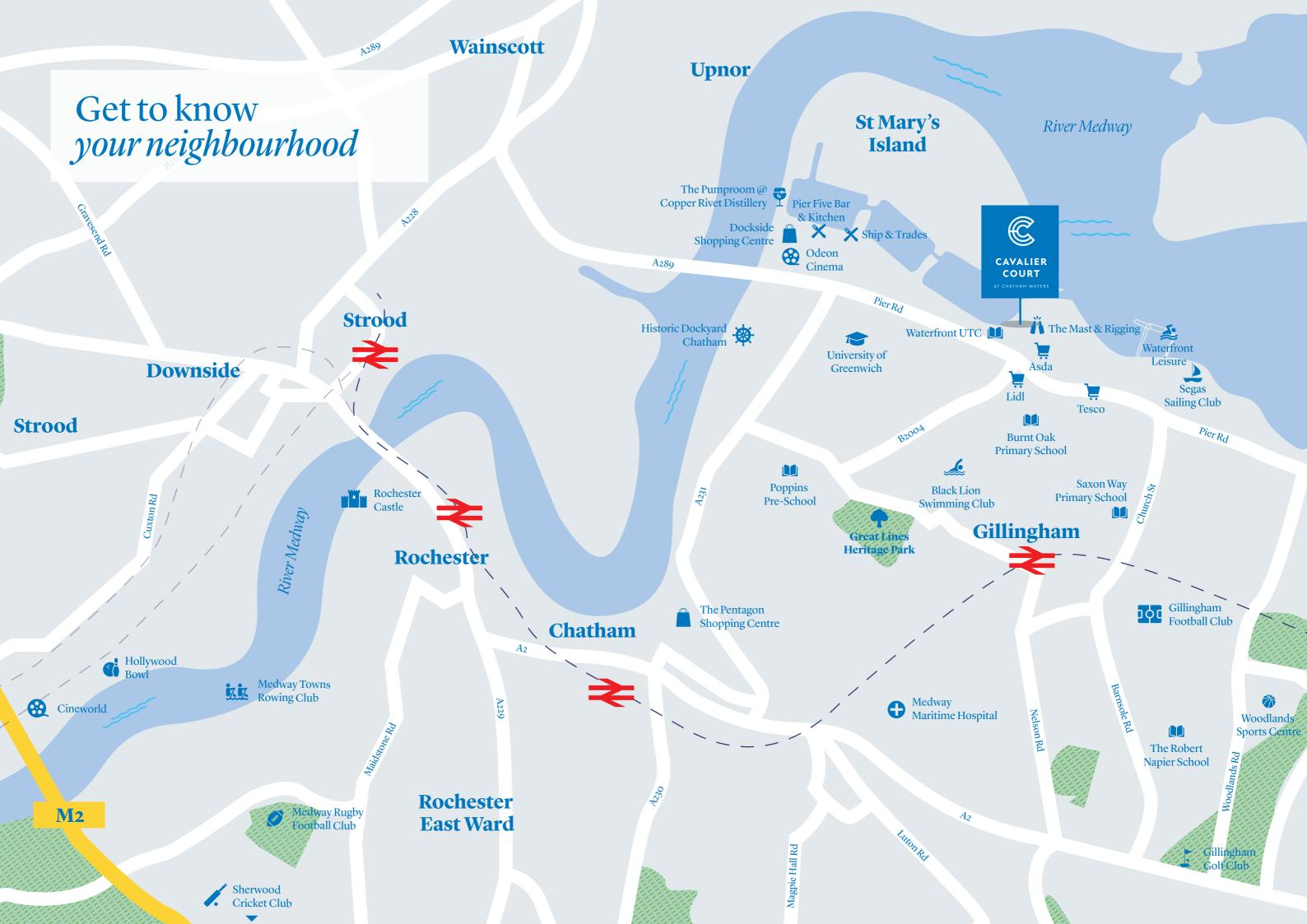
 $rac{}{}$ 11 min drive | 3.6 miles

Ofsted: Outstanding

Chatham Grammar

🚘 9 min drive | 2.2 miles

Ofsted: Good



CAVALIER COURT

CHATHAM WATERS

from Cavalier Court

🚘 8 min drive | ጰ 27 min walk | 🐼 10 min cycle



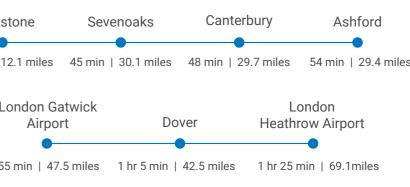
By Rail





A2 🚘 8 min drive | 2.8 miles





Your journey startshere

Whether it's by road or rail, getting around has never been simpler.

Gillingham railway station keeps you connected to other areas of Kent and London. By road, the A2 and M2 are just a stone's throw away, offering access to wider road networks.

165

A.R.

14





M2



Get to know your home

Minerva Place
1 & 2 Bedroom Apartments and
3 Bedroom Townhouses

Victory Place
1 & 2 Bedroom Apartments and
3 Bedroom Townhouses

LGAH Rented Homes

BS – Bin Store CS – Cycle Store

Road

CARE HOME

Gillingham Gate Road

The development layout does not show details of gradients of land, boundary treatments, local authority street lighting or landscaping. It is our intention to build in accordance with this layout. However, there may be occasions when the house designs, boundaries, landscaping and positions of roads and footpaths change as the development proceeds. Please speak to a Sales Consultant for more details.

Road

Gillingham Gate F

Ν

VICTORY PLACE

BS

CS

CS

Gillingham Gate Road

BS

PLAY

PLAY

Communal Garden

RENTED HOMES

CS

MINERVA PLACE



4

CAVALIER COURT

AT CHATHAM WATERS

Minerva Place Floorplans

18



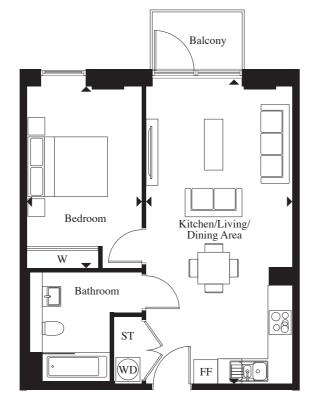
1 Bedroom Apartment Type 1 Balcony

Minerva Place

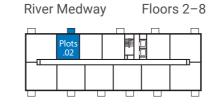
Plots: A2.02, A3.02, A4.02, A5.02, A6.02, A7.02, A8.02

Floors: 2, 3, 4, 5, 6, 7, 8

	Width Length
Kitchen/Living/Dining Area	
3.71m × 7.77m	12'2" × 25'5"
Bedroom	
2.91m × 4.59m	9'6" × 15'0"
TOTAL AREA	
50.2 SQ. M.	540 SQ. FT.







Ν

Parking

1 Bedroom Apartment Type 1

Minerva Place

Plots: A2.03, A3.03, A4.03, A5.03, A6.03, A7.03, A8.03

Floors: 2, 3, 4, 5, 6, 7, 8

Width		Length
-------	--	--------

Kitchen/Living/Dining Ar 3.71m × 7.77m	ea 12'2" × 25'5"
Bedroom 2.91m × 4.59m	9'6" × 15'0"
TOTAL AREA 50.2 SQ. M.	540 SQ. FT.



KEY:

FF - Fridge/Freezer ST - Store W - Wardrobe WD - Washer/Dryer

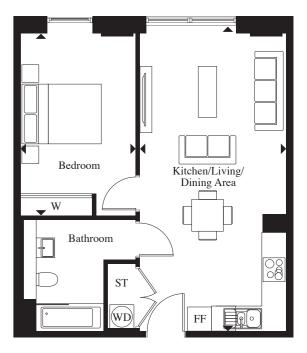
The floorplans shown are for approximate measurements only.

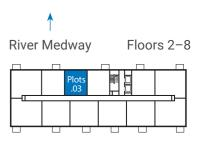
KEY:

FF - Fridge/Freezer ST - Store W - Wardrobe WD - Washer/Dryer

The floorplans shown are for approximate measurements only.

CHATHAM WATERS







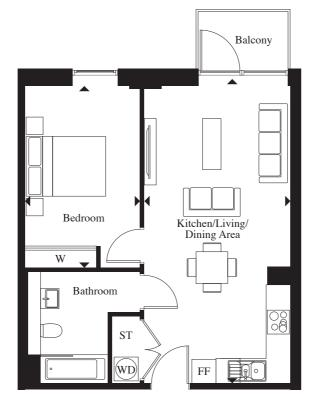
1 Bedroom Apartment *Type 1 Balcony*

Minerva Place

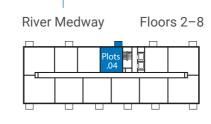
Plots: A2.04, A3.04, A4.04, A5.04, A6.04, A7.04, A8.04

Floors: 2, 3, 4, 5, 6, 7, 8

	Width Length
Kitchen/Living/Dining Area	
3.70m × 7.77m	12'1" × 25'5"
Bedroom 2.91m × 4.59m	9'6" × 15'0"
TOTAL AREA 50.4 SQ. M.	543 SQ. FT.







Ν

Parking

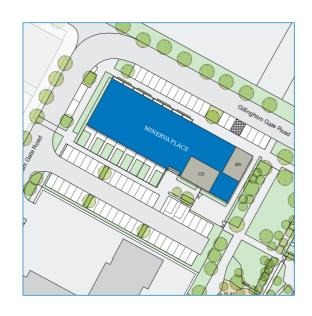
1 Bedroom Apartment *Type 2*

Minerva Place

Plots: A1.01

Floors: 1

	Width Length
Kitchen/Living/Dining Area	
3.80m × 7.50m Bedroom	12'5" × 24'7"
2.91m × 4.59m	9'6" × 15'0"
51.0 SQ. M.	549 SQ. FT.



KEY:

 $\textbf{FF} - Fridge/Freezer \ \textbf{ST} - Store \ \textbf{W} - Wardrobe \ \textbf{WD} - Washer/Dryer$

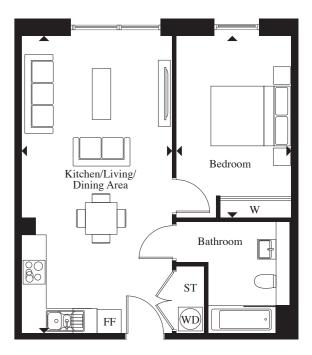
The floorplans shown are for approximate measurements only.

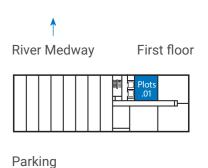
KEY:

FF - Fridge/Freezer ST - Store W - Wardrobe WD - Washer/Dryer

The floorplans shown are for approximate measurements only.

CHATHAM WATERS







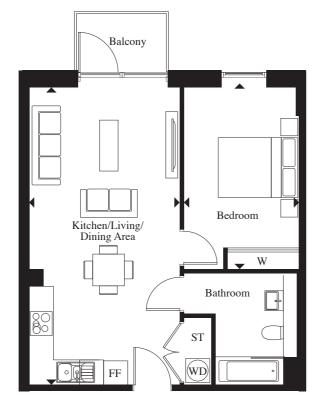
1 Bedroom Apartment *Type 2 Balcony*

Minerva Place

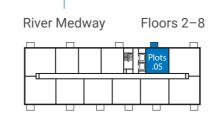
Plots: A2.05, A3.05, A4.05, A5.05, A6.05, A7.05, A8.05

Floors: 2, 3, 4, 5, 6, 7, 8

Width Length
12'5" × 24'7"
9'9" × 15'0"
552 SQ. FT.







Ν

Parking

2 Bedroom Apartment Type 1 Balcony

Minerva Place

Plots: A2.10, A3.10, A4.10, A5.10, A6.10, A7.10, A8.10

Floors: 2, 3, 4, 5, 6, 7, 8

Kitchen/Living/Dining Area 3.31m × 7.50m	10'10" × 24'7"
Bedroom 1 2.76m × 4.75m	9'0" × 15'7"
Bedroom 2 2.16m × 4.75m	7'1" × 15'7"
TOTAL AREA 63.1 SQ. M.	679 SQ. FT.



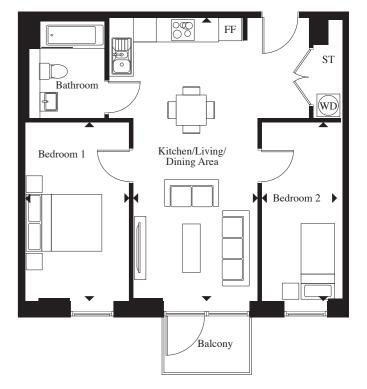
KEY: FF - Fridge/Freezer ST - Store WD - Washer/Dryer The floorplans shown are for approximate measurements only.

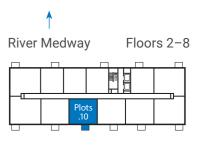
KEY:

FF - Fridge/Freezer ST - Store W - Wardrobe WD - Washer/Dryer

The floorplans shown are for approximate measurements only.









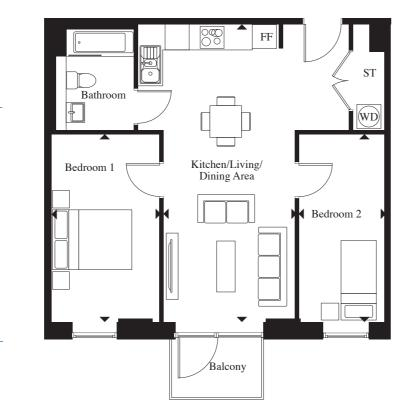
2 Bedroom Apartment Type 1 Balcony

Minerva Place

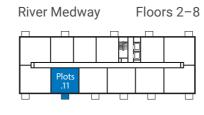
Plots: A2.11, A3.11, A4.11, A5.11, A6.11, A7.11, A8.11

Floors: 2, 3, 4, 5, 6, 7, 8

	Width Length
Kitchen/Living/Dining Area 3.31m × 7.50m	10'10" × 24'7"
Bedroom 1 2.76m × 4.75m	9'0" × 15'7"
Bedroom 2 2.15m × 4.75m	7'0" × 15'7"
TOTAL AREA 63.2 SQ. M.	680 SQ. FT.







Ν

Parking

2 Bedroom Apartment Type 1 Balcony

Minerva Place

Plots: A2.09, A3.09, A4.09, A5.09, A6.09, A7.09, A8.09

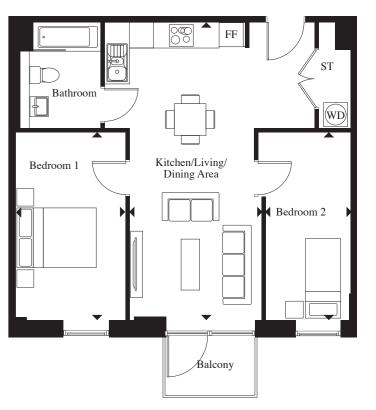
Floors: 2, 3, 4, 5, 6, 7, 8

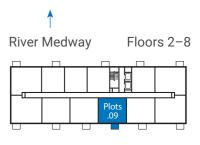
Width	Length
-------	--------

Kitchen/Living/Dining Area 3.31m × 7.50m	10'10" × 24'7"
Bedroom 1 2.76m × 4.75m	9'0" × 15'7"
Bedroom 2 2.23m × 4.75m	7'3" × 15'7"
TOTAL AREA 63.5 SQ. M.	684 SQ. FT.



KEY: FF - Fridge/Freezer ST - Store WD - Washer/Dryer The floorplans shown are for approximate measurements only.







2 Bedroom Apartment Type 2

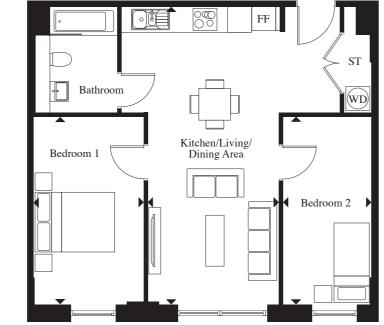
Minerva Place

Plots: A1.04

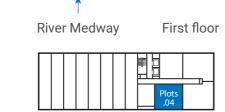
Floors: 1

Width | Length

Kitchen/Living/Dining Area 3.31m × 7.50m	10'10" × 24'7"
Bedroom 1 2.76m × 4.75m	9'0" × 15'7"
Bedroom 2 2.25m × 4.75m	7'4" × 15'7"
TOTAL AREA 63.6 SQ. M.	685 SQ. FT.







Ν

Parking

2 Bedroom Apartment

Type 2 Balcony

Minerva Place

Plots: A2.08, A3.08, A4.08, A5.08, A6.08, A7.08, A8.08

Floors: 2, 3, 4, 5, 6, 7, 8

	Width Length
Kitchen/Living/Dining Area 3.31m × 7.50m	10'10" × 24'7"
Bedroom 1 2.76m × 4.75m	9'0" × 15'7"
Bedroom 2 2.25m × 4.75m	7'4" × 15'7"
TOTAL AREA 64.2 SQ. M.	691 SQ. FT.

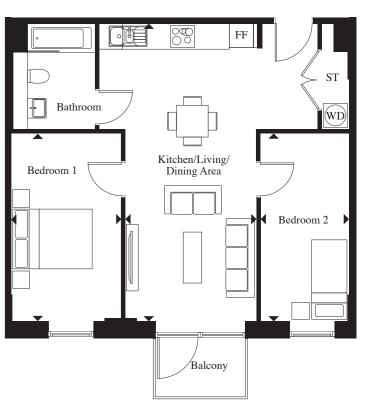


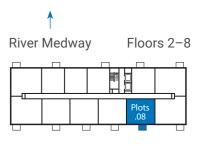
KEY: FF - Fridge/Freezer ST - Store WD - Washer/Dryer The floorplans shown are for approximate measurements only.

FF - Fridge/Freezer ST - Store WD - Washer/Dryer

The floorplans shown are for approximate measurements only.

KEY:







2 Bedroom Apartment Type 5 Balcony

Minerva Place

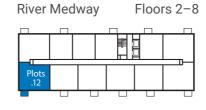
Plots: A2.12, A3.12, A4.12, A5.12, A6.12, A7.12, A8.12

Floors: 2, 3, 4, 5, 6, 7, 8

	Width Length
Kitchen/Living/Dining Area 3.08m × 8.59m	10'1" × 28'2"
Bedroom 1 2.77m × 5.20m	9'1" × 17'0"
Bedroom 2 3.00m × 4.06m	9'10" × 13'3"
TOTAL AREA 70.7 SQ. M.	761 SQ. FT.







Ν

Parking

2 Bedroom Apartment Type 2

Minerva Place

Plots: A1.02

Floors: 1

Width Length
10'5" × 27'9"
9'0" × 17'0"
9'10" × 13'5"
762 SQ. FT.



KEY:

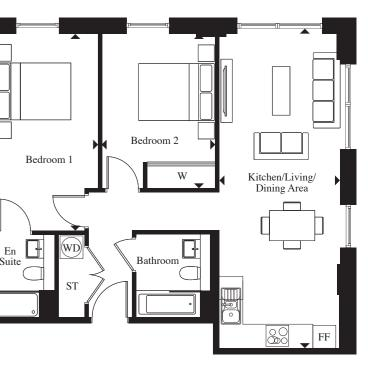
FF - Fridge/Freezer ST - Store W - Wardrobe WD - Washer/Dryer

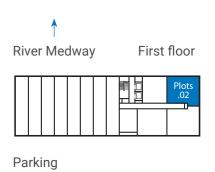
The floorplans shown are for approximate measurements only.

FF - Fridge/Freezer ST - Store W - Wardrobe WD - Washer/Dryer

The floorplans shown are for approximate measurements only.

CHATHAM WATERS







2 Bedroom Apartment Type 2

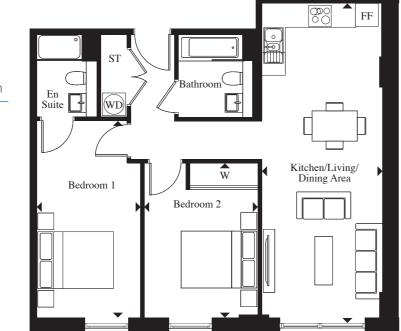
Minerva Place

Plots: A1.03

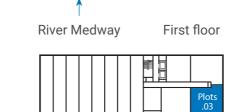
Floors: 1

Width | Length

Kitchen/Living/Dining Area 3.20m × 8.48m	10'5" × 27'9"
Bedroom 1 2.76m × 5.20m	9'0" × 17'0"
Bedroom 2 3.00m × 4.09m	9'10" × 13'5"
TOTAL AREA 71.2 SQ. M.	766 SQ. FT.







Ν

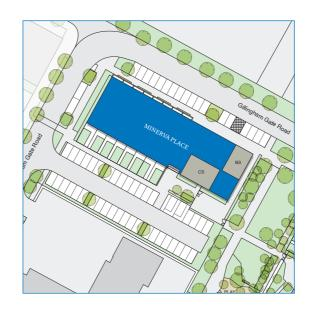
Parking

Type 4 Balcony **Minerva** Place

Plots: A2.07, A3.07, A4.07, A5.07, A6.07, A7.07, A8.07

Floors: 2, 3, 4, 5, 6, 7, 8

	Width Length
Kitchen/Living/Dining Area	
3.20m × 8.59m	10'5" × 28'2"
Bedroom 1	
2.83m × 5.20m	9'3" × 17'0"
Bedroom 2	
3.00m × 4.09m	9'10" × 13'5"
TOTAL AREA	
71.2 SQ. M.	766 SQ. FT.



KEY:

FF - Fridge/Freezer ST - Store W - Wardrobe WD - Washer/Dryer

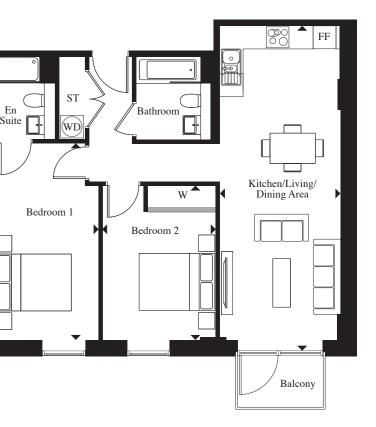
The floorplans shown are for approximate measurements only.

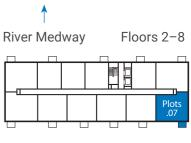
KEY:

FF - Fridge/Freezer ST - Store W - Wardrobe WD - Washer/Dryer

The floorplans shown are for approximate measurements only.

2 Bedroom Apartment







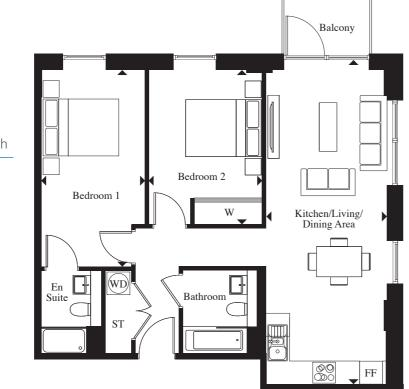
2 Bedroom Apartment *Type 4 Balcony*

Minerva Place

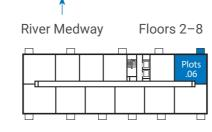
Plots: A2.06, A3.06, A4.06, A5.06, A6.06, A7.06, A8.06

Floors: 2, 3, 4, 5, 6, 7, 8

	Width Length
Kitchen/Living/Dining Area 3.20m × 8.59m	10'5" × 28'2"
Bedroom 1 2.83m × 5.20m	9'3" × 17'0"
Bedroom 2 3.00m × 4.09m	9'10" × 13'5"
TOTAL AREA 71.8 SQ. M.	772 SQ. FT.







Ν

Parking

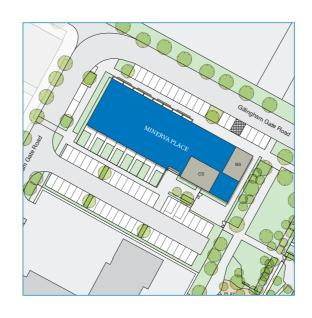
2 Bedroom Apartment Type 5 Balcony

Minerva Place

Plots: A2.01, A3.01, A4.01, A5.01, A6.01, A7.01, A8.01

Floors: 2, 3, 4, 5, 6, 7, 8

	Width Length
Kitchen/Living/Dining Area 3.20m × 8.59m	10'5" × 28'2"
Bedroom 1 2.77m × 5.20m	9'1" × 17'0"
Bedroom 2 3.00m × 4.06m	9'10" × 13'3"
TOTAL AREA 72.1 SQ. M.	777 SQ. FT.



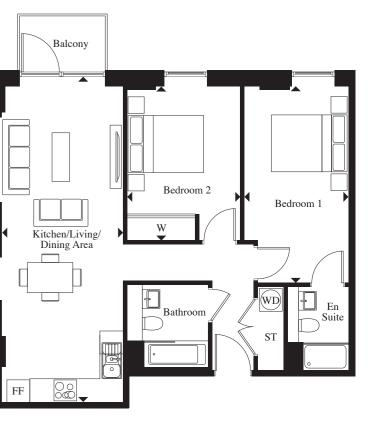
KEY: FF - Fridge/Freezer ST - Store W - Wardrobe WD - Washer/Dryer

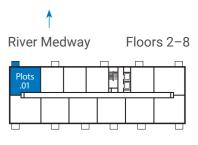
The floorplans shown are for approximate measurements only.

KEY:

FF - Fridge/Freezer ST - Store W - Wardrobe WD - Washer/Dryer

The floorplans shown are for approximate measurements only.







3 Bedroom Townhouse Type 1

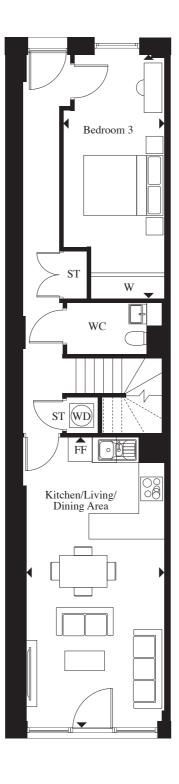
Minerva Place

Plots: AG.01

Floors: Ground & First

Ground Floor	Width Length
Kitchen/Living/Dining Area 3.49m × 7.31m	11'5" × 23'11"
Bedroom 3 2.56m x 6.31m	8'4" x 20'8"





First Floor	Width Length
Bedroom 1 3.49m x 5.25m	11'5" x 17'2"
Bedroom 2 3.73m × 5.05m	12'2" × 16'6"
TOTAL AREA 117.7 SQ. M.	1,266 SQ. FT.

River Medway Ground Floor

Parking

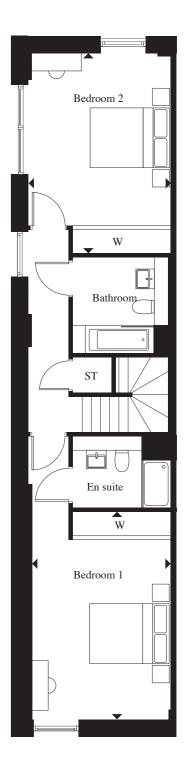


Parking

KEY:

FF - Fridge/Freezer ST - Store W - Wardrobe WC - Cloakroom WD - Washer/Dryer

*Handed Plots. The floorplans shown are for approximate measurements only.





3 Bedroom Townhouse Type 1

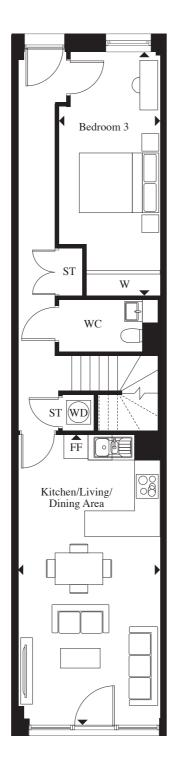
Minerva Place

Plots: AG.02*, AG.03, AG.04*, AG.05, AG.06*, AG.07, AG.08*

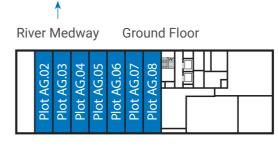
Floors: Ground & First

Ground Floor	Width Length
Kitchen/Living/Dining Area 3.59m × 7.31m	11'9" × 23'11"
Bedroom 3 2.25m x 3.59m	11'9" x 17'2"

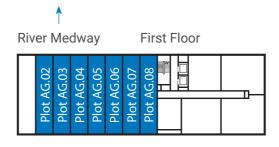




First Floor	Width Length
Bedroom 1 3.59m x 5.25m	11'9" x 17'2"
Bedroom 2 3.59m x 5.05m	11'9" x 16'6"
TOTAL AREA 118.5 SQ. M.	1,276 SQ. FT.



Parking

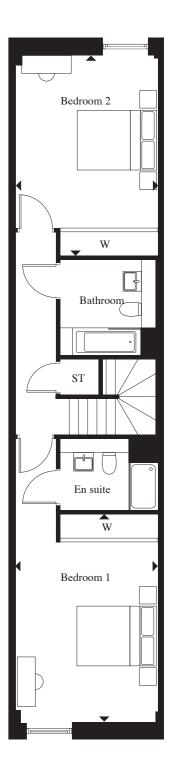


Parking

KEY:

FF - Fridge/Freezer ST - Store W - Wardrobe WC - Cloakroom WD - Washer/Dryer

*Handed Plots. The floorplans shown are for approximate measurements only.





It's all in the detail

General

- Hoover and freestanding washer/dryer to utility cupboard
- Walls painted in white
- . Ceilings painted in white
- Architraves and skirtings painted in white
- . Walnut wood effect apartment entrance door with chrome ironmongery and door viewer.
- White painted internal doors with chrome ironmongery
- NHBC 12-year build warranty
- Decking to balcony (where applicable)
- Aluminium composite double . glazed windows with white finish internally
- Sprinkler system within each apartment

Bathroom & En suite

- Contemporary white bathroom suite comprising bath, semi pedestal basin, back to wall WC and chrome flush plate
- Chrome Roca mixer tap .
- . Glass shower screen to bath

.

.

- White shower tray to en suite . with glass shower enclosure
- Roca thermostatic bath/ shower mixer over bath
 - Roca thermostatic shower to en suite shower cubicle
- Large format wall tiling to . bath and shower enclosure with tiling to basin area
- Chrome heated towel rail .

40

- Large mirror
- Robe hook
- Toilet roll holder

Townhouses

- Private rear garden
- Paved patio area
- Outside tap .

Specification

Contemporary white close coupled WC and

- semi pedestal basin Chrome Roca mixer tap .
- Large format wall tiling to . splashback of basin area
- Chrome heated towel rail ٠
- Mirror

Cloakroom

.

٠

Toilet roll holder

Flooring

- Polyflor wood-effect flooring • to kitchen/dining/living room and bedrooms
- Vinyl flooring to bathroom, • en suite and cloakroom

Heating & Electrical

- Electric heating via white wall electric panel heaters
- LED downlights to kitchen. cloakroom, bathroom and en suite
- Pendant lighting to living . room and bedrooms
- White sockets and switches throughout
- ٠ and en suite
- Telephone point to living room and bedroom one
- . including TV, satellite and data socket
- ٠
- purchaser subscription
- . monoxide detectors
- Ventilation Heat Recovery)
- Light to balcony (where applicable).
- elevation to townhouses

- Shaver socket to bathroom
- Media point to living room
- TV point to bedroom one
- SkyQ provision, subject to
- Smoke, heat and carbon
- MVHR system (Mechanical .
- Video entry system ٠
- Light to front and rear .

Specification correct at time of print, but is subject to change without notice. Unless specifically incorporated in writing into the sales contract the specification is not intended to form part of any contract or warranty.

Kitchen

cutlery tray

and upstand

.

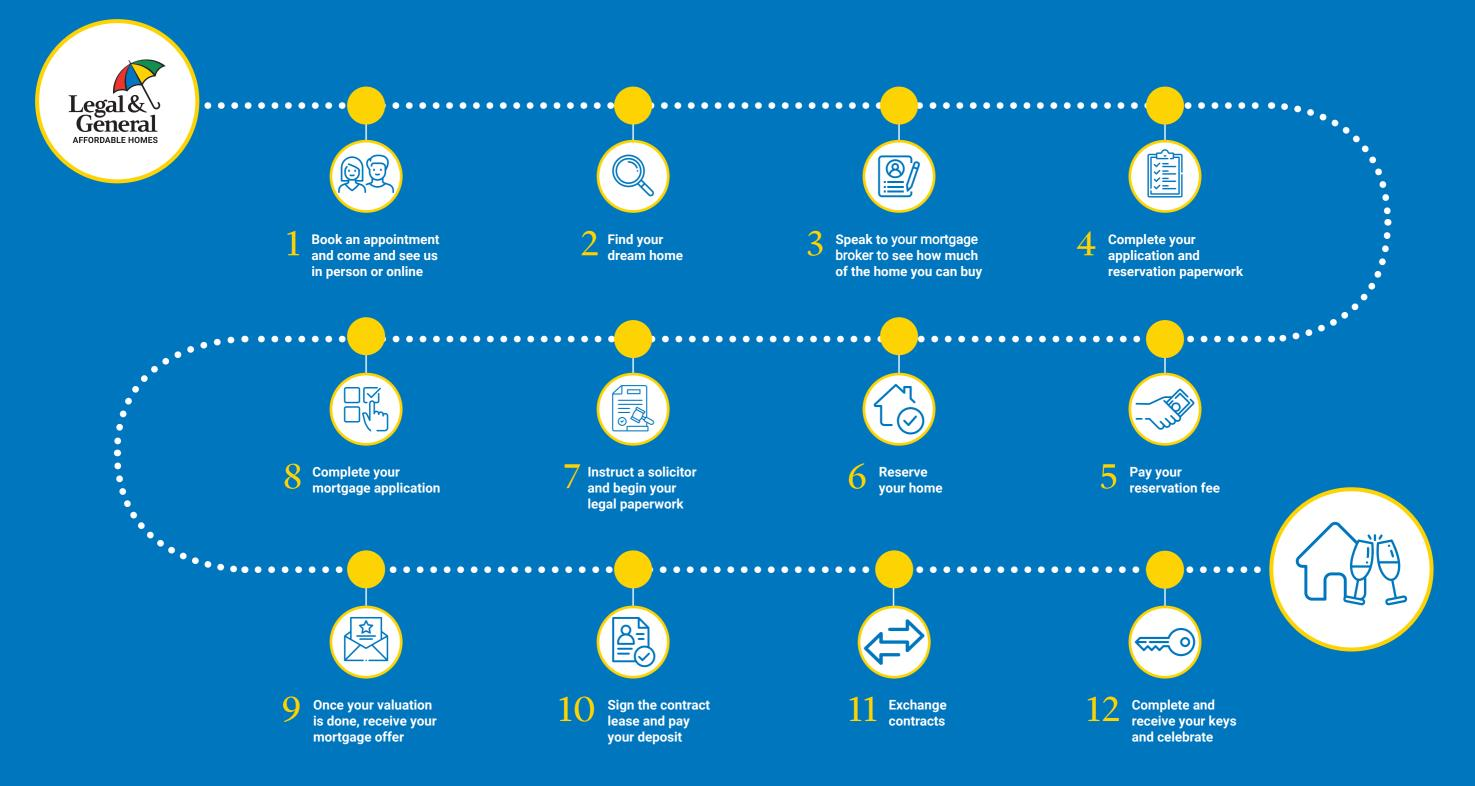
Communal Area

- Parking to selected plots*
- . CCTV to lobby
- Grey floor tiles to lobby
- Carpet to communal corridors
- . Apartments served by lifts to all floors
- Lockable postboxes in lobby . to apartments
- Letterbox to front door . of townhouses
- . Bin store
- Cycle store .

- Contemporary matte white kitchen with soft-close
- Laminate worktop
- Glass splashback
- Stainless steel sink with chrome lever mixer tap
- Indesit electric single oven and ceramic hob
- Integrated cooker hood
- Indesit integrated fridge/freezer
- Removable base unit
- for future installation of dishwasher

A step-by-step guide to owning your own home

Find a Legal & General Shared Ownership property you'd like to buy and follow our step-by-step guide to turn your home-buying dreams into reality.



Let Shared Ownership be your step onto the property ladder

This home ownership scheme allows you to buy an initial share in your home and rent the remaining share. Over time you can then buy more shares in your home until you own the full 100%.

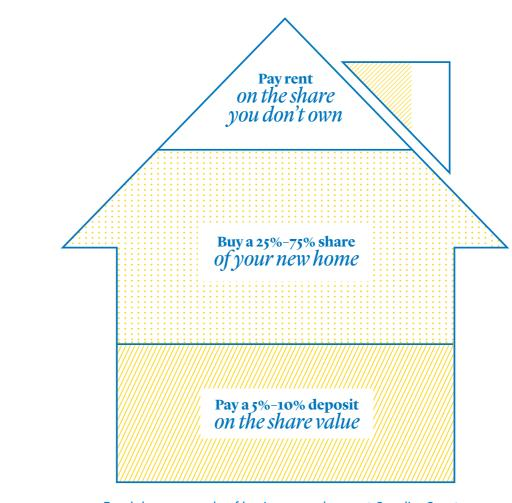


About Shared Ownership

How does Shared Ownership work?

At Cavalier Court, you can buy an initial share of between 25% to 75% of the home's full market value. Your mortgage repayments are based on the share of the home you own, and you'll pay a subsidised rent on the remaining share that you don't own.

Over time, should your financial circumstances change, you may choose to purchase further shares, taking your ownership to 100%.



Breakdown example of buying a new home at Cavalier Court

Will I need a deposit?

With Shared Ownership properties, a deposit is still necessary, typically starting at just 5%-10%. Since you're buying a portion of the property, your deposit is typically lower than when compared to the open market, making it more affordable.

FAQs:

How do I know what percentage I can purchase?

At Cavalier Court you can buy any share from 25% to 75% of the initial purchase price. You will be asked to speak to your mortgage broker to assess what share you can buy that is both affordable and sustainable.



Shared Ownership can be cheaper than renting privately as the mortgage cost and low rent usually add up to less than the equivalent rental payments to a landlord.

What if I already have a home?

If you already own a property you would need to have confirmed the sale of your home when you apply to buy via Shared Ownership. Your application would be assessed based on your housing need for you to be considered for Shared Ownership.

Can I buy additional shares in the property?

Yes, you can. This is known as "staircasing". When you buy more shares in your home, your home is revalued and you buy the shares at the current market value, at the time you are buying the shares. You can staircase up to 100%.

Can I rent out my property?

You cannot grant an assured shorthold tenancy on a Shared Ownership property. If you want to get a lodger you can, however, you need to be able to afford to purchase the home without any assistance.

Can I buy a property on mv own?

How will I pay

Legal & General has appointed a

Management Provider, Southern

Housing, to manage your rental

account and will collect the rent

on our behalf. They will be in

touch with more information

nearer the time of completion.

my rent?

If you earn or have a household income up to a maximum of £80,000 per annum, you could be eligible. You can also use Shared Ownership to buy alone or with another person as long as your joint incomes don't exceed the maximum earnings bracket.

Share of your new home

You bought:

Your deposit:



How is the rent calculated?

Your annual rent is charged at 2.75% of the residual value of your home, which is reviewed annually each April. This is capped at RPI (Retail Price Index) from September of the previous year + 0.5%. Our Sales Consultant and your mortgage broker can give you further details based on your specific circumstances.

Can I decorate and make improvements to my home?

Yes, you don't need our permission for decorating or simple repairs, however, you would need to get permission for larger works to ensure it does not affect the structure of the building.

What is the length of the lease?

The lease is for 990 years.

Will I have to pay **Stamp Duty?**

When you buy a share in one of our homes you will have to pay a Stamp Duty Land Tax (SDLT). We advise you consult your solicitor as to the amount payable at the point of your legal completion.

There are two ways to pay on a newly built (new lease) property. Making a one-off payment based on the total market value of the property or paying any SDLT due in stages. If you decide to make a one-off payment upfront this is known as making a "market value election". If you choose to pay SDLT in stages then you pay SDLT on the initial purchase amount. Should you choose to pay SDLT in stages, you will not have to make any further payments until you own more than an 80% share of the property.

What if I want to sell my property?

When you want to sell your Shared Ownership home, Legal & General Affordable Homes has a time period specified within your lease to offer the property to another eligible shared owner. If we are unable to source a suitable purchaser in this time, you can put the property on the open market.

Are there other costs involved?

Some other costs to consider:

Service charges

Paid to cover the costs of repairs to shared areas outside of the building, such as roof, external pipes and drains. It also covers cleaning and buildings insurance.

Solicitor fees

You must appoint a solicitor before you can apply for a mortgage, and it is importance to check they are approved to work for your mortgage lender. Fees are usually based on a fixed cost basis.

Broker fees

A mortgage broker will charge a fee for their services, and this can vary from a fixed amount to a percentage of the purchase price. Your broker should explain what fees are charged before they undertake any work on your behalf.

Other fees

You may incur other costs throughout the moving process, for example, removal costs. These can vary and it's worth speaking to a few companies to obtain quotes.

Your sales consultant will provide you with the costs for the service charges and your solicitor will be provided with the breakdown of what the costs cover.

For more FAQs visit landgah.com/faq

Shared Ownership - Terms and conditions apply. This scheme is subject to status and fitting criteria. Minimum and maximum share values will apply and rent is payable on the unsold share. Please speak to a Sales Consultant for more details.

How to *find us*



GILLINGHAM GATE ROAD (OFF PIER ROAD), GILLINGHAM, KENT, ME4 4SW

From Chatham:

Continue to Railway Street. Head south-west on A230 towards Maidstone Road. Turn right at Maidstone Road.

Turn right at the 1st cross street onto Railway Street, then turn right onto Best Street/A2. Turn left onto The Brook. Continue onto Dock Road/A231. At the roundabout, take the 1st exit onto Dock Road. Continue straight, then, at the roundabout, take the 2nd exit onto Maritime Way.

Continue straight for 0.2 miles, then at the roundabout, take the 3rd exit onto the A289 slip road to M2/ Sittingbourne/Rainham/A2/Chatham Docks. Merge onto Pier Road/A289.

Turn left onto Gillingham Gate Road. At the roundabout, continue straight to stay on Gillingham Gate Road.

About us

AFFORDABLE HOMES

With us, people come first. That's been the Legal & General way for almost 200 years.

Legal & General was founded in 1836 by six lawyers in a coffee shop on London's Chancery Lane. Nearly two centuries later, we are investing in new homes for all ages, social groups and home ownership structures.

The shortage of housing in the UK and the high deposits required to buy a property outright mean that home ownership is out of reach for many people. Our mission is to improve everybody's chances to become a homeowner. Whether it's a first-time buyer, young couple or growing family, we believe that everyone deserves a safe and secure space to call their own.

what3words guards.having.chins

From Gillingham railway station:

Exit the train station and follow the A231 to James Street. Head west on Balmoral Road/A231 towards Victoria Street before turning left onto Jeffery Street/A231.

Turn right onto James Street before continuing onto Richmond Road. Turn left onto Medway Road/B2004.After 0.1 miles, turn right onto Medway Road/B2004.

Continue on B2004 and use the left lane to turn slightly right onto Gillingham Gate Road. At the roundabout, continue straight to stay on Gillingham Gate Road.

Legal & General Affordable Homes terms and conditions apply. All content within this document is indicative only. Legal & General Affordable Homes reserves the right to make any changes at any time. Please speak to a member of our Sales Team for up-to-date information when reserving your new home. Information is correct at the time of going to print. Maps not to scale. Distances and times taken from google.co.uk/maps. October 2023.



AT CHATHAM WATERS

Gillingham Gate Road Gillingham Kent ME4 4SW

cavalier-court.co.uk 01634 756 557

what3words guards.having.chins



