# Wellington Paddocks

DEAL, KENT

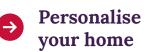
A beautiful collection of two, three, four and five bedroom homes nestled in the historical town of Deal, Kent.




### Contents





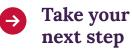






Our homes









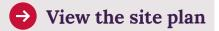


### Welcome to Wellington Paddocks

Situated in Walmer, on the outskirts of Deal, Wellington Paddocks is a small community that provides the ideal balance of coastal and town living.

This beautiful collection of homes has been carefully designed to enhance energy efficiency, accommodate modern living and are positioned to complement the development's green open spaces.





### Love coastal life

A beautiful area to put down roots, Walmer is perfectly placed to cater to a variety of lifestyles. Wellington Paddocks offers a peaceful coastal escape while benefiting from its neighbouring large towns and cities.

Boasting a wide variety of everyday amenities, including schools, excellent transport links, shops and restaurants, Walmer is a fantastic location for a range of buyers.

Beach huts in Deal





Watch development video



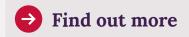
### Personalise your home

A new Taylor Wimpey home is a blank canvas, ready for you to put your stamp on even before you move in.

You can choose from a range of high quality options for your kitchen, bedroom and bathroom to suit your taste – and all from the comfort of your sofa. We offer dark and light kitchen units and patterned or plain tiles for your bathroom, so whatever your preferred style we've got you covered.

Using our innovative Options Online tool, you can visualise your new home room-by-room and customise each as you go. You can also choose your options with the help of your Sales Executive if you'd prefer.

Our customers have created some fantastic spaces in their homes and you can get inspiration from their choices by following us on Instagram. You can also check out a host of interior design tips on our website.





Options availability is subject to build stage of plots and options won't be available if plots have reached a certain build stage. Please contact the Sales Executive for further information.

### **Our homes**



















### The Beaford

2 BEDROOM HOME, TOTAL 777 sq. ft. / 72.20 sq. m.



**GROUND FLOOR Kitchen/Dining/Living Area** max. 6.72m × 4.06m 22'0" × 13'4"



FIRST FLOOR Bedroom 1 max.

4.06m × 3.78m

.. 13'4" × 12'5"

**Bedroom 2** max. 4.06m × 2.69m 13'4" × 8'10"





View our current availability



### The Byford

3 BEDROOM HOME, TOTAL 961 sq. ft. / 89.30 sq. m.



**GROUND FLOOR** Kitchen/Dining Area

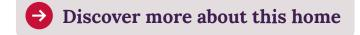
5.07m × 2.87m 16'8" × 9'5"

Living Room max. 4.24m × 3.98m 13'11" × 13'1"



FIRST FLOOR

<b>Bedroom 1</b> max. 4.03m × 3.00m	13'3" × 9'10"
<b>Bedroom 2</b> 2.82m × 2.57m	9'3" × 8'5"
<b>Bedroom 3</b> 3.91m × 2.15m	12'10" × 7'1"



View our current availability



### The Wellington

3 BEDROOM HOME, TOTAL 1,024 sq. ft. / 95.20 sq. m.



#### GROUND FLOOR

**Kitchen/Dining Area** max. 5.41m × 3.35m 17'9" × 11'0"

Living Room

5.41m × 3.07m

17'9" × 10'1"



#### FIRST FLOOR Bedroom 1

4.10m × 3.09m	13'6" × 10'2"
<b>Bedroom 2</b> max. 2.95m × 2.53m	9'8" × 8'4"
<b>Bedroom 3</b> 3.30m × 2.37m	10'10" × 7'9"



View our current availability



### The Kingdale

3 BEDROOM HOME, TOTAL 1,024 sq. ft. / 95.20 sq. m.





#### **GROUND FLOOR**

**Kitchen/Dining Area** max. 5.41m × 3.35m 17'9" × 11'0"

**Living Room** 5.41m × 3.07m 17'9'

17'9" × 10'1"

#### FIRST FLOOR

Bedroom 1	
4.10m × 3.09m	13'6" × 10'2"
Bedroom 2	
2.95m × 2.53m	9'8" × 8'4"
Bedroom 3	
3.30m × 2.37m	10'10" × 7'9"



> View our current availability



### The Braxton

3 BEDROOM HOME, TOTAL 1,070 sq. ft. / 99.50 sq. m.



**GROUND FLOOR Kitchen/Dining Area** max. 4.26m × 3.39m 14'0" × 11'2"

Living Room max. 4.19m × 3.19m 13'9" × 10'6"



 FIRST FLOOR

 Bedroom 2 max.

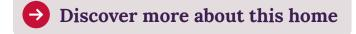
 4.26m × 2.82m
 14'0" × 9'3"

 Bedroom 3

 3.59m × 2.15m
 11'10" × 7'1"



**SECOND FLOOR Bedroom 1** max. 5.56m × 2.76m 18'3" × 9'1"








### The Huxford

4 BEDROOM HOME, TOTAL 1,158 sq. ft. / 107.60 sq. m.



**GROUND FLOOR Kitchen/Dining Area** 5.75m × 3.00m 18'10" × 9'10"

Living Room 4.66m × 3.64m 15'4" × 11'11"



FIRST FLOOR Bedroom 1

3.42m × 3.16m	11'3" × 10'5"
<b>Bedroom 2</b> 3.24m × 2.84m	10'8" × 9'4"
<b>Bedroom 3</b> 3.25m × 2.23m	10'8" × 7'4"
<b>Bedroom 4</b> 2.52m × 2.42m	8'3" × 7'11"



> View our current availability



### The Trusdale

4 BEDROOM HOME, TOTAL 1,226 sq. ft. / 113.90 sq. m.



**GROUND FLOOR Kitchen/Dining Area** max. 6.09m × 3.58m 20'0" × 11'9"

Living Room 6.09m × 3.46m 20'0" × 11'4"



FIRST FLOOR Bedroom 1 3.52m max. × 3.03m	11'7" max. × 9'11"
<b>Bedroom 2</b> 3.64m × 2.95m	11'11" × 9'8"
<b>Bedroom 3</b> 3.05m × 2.51m	10'0" × 8'3"
<b>Bedroom 4</b> 3.54m × 2.25m	11'7" × 7'5"







### The Elliston

4 BEDROOM HOME, TOTAL 1,274 sq. ft. / 118.40 sq. m.




 GROUND FLOOR

 Kitchen/Dining Area

 4.90m × 2.90m
 16'1" × 9'6"

Living Room max.	
4.26m × 3.81m	14'0" × 12'6"



 Bedroom 2
 10'4" × 9'0"

 3.15m × 2.73m
 10'4" × 9'0"

 Bedroom 3 max.
 3.31m × 2.35m

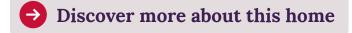
 3.31m × 2.35m
 10'10" × 7'9"

 Bedroom 4 max.
 3.31m × 2.45m



**SECOND FLOOR Bedroom 1** max. 5.43m × 3.89m 17''

κ. 17'10" × 12'9"







### **The Marford**

4 BEDROOM HOME, TOTAL 1,545 sq. ft. / 143.60 sq. m.



#### **GROUND FLOOR**

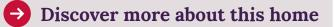
Kitc	hen

4.79m × 3.32m

15'9" × 10'11"

<b>Family Room</b> 3.91m × 3.26m	12'10" × 10'8"
<b>Living Room</b> 4.74m × 3.91m	15'7" × 12'0"
Dining Room/Study	

10'0" × 8'9" 3.04m × 2.66m





**FIRST FLOOR** Redroom 1 may

'2" × 12'0"
'2" × 10'11"
'6" × 10'7"
'6" × 8'4"

> View our current availability



### The Thirlford

5 BEDROOM HOME, TOTAL 1,826 sq. ft. / 169.70 sq. m.



GROUND FLOOR           Kitchen/Dining Area           6.80m × 4.12m         22'3" × 13'6'	
<b>Living Room</b> max. 4.88m × 3.90m	16'0" × 12'10"
Family Area 3.52m × 3.23m	11'7" × 10'7"
<b>Study</b> 3.38m × 2.18m	11'1" × 7'2"



#### FIRST FLOOR

<b>Bedroom 1</b> max. 3.38m × 3.10m	11'1" × 10'2"
<b>Bedroom 2</b> max. 3.73m × 3.25m	12'3" × 10'8"
<b>Bedroom 3</b> max. 3.60m × 2.94m	11'10" × 9'8"
<b>Bedroom 4</b> max. 4.09m × 2.54m	13'5" × 8'4"
<b>Bedroom 5</b> 3.26m × 2.45m	10'8" × 8'1"



View our current availability




### The Patterham

5 BEDROOM HOME, TOTAL 1,956 sq. ft. / 181.80 sq. m.



**GROUND FLOOR Kitchen/Dining Area** max.

7.72m × 5.49m	25'3" × 18'0"
<b>Living Area</b> 4.09m × 3.61m	13'5" × 11'10"
<b>Family Area</b> 3.45m × 2.85m	11'3" × 9'4"



FIRST FLOOR

3.68m × 3.61m	12'1" × 11'10"
<b>Bedroom 2</b> max. 3.77m × 3.38m	12'4" × 11'1"
<b>Bedroom 3</b> max. 3.85m × 3.58m	12'8" × 11'9"
<b>Bedroom 4</b> max. 4.10m × 2.93m	13'5" × 9'8"
<b>Bedroom 5</b> 3.12m × 2.57m	10'3" × 8'5"



> View our current availability




Everyone knows buying a new home is an exciting time. But it can be a stressful one too, which is why our Sales Executives and customer relations managers are there to help every step of the way, from your initial enquiry right through to opening the front door of your new home for the first time.



## Existing home owner?



Here's how we can help



Please speak to your Sales Executive for further details.

### Take your next step



Find your dream home on our website.



**Book** an appointment to view our show homes.



Take a virtual tour of our homes from the comfort of your sofa.

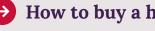


Have your questions answered by calling our Sales Executives on 01304 700 048.



Find out how we can get you moving with our buying schemes.

Visit our Sales Team



How to buy a home





WELLINGTON PADDOCKS Off Dover Road, Walmer, Deal, Kent, CT14 7PG **CONTACT US ON** 01304 700 048



Taylor Wimpey in their efforts to improve designs reserve the right to alter site plans, floor plans, elevations and specifications without notice. All lifestyle and location imagery used within this brochure is indicative only. Taylor Wimpey houses are sold freehold and apartments are sold leasehold. Please see the development page on our website for further details. Information is correct at the time of going to broadcast. Please speak to your Sales Executive for further details.