Cromwell Place WIXAMS, BEDFORDSHIRE A beautiful collection of two bedroom apartments and two, three, four and five bedroom homes in the thriving new town of Wixams.



Contents

- Welcome to Cromwell Place
- 03
- Personalise your home



Included as standard



Our homes



→ Ways to buy



Take your next step





Welcome to Cromwell Place

Located just three miles to the south of Bedford, Cromwell Place is a brand new collection of homes within the new community of Wixams. The development will eventually comprise approximately 1,500 stunning new homes with future residents benefitting from the proximity to Wixams town centre and a variety of retail, office, leisure, education and community facilities.











Personalise your home

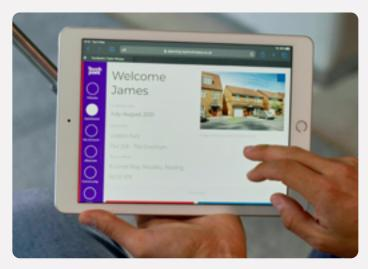
A new Taylor Wimpey home is a blank canvas, ready for you to put your stamp on even before you move in.

You can choose from a range of high quality options for your kitchen, bedroom and bathroom to suit your taste – and all from the comfort of your sofa. We offer dark and light kitchen units and patterned or plain tiles for your bathroom, so whatever your preferred style we've got you covered.

Using our innovative Options Online tool, you can visualise your new home room-by-room and customise each as you go. You can also choose your options with the help of your Sales Executive if you'd prefer.

Our customers have created some fantastic spaces in their homes and you can get inspiration from their choices by following us on Instagram. You can also check out a host of interior design tips on our website.







Options availability is subject to build stage of plots and options won't be available if plots have reached a certain build stage. Please contact the Sales Executive for further information.

Included as standard

From the external features to the finishing touches, every detail of our homes is designed with our customers in mind.

While you'll have the choice to upgrade some of our standard offerings, all of our houses are fitted with a range of high quality features at no extra cost to you.

You'll find a complete list of all items that come as standard in your house below.



Kitchens

All of our kitchens are fitted with beautiful units and worktops and you can choose your preferred style and colour to create your perfect cooking and entertaining space.

A range of accessories including stylish splashbacks, a stainless steel sink and Zeno Taps, and lighting give your kitchen a clean, contemporary finish. You'll get a modern, energy efficient Zanussi oven with built-in gas hob and integrated hood and extractor fan too.

For those homes with utility rooms units will be fitted to match your chosen kitchen style, complete with a stainless steel sink and Zeno Taps.

Energy efficiency

Designed with the future in mind, each home features triple glazing, PV solar panels and waste water heat recovery systems. Each plot also comes with an EV car charger for an electric car.



Bathrooms, en suites and shower rooms

Modern white sanitaryware, including toilet, basin and bath with chrome Ideal Standard taps give your main bathroom a clean look. The same sanitaryware is fitted in en suites and shower rooms which also benefit from an Aqualisa shower and glass enclosure.

For a distinct look, we offer a varied range of Porcelanosa ceramic wall tiles for you to choose from to make your bathroom and en suite stand out from the crowd.

Outside

The outside of your home is just as carefully considered as the inside. Your back garden includes a slabbed patio area and your privacy is protected by a garden fence. You'll also have an outside tap included to make watering your plants that bit easier!



All of the specification listed is included in our houses as standard. For the specification included in our apartments, please see the separate apartment specification list. Standard specifications are correct at time of going to print, but are subject to change without notice. Please contact the Sales Executive for further information. † = Where applicable.

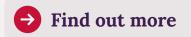
Specification of our houses

Kitchens	
Fitted kitchen with a choice of doors	✓
Choice of post formed laminate worktops with matching upstand*	✓
Chrome 1.5 bowl sink and Zeno tap [†] /1 bowl	✓
Stainless steel electric oven and built-in gas hob	✓
Integrated extractor fan	✓
Stainless steel splashback above hob	✓
Bathrooms, en suites, utility and cloakrooms	
Chrome taps and fittings	✓
Choice of splashback tiling from selected range*	✓
Modern white sanitaryware	✓
Central heating/hot water system	
Fully programmable gas central heating providing hot water	✓
White thermostatic controlled radiators	✓
Mains pressure hot water system providing plumbing free roof space	✓
Cavity wall insulation	✓
Loft insulation in line with building regulations	✓
Electrical features	
Power points in line with NHBC requirements	✓
TV socket to lounge and bedroom one (if indicated on service layout)	✓
Fibre connection [‡]	✓
One double socket in kitchen and two in main bedroom to incorporate USB charging points	✓
Light and power socket to detached garages within curtilage area (site layout dictates)	✓
Security and safety	
Mains operated smoke detectors supplied in line with building regulations	✓

^{✓ =} Standard features * = Options, upgrades and colour choices are available subject to stage of construction † = Where applicable ** = Speak to your sales executive about an optional pathway ‡ = Ask the sales team for details

Specification of our houses

Finishing touches	
Flat white finish to ceilings	✓
White emulsion to walls	√
White paint to woodwork	✓
White internal doors with chrome ironmongery	✓
Half height tiling to walls around bath area (only in all main bathrooms)	✓
External features	
Smooth finish buff concrete slabs to pathways and patios	✓
Digital terrestrial aerial	✓
Address plaque	✓
Stainless steel down wall light	✓
Wiring for outside rear light	✓
Outside tap to rear garden	✓
Intercom for apartments	✓
Car chargers	✓
Photovoltaic solar panels	✓
Triple glazing	✓
Personnel doors and landing zone are standard to homes with a garage**	✓
Gardens, paths and drives	
Driveways finished in tarmac	✓
450x450 paving slabs	✓
1.8m fencing to rear garden	✓
NHBC 10 year warranty	
NHBC 10 year Buildmark policy	✓
Taylor Wimpey warranty for 2 years from date of legal completion	✓



✓ = Standard features * = Options, upgrades and colour choices are available subject to stage of construction † = Where applicable ** = Speak to your sales executive about an optional pathway ‡ = Ask the sales team for details

Our homes

2 bedroom homes







4 bedroom homes

5 bedroom homes





→ View the site plan



The Greensand Apartments

2 BEDROOM APARTMENTS

FIRST FLOOR PLOT 112 SECOND FLOOR PLOT 113 TOTAL 668 sq ft / 62.06m²



GROUND FLOOR PLOT 114 TOTAL 700 sq ft / 65.03m²



FIRST FLOOR PLOT 115 SECOND FLOOR PLOT 116 TOTAL 700 sq ft / 65.03m²



Kitchen/Dining/Living

Kittileii/Dillilig/Livii	ig
6.50m × 3.10m	21' 4" × 10' 2"
Bedroom 1	
3.28m × 4.20m	10' 9" × 13' 9"
Bedroom 2	
3.28m × 2.50m	10' 9" × 8' 2"

Kitchen/Dining/Living

6.50m × 3.10m	21' 4" × 10' 2"
Bedroom 1	
3.28m × 4.20m	10' 9" × 13' 9"
Bedroom 2	
3 28m × 2 50m	10' 9" × 8' 2"

Kitchen/Dining/Living

6.50m × 3.10m	21' 4" × 10' 2"
Bedroom 1	
3.28m × 4.20m	10' 9" × 13' 9"
Bedroom 2	
3.28m × 2.50m	10' 9" × 8' 2"



Discover more about this home



The Greensand Apartments

2 BEDROOM APARTMENTS

GROUND FLOOR PLOT 108 TOTAL 668 sq ft / 62.06m²



FIRST FLOOR PLOT 109
SECOND FLOOR PLOT 110
TOTAL 668 sq ft / 62.06m²



GROUND FLOOR PLOT 111 TOTAL 668 sq ft / 62.06m²



Kitchen/Dining/Living

6.50m × 3.10m 21' 4" × 10' 2" **Bedroom 1**3.28m × 4.20m 10' 9" × 13' 9" **Bedroom 2**3.28m × 2.50m 10' 9" × 8' 2"

Kitchen/Dining/Living

6.50m × 3.10m 21' 4" × 10' 2" **Bedroom 1**3.28m × 4.20m 10' 9" × 13' 9" **Bedroom 2**3.28m × 2.50m 10' 9" × 8' 2"

Kitchen/Dining/Living

6.50m × 3.10m 21' 4" × 10' 2" **Bedroom 1**3.28m × 4.20m 10' 9" × 13' 9" **Bedroom 2**3.28m × 2.50m 10' 9" × 8' 2"



Discover more about this home



The Edale

2 BEDROOM COACH HOUSE, TOTAL 720 sq ft / 66.89m²

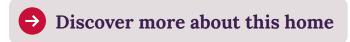




FIRST FLOOR

Lounge/Kitchen/Dining

3.80m × 5.35m 12' 6" × 17' 7" **Bedroom 1**3.15m × 5.35m 10' 4" × 12' 7" **Bedroom 2**3.01m × 2.45m 9' 11" × 8' 1"





The Beaford

2 BEDROOM SEMI-DETACHED HOME, TOTAL 778 sq ft / 72.28m²





GROUND FLOOR

Lounge/Dining

4.06m × 3.80m 13' 4" × 12' 6"

Kitchen

2.10m × 2.92m 6' 9" × 9' 7"

FIRST FLOOR

Bedroom 1.

4.06m × 3.79m 13' 4" × 12' 5"

Bedroom 2

4.06m × 2.70m 13' 4" × 8' 10"





The Eynsford

3 BEDROOM SEMI-DETACHED HOME, TOTAL 972 sq ft / 90.30m²



GROUND FLOOR

Lounge

3.11m × 3.43m 10' 2" × 11' 3"

Kitchen/Dining

5.07m × 3.80m 16' 8" × 12' 6"



FIRST FLOOR

Bedroom 1.

3.48m × 3.01m 11' 5" × 9' 1"

Bedroom 2

2.15m × 3.47m 7' 1" × 11' 5"

Bedroom 3.

2.84m × 2.92m 9' 4" × 7' 11"




Discover more about this home



The Elterdale

3 BEDROOM SEMI-DETACHED HOME, TOTAL 1,369 sq ft / 127.18m²







GROUND FLOOR

Kitchen/Dining4.79m × 3.38m

15' 9" × 11' 1" **Study**2.61m × 3.16m

8' 7" × 10' 4"

FIRST FLOOR

Lounge 4.79m × 3.45m 15' 9" × 11' 4" Bedroom 3 2.52m × 3.20m 8' 3" × 10' 6"

SECOND FLOOR





The Braxton

3 BEDROOM SEMI-DETACHED HOME, TOTAL 1,092 sq ft / 101.45m²







GROUND FLOOR

Lounge max.

3.19m × 4.19m 10' 6" × 13' 9"

Kitchen/Dining max.

4.25m × 3.43m 14' 0" × 11' 3"

FIRST FLOOR

Bedroom 2 max.

4.25m × 2.82m 14' 0" × 9' 3"

Bedroom 3

2.15m × 3.59m 7' 1" × 11' 10"

SECOND FLOOR

Bedroom 1 max.

3.16m × 6.70m 10' 4" × 18' 3"



Discover more about this home



The Aynesdale

3 BEDROOM DETACHED HOME, TOTAL 1,058 sq ft / 98.29m²



GROUND FLOOR

Lounge/Study

5.52m × 3.20m 18' 1" × 10' 6"

Kitchen/Dining

5.52m × 3.21m 18' 1" × 10' 6"



FIRST FLOOR

Bedroom 1.

2.77m × 3.40m 9' 1" × 11' 2"

Bedroom 2

3.23m × 3.27m 10' 7" × 10' 9"

Bedroom 3 max.

2.67m × 2.80m 8' 9" × 9' 2"



Discover more about this home



The Trusdale

4 BEDROOM DETACHED HOME, TOTAL 1,243 sq ft / 115.48m²



GROUND FLOOR

Lounge

3.46m × 6.09m 11' 4" × 20' 0"

Kitchen/Dining max.

3.58m × 6.09m 11' 9" × 20' 0"



FIRST FLOOR

Bedroom 1

3.52m × 3.03m 11' 7" × 9' 11"

Bedroom 2 max.

3.64m × 2.95m 11' 11" × 9' 8"

Bedroom 3

2.51m × 3.05m 8'3" × 10'0"

Bedroom 4 max.

3.54m × 2.25m 11' 7" × 7' 5"



Discover more about this home



The Elliston

4 BEDROOM DETACHED HOME, TOTAL 1,249 sq ft / 116.03m²







GROUND FLOOR

Lounge max.

3.81m × 4.26m 12' 6" × 14' 0"

Kitchen/Dining

4.89m × 2.90m 16' 1" × 9' 6"

FIRST FLOOR

Bedroom 2

2.73m × 2.46m 9' 0" × 8' 1"

Bedroom 3 max.

2.34m × 3.31m 7' 8" × 10' 10"

Bedroom 4 max.

2.45m × 3.31m 8' 1" × 10' 10"

SECOND FLOOR

Bedroom 1

3.89m × 5.43m 12' 9" × 17' 10"



Discover more about this home



The Shilford

4 BEDROOM DETACHED HOME, TOTAL 1,449 sq ft / 134.62m²



GROUND FLOOR

Lounge 3.21m × 4.93m	10' 6" × 16' 2"
Kitchen/Dining 8.25m × 3.34m	27' 1" × 10' 11"
Study 3.21m × 2.04m	10' 6" × 6' 8"



FIRST FLOOR

Bedroom 1 3.28m × 3.20m	10' 9" × 10' 6"
Bedroom 2 3.39m × 3.38m	11' 1" × 11' 1"
Bedroom 3 3.27m × 3.81m	10' 9" × 12' 6"
Bedroom 4 3.35m × 2.56m	11'0" × 8' 5"





The Warkford

4 BEDROOM DETACHED HOME, TOTAL 1,462 sq ft / 135.82m²



GROUND FLOOR

GROOMD 1 LOO	11
Lounge	
3.28m × 4.92m	10' 9" × 16' 2"
Kitchen 2.89m × 4.30m	9' 4" × 14' 1"
Dining 3.38m × 3.13m	11' 1" × 10' 3"
Study 3.23m × 2.50m	10' 9" × 8' 2"



FIRST FLOOR

Bedroom 1 3.34m × 3.90m	10' 11" × 12' 9"
Bedroom 2 3.34m × 3.56m	10' 11" × 11' 8"
Bedroom 3 3.35m × 2.90m	11' 0" × 9' 6"
Bedroom 4 3.35m × 2.27m	11' 0" × 7' 5"



Discover more about this home



The Raynford

4 BEDROOM DETACHED HOME, TOTAL 1,652sq ft / 153.48m²





GROUND FLOOR

Lounge 3.84m × 4.12m	12' 7" × 13' 6"
Family room 3.86m × 2.85m	12' 8" × 9' 4"
Kitchen/Dining 6.60m × 3.48m	21' 8" × 11' 5"
Study 3.84m × 2.30m	12' 7" × 7' 6"

FIRST FLOOR

TIKSTILOOK	
Bedroom 1	
3.90m × 3.35m	12' 10" × 11' 0"
Bedroom 2 3.32m × 3.54m	10' 11" × 11' 7"
Bedroom 3	
3.84m × 3.66m	12' 7" × 12' 0"
Bedroom 4	
2.20m × 3.84m	7' 2" × 12' 7"



Discover more about this home



The Garrton

5 BEDROOM DETACHED HOME, TOTAL 1,825 sq ft / 169.55m²







GROUND FLOOR

Lounge

3.34m × 4.74m 11' 0" × 15' 7"

Kitchen/Dining min.

8.34m × 2.85m 27' 4" × 9' 4"

Study

2.73m × 2.31m 9' 0" × 7' 7"

FIRST FLOOR

Bedroom 1

3.34m × 3.98m 11' 0" × 13' 1"

Bedroom 4

2.75m × 3.62m 9' 0" × 11' 11"

Bedroom 5

2.54m × 2.98m 8' 4" × 9' 9"

SECOND FLOOR

Bedroom 2

3.36m × 4.59m 11' 1" × 15' 1"

Bedroom 3

3.65m × 2.78m 12' 0" × 9' 2"

Discover more about this home

Ways to buy


Everyone knows buying a new home is an exciting time. But it can be a stressful one too, which is why our Sales Executives and Customer Relations managers are there to help every step of the way, from your initial enquiry right through to opening the front door of your new home for the first time.



First time buyer?

Here's how we can help

Existing home owner?



Special Offers are subject to Terms and Conditions, and they cannot be combined with other offers/schemes. Please speak to your sales executive for further details.

Take your next step



Find your dream home on our website.



Book an appointment to view our show homes.



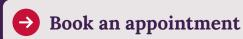
Take a virtual tour of our homes from the comfort of your sofa.

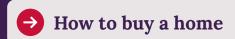


Have your questions answered by calling our sales executives on **01234 383 443.**



Find out how we can get you moving with our buying schemes.











CROMWELL PLACE Wixams, Bedfordshire, MK42 6GU
CONTACT US ON 01234 383 443

