


SOUTHERN HOUSING new homes



Stylish living in London's East-End

Arcadia View is a contemporary and sought-after development featuring 44 brand new 1, 2 & 3 bedroom Shared Ownership apartments, located within a dynamic East London community.

Nestled in Hackney, surrounded by picturesque nature reserves, recreational grounds, and the lively neighbourhood of Clapton, this exciting development is a perfect place to call home.



Hackney

(Haca/Hacon)



Settlement in Hackney dates all the way back to the Saxon era. The borough was mainly farmland during the Roman era, and was used to provide crops for the Roman city of Londinium.

Two major roads were constructed through Hackney to provide transport. The name 'Hackney' derives from an island in the River Lea, and the name of the Dane (Haca/Hacon), who owned it. It was first recorded in 1198 AD.

During Medieval times, Hackney was mostly rural pastures, with a small population. As industrialisation came to areas surrounding the River Lea, industry and factories were constructed in Hackney because of its close proximity to central London.

By the 19th century and throughout the Victorian era, Hackney's population grew considerably, as more buildings were constructed on farmland to create the urbanisation we know today.





Clapton, in the London Borough of Hackney, is rich in community spirit with a lively and bustling atmosphere that makes it home to pop-ups, art galleries, cool cafés and hip bars and restaurants.

As well as the wide open spaces of Millfields Park and Hackney Marshes, residents living in Arcadia View also have close access to plenty of eateries and shops along the River Lea, as well as Broadway Market, which sells fresh produce.

London Fields Lido is close by if you fancy a dip, and Hackney City Farm is a great day out for animal lovers and families.





Clapton on your doorstep

With one of the largest amounts of green open space in London.

Hackney itself boasts 282 hectares of green space and 58 parks. Among these is the historical Springfield Park, known for its White Lodge Mansion and classic Victorian style. Another notable park is Clissold Park, which features Clissold House, fallow deer, and a new paddling pool that is under construction.

Arcadia View enjoys close proximity to Hackney Marshes & Millfields Park

282

hectares of green space

27.5 miles

of the River Lee cuts through Hackney

58

parks & gardens

82

football, rugby & cricket pitches on Hackney Marshes

Enjoy a green future in Clapton

Look local

Arcadia View enjoys close convenience to recreational parks and open spaces, as well as close proximity to the heart of London. Ideal for families and commuters.

Residents are close to many shops, bars and restaurants of Lower and Upper Clapton, as well as Harvey & Mills shopping centre.

Sports lovers and families will enjoy the facilities available at Lee Valley Ice Centre. Clapton and Homerton train stations are within walking distance of the development, while Hackney Marsh offers one of the largest selection of football pitches in Europe.

Green spaces uncovered

- 01 LEE VALLEY PARK
- 02 HACKNEY DOWNS PARK
- 03 MILLFIELDS PARK
- 04 MIDDLESEX FILTER BEDS NATURE RESERVE
- 05 SPRINGFIELD PARK
- 06 STOKE NEWINGTON COMMON
- 07 ST. JOHN AT HACKNEY CHURCHYARD GARDENS
- 08 HACKNEY MARSHES
- 09 WALTHAMSTOW MARSHES
- 10 WALTHAMSTOW WETLANDS
- 11 ABNEY PARK CEMETERY TRUST
- 12 CLISSOLD PARK
- 13 LEYTON JUBILEE PARK
- 14 WOODBURY WETLANDS
- 15 VICTORIA PARK
- 16 NORTH MILLFIELDS RECREATION GROUND
- 17 SOUTH MILLFIELDS RECREATION GROUND

Local amenities

- 01 L'EPICERIE 56
- 02 THE CROOKED BILLET
- 03 MY EX BAR
- 04 SHAKE SHACK
- 05 LEE VALLEY ICE CENTRE
- 06 KIDZMANIA



Eat, drink & enjoy life

Everything you need, close to home.



L'EPICERIE 56 LONDON 3 min drive*

Cuisine: French

For 13 years this deli and cafe has been home to traditionally-made and organic French cheese, wine, antipasti, quiche, bread and baked goods. Outdoor seating available.

lepicerie56.com




THE CROOKED BILLET 6 min drive*

02

Cuisine: British

A recently restored traditional British pub serving local ale and beer, as well as British and European food. Features a beer garden and ping pong table

e5crookedbillet.co.uk



MY EX. BAR 4 min drive* 03

Activity: Cocktail bar

What bar would be complete without a few signature gems? This award-winning bar has created a new, and twist to the traditional, signature cocktail menu! A place to relax after work with a drink in hand, or enjoy the local music scene with some the best talents around.

myexbar.com/



04

Cuisine: British

Set overlooking the River Lea, you'll find this classic British pub. Offering a beer garden with ample selection of food and drink for you to enjoy.

princessofwalesclapton.co.uk

LEE VALLEY ICE CENTRE 3 min drive*

05

Activity: Ice skating rink

Have fun with the whole family at this international sized ice rink, which offers open and teaching sessions, as well as disco nights on Fridays and Saturdays.

visitleevalley.org.uk/ice



KIDZMANIA 5 min drive* 06

Activity: Kids' play centre

A soft play centre in the heart of Hackney featuring slides, tunnels, pillars and ball pits, with free Wi-Fi and an on-site cafe for grown-ups.

kidzmania.co.uk



Arcadia View is in the catchment area for a wide range of good and outstanding Ofsted rated schools.

Children of all ages will enjoy living in Arcadia View and the Hackney area, which is home to multiple educational institutions that are proud of their students and staff's expertise in education. The area boasts many good and outstanding Ofsted rated schools, where your child will receive the encouragement and support they need to fulfil their potential.

Arcadia View is close to the following educational institutions, serving a range of ages.

SYBOURN INFANT SCHOOL AND EARLY YEARS UNIT

Distance: 1.2 miles | Ages: 0–3 | Ofsted: Good

A caring and committed education institution that encourages learning through play and interaction.

MILLFIELDS COMMUNITY SCHOOL

Distance: 0.5 miles | Ages: 3–11 | Ofsted: Good

A supportive institution that has high aspirations and ambitions for all who attend, with no child left behind. Every child is given opportunities to achieve their full potential.

AL FALAH PRIMARY SCHOOL

Distance: 0.6 miles | Ages: 5–11 | Ofsted: Good

An independent Islamic primary school that focuses on the spiritual and educational development of pupils based on teachings of Islam.

BADEN POWELL PRIMARY SCHOOL

Distance: 0.6 miles | Ages: 3–11 | Ofsted: Good

A school that encourages pupils to 'reach for the stars' while providing an excellent education experience that promotes equality, self-esteem and aspirations.

ST SCHOLASTICA'S CATHOLIC PRIMARY SCHOOL

Distance: 0.7 miles | Ages: 3–11 | Ofsted: Good

Teachers at St Scholastica's are caring and committed to teaching each pupil to develop their unique talents and abilities.

SYBOURN PRIMARY SCHOOL AND EARLY EXCELLENCE CENTRE

Distance: 0.9 miles | Ages: 3–11 | Ofsted: Good

An inclusive community school where all children are encouraged to explore their talents and abilities. Children are challenged to become autonomous learners through a varied curriculum.

NORTHWOLD PRIMARY SCHOOL

Distance: 0.9 miles | Ages: 3-11 | Ofsted: Good

A dedicated establishment where children can develop confidence in their ability while enjoying their learning experience.

THE CITY ACADEMY, HACKNEY

Distance: 1.1 miles | Ages: 11–18 | Ofsted: Outstanding

The City Academy, Hackney offers all students an outstanding opportunity to learn and achieve in a purpose-built environment with access to the highest standards of teaching, support and challenge.

BSIX SIXTH FORM COLLEGE

Distance: 0.5 miles | Ages: 16+ | Ofsted: Good

BSix Sixth Form College believes that every student should have the opportunity to pursue their talents in order to develop their personal character.

Connecting to the big city & beyond

With London's best sights, attractions and activities close by, Arcadia View is ideal for a day out in the city or regular commuting.

From Clapton Overground

LONDON LIVERPOOL STREET

The bright lights of the Capital are just a short train ride away giving you access to everything London has to offer.

SOUTHEND-ON-SEA

Take a trip to the longest pier in the world from Lower Clapton. Experience the sights of Southend-on-Sea and the famous Adventure Island theme park.

From Hackney Central

STRATFORD

From green open space and shopping to dining and drinks, you'll find everything you need in Stratford.

BOND STREET

London's famous street for its wealth of elegant stores, jewellers, arts and antiques.



Specification



KITCHEN

- Commodore handless kitchen in Moon Light Grey
- Blanco Norte Silestone worktop and upstand
- Stainless Steel 1.5 bowl sink and Grohe mixer tap
- Bosch washer/dryer*
- Bosch Integrated fridge/freezer
- Bosch Integrated Dishwasher
- Bosch Integrated Single Multi Function Brushed Steel oven
- Bosch compact microwave oven
- Bosch 4 Zone Quick-Therm Black Glass hob
- Bosch Integrated Telescopic Hood
- Eco Bin provided within base unit
- White or grey glass splashback (1 bed flats have white, and 2 & 3 beds have grey)

BATHROOM

- Ideal Standard Tesi soft close WC
- Ideal Standard Tesi basin with Grohe Eurosmart tap
- Ideal Standard Tesi bath with Grohe Eurosmart bath mixer
- Manhatten shower with Rainshower Smartactive 130 shower mixer
- Manhattan square top bath screen
- White laminate counter top
- Shaver socket
- Full height mirror with LED spotlights above
- Heated towel rail
- Urano Silver & Urano Linear Silver tiles to walls
- Tile flooring

EN SUITE

- Ideal Standard Tesi soft close WC
- Ideal Standard Tesi basin with Grohe Eurosmart tap
- Manhatten shower tray with Rainshower Smartactive 130 shower mixer
- Merlyn MBOX Sliding Shower Door
- White laminate counter top
- Shaver socket
- Full height mirror with LED spotlights above
- Heated towel rail
- Vic Gris tiles to walls
- Tile flooring

BEDROOM


- Built-in mirrored sliding door wardrobe to master bedroom
- Stainfree Abingdon carpets
- TV and BT socket

ELECTRICAL

- LED downlights in kitchen/living/dining areas and hallways
- Pendant lighting to bedrooms
- Wall Light to balconies and terraces

INTERNAL FINISHES


- Dulux White paint to ceilings and walls
- Haro laminate flooring to kitchen/living/ dining areas and hallways











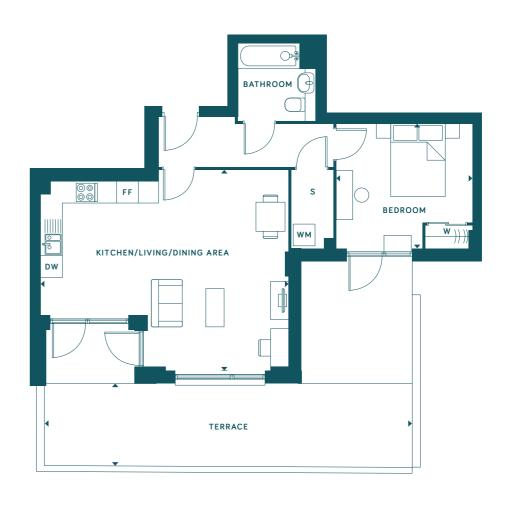




Plot A0 / 1

ONE BEDROOM APARTMENT







| TOTAL INDOOR AREA: 59.7 SQ M 643 SQ FT | |
|--|---------------------------------|
| KITCHEN/LIVING/DINING ARE | A 6.79m x 5.54m / 22'4" x 18'2" |
| BEDROOM | 3.75m x 3.41m / 12'4" x 11'2" |
| TERRACE | 10.13m x 2.27m / 33'3" x 7'5" |

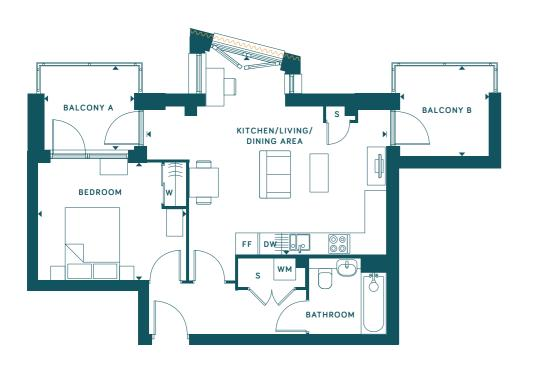
KEY: DW - DISHWASHER / FF - FRIDGE FREEZER / S - STORE / W - WARDROBE / WM - WASHING MACHINE

Window sizes may differ for each plot and room. Speak to the sales team to find out more. Floorplans shown are indicative only. Balcony and terrace sizes are approximate and may vary, while locations may differ from those illustrated. Dimensions given throughout are approximate. The information contained within this document does not constitute part of any offer, contract or warranty. Whist the plans have been prepared with all due care for the convenience of the intending purchasers, the information contained herein is a preliminary guide only. The developer reserves the right to make changes to these plans prior to exchange of contracts. For exact plot specification, details of external and internal finishes, dimensions and floorplan differences, please speak to a member of our Sales Team for more details.

Plot A1 / 4

ONE BEDROOM APARTMENT









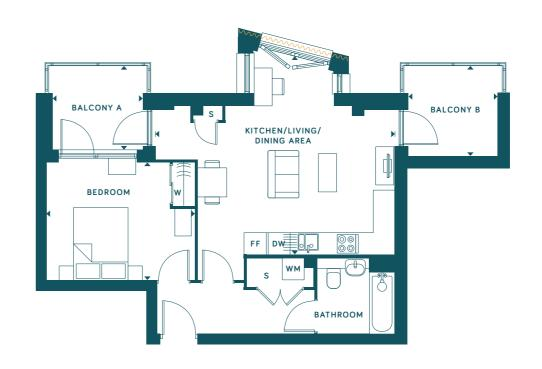
| TOTAL INDOOR AREA: 54.1 SQ M 582 SQ FT | |
|--|--------------------------------|
| KITCHEN/LIVING/DINING AREA | 6.60m x 5.47m / 21'8" x 17'11" |
| BEDROOM | 4.07m x 3.25m / 13'4" x 10'8" |
| BALCONY A | 2.48m x 2.27m / 8'2" x 7'5" |
| BALCONY B | 2.50m x 2.48m / 8'3" x 8'2" |

KEY: DW — DISHWASHER / WM — EXTERNAL SHUTTERS TO JULIET BALCONY / FF — FRIDGE FREEZER / S — STORE / W — WARDROBE / WM — WASHING MACHINE

Plot A2 / 4

ONE BEDROOM APARTMENT









| TOTAL INDOOR AREA: 54.1 SQ M 582 SQ FT | |
|--|--------------------------------|
| KITCHEN/LIVING/DINING AREA | 6.60m x 5.47m / 21'8" x 17'11" |
| BEDROOM | 4.07m x 3.25m / 13'4" x 10'8" |
| BALCONY A | 2.48m x 2.27 / 8'2" x 7'5" |
| BALCONY B | 2.50m x 2.48m / 8'3" x 8'2" |

KEY: DW — DISHWASHER / WWW — EXTERNAL SHUTTERS TO JULIET BALCONY / FF — FRIDGE FREEZER / S — STORE / W — WARDROBE / WM — WASHING MACHINE

Plot A3 / 4

ONE BEDROOM APARTMENT



BEDROOM W KITCHEN/LIVING/DINING AREA STORE BEDROOM BEDROOM BATHROOM





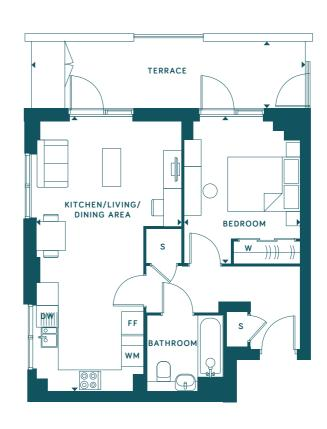
TOTAL INDOOR AREA: 52.4 SQ M | 583 SQ FT KITCHEN/LIVING/DINING AREA 6.59m x 4.25m / 21'8" x 13'11" BEDROOM 4.07m x 3.25m / 13'4" x 10'8" BALCONY 2.48m x 2.27m / 8'2" x 7'5"

 ${\it KEY: DW-DISHWASHER / FF-FRIDGE FREEZER / S-STORE / W-WARDROBE / WM-WASHING MACHINE } \\$

Plot B0 / 2

ONE BEDROOM APARTMENT





| B3/2 B3/3 |
|-------------|
| SECOND FL00 |
| FIRST FLOOR |
| GROUND FLOO |
| BLOCK B |
| N |

THIRD FLOOR

| TOTAL INDOOR AREA: 51.3 SQ M 553 SQ FT | |
|--|--------------------------------|
| KITCHEN/LIVING/DINING AREA | 7.59m x 3.99m / 24'11" x 13'1" |
| BEDROOM | 4.05m x 3.19m / 13'4" x 10'6" |
| TERRACE | 7.55m x 1.86m / 24'9" x 6'1" |

 ${\sf KEY: DW-DISHWASHER \ / \ FF-FRIDGE \ FREEZER \ / \ S-STORE \ / \ W-WARDROBE \ / \ WM-WASHING \ MACHINE }$

Plot C1 / 3

ONE BEDROOM APARTMENT



BALCONY

THIRD FLOOR C3/3 C3/2 SECOND FLOOR









00R 22/4 22/5 200R 21/4 21/5 00R DINING AREA 00R BEDROOM BEDROOM



BALCONY

Plot C2 / 3





| PLOT C1 / 3 TOTAL INDOOR AREA: 49.6 SQ M 534 SQ FT | |
|--|--------------------------------|
| KITCHEN/LIVING/DINING AREA 7.42m x 4.02m / 24'4" x 13'2" | |
| BEDROOM | 4.11m x 3.30m / 13'6" x 10'10" |
| BALCONY | 2.48m x 2.45m / 8'2" x 8'0" |

FF

KITCHEN/LIVING/ DINING AREA

BEDROOM

KEY: DW — DISHWASHER / WWW — EXTERNAL SHUTTERS TO JULIET BALCONY / FF — FRIDGE FREEZER / S — STORE / W — WARDROBE / WM — WASHING MACHINE

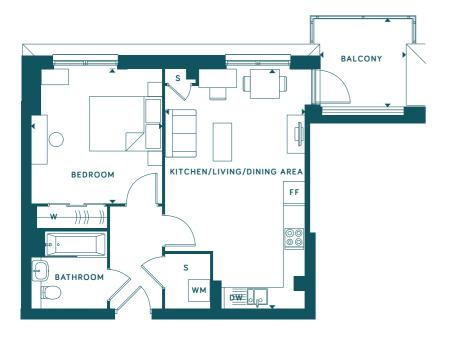
| TOTAL INDOOR AREA: 49.6 SQ M 534 SQ FT | |
|--|--------------------------------|
| KITCHEN/LIVING/DINING AREA | 7.65m x 4.02m / 25'1" x 13'2" |
| BEDROOM | 4.11m x 3.30m / 13'6" x 10'10" |
| BALCONY | 2.48m x 2.45m / 8'2" x 8'0" |

KEY: DW — DISHWASHER / vvvv — EXTERNAL SHUTTERS TO JULIET BALCONY / FF — FRIDGE FREEZER / S — STORE / W — WARDROBE / WM — WASHING MACHINE

Plot C3/3

ONE BEDROOM APARTMENT









| TOTAL INDOOR AREA: 49.6 SQ M 534 SQ FT | |
|--|--------------------------------|
| KITCHEN/LIVING/DINING AREA 6.60m x 3.86m / 21'8" x 12'8" | |
| BEDROOM | 3.69m x 3.61m / 12'1" x 11'10" |
| BALCONY | 2.48m x 2.45m / 8'2" x 8'0" |

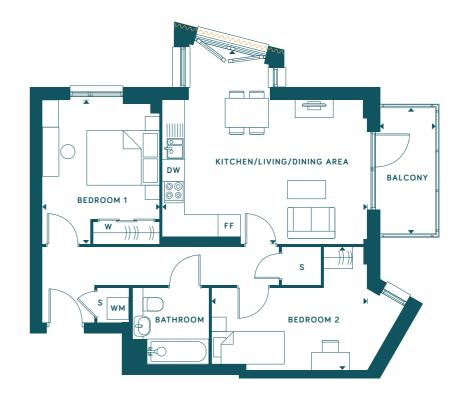
 ${\it KEY: DW-DISHWASHER / FF-FRIDGE FREEZER / S-STORE / W-WARDROBE / WM-WASHING MACHINE } \\$





Plot A1 / 5 TWO BEDROOM APARTMENT







| TOTAL INDOOR AREA: 66.6 SQ M 717 SQ FT | |
|--|--------------------------------|
| KITCHEN/LIVING/DINING AREA | 5.63m x 5.13m / 18'6" x 16'10" |
| BEDROOM 1 | 3.95m x 3.24m / 13'0" x 10'8" |
| BEDROOM 2 | 4.29m x 2.26m / 14'1" x 7'5" |
| BALCONY | 3.53m x 1.55m / 11'7" x 5'1" |

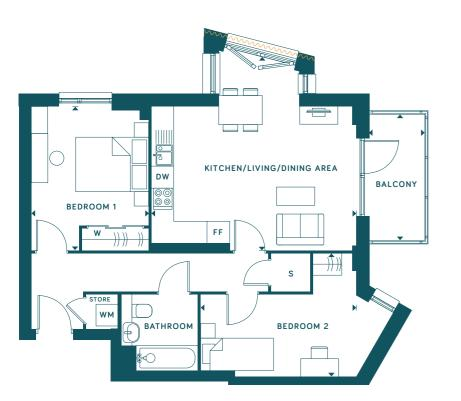
KEY: DW — DISHWASHER / WWW — EXTERNAL SHUTTERS TO JULIET BALCONY / FF — FRIDGE FREEZER / S — STORE / W — WARDROBE / WM — WASHING MACHINE

Window sizes may differ for each plot and room. Speak to the sales team to find out more. Floorplans shown are indicative only. Balcony and terrace sizes are approximate and may vary, while locations may differ from those illustrated. Dimensions given throughout are approximate. The information contained within this document does not constitute part of any offer, contract or warranty. Whist the plans have been prepared with all due care for the convenience of the intending purchasers, the information contained herein is a preliminary guide only. The developer reserves the right to make changes to these plans prior to exchange of contracts. For exact plot specification, details of external and internal finishes, dimensions and floorplan differences, please speak to a member of our Sales Team for more details.

Plot A2 / 5

TWO BEDROOM APARTMENT









| TOTAL INDOOR AREA: 66.5 SQ M 717 SQ FT | |
|--|-------------------------------|
| KITCHEN/LIVING/DINING AREA | 5.63m x 5.32m / 18'6" x 17'6" |
| BEDROOM 1 | 3.95m x 3.24m / 13'0" x 10'8" |
| BEDROOM 2 | 4.29m x 2.26m / 14'1" x 7'5" |
| BALCONY | 3.53m x 1.55m / 11'7" x 5'1" |

KEY: DW — DISHWASHER / WWW — EXTERNAL SHUTTERS TO JULIET BALCONY / FF — FRIDGE FREEZER / S — STORE / W — WARDROBE / WM — WASHING MACHINE







| THIRD FLOOR |
|--|
| A3/3 A3/4 A3/5 A3/2 A3/1 A3/6 |
| SECOND FLOOR A2/3 A2/4 A2/5 A2/2 A2/1 A2/6 |
| FIRST FLOOR A1/3 A1/4 A1/5 A1/2 A1/1 A1/5 |
| GROUND FLOOR |
| BLOCK A |
| |

| TOTAL INDOOR AREA: 62.7 SQ M 675 SQ FT | |
|--|--------------------------------|
| KITCHEN/LIVING/DINING AREA | 4.89m x 4.59m / 16'1" x 15'1" |
| BEDROOM 1 | 4.25m x 3.69m / 13'11" x 12'1" |
| BEDROOM 2 | 3.68m x 2.46m / 12'1" x 8'1" |
| BALCONY A | 3.53m x 1.55m / 11'7" x 5'1" |
| BALCONY B | 2.48m x 2.25m / 8'2" x 7'5" |



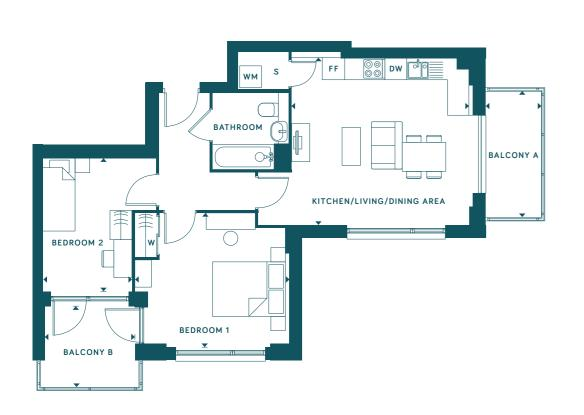
Plot A2 / 6

TWO BEDROOM APARTMENT



Plot A3 / 6 TWO BEDROOM APARTMENT

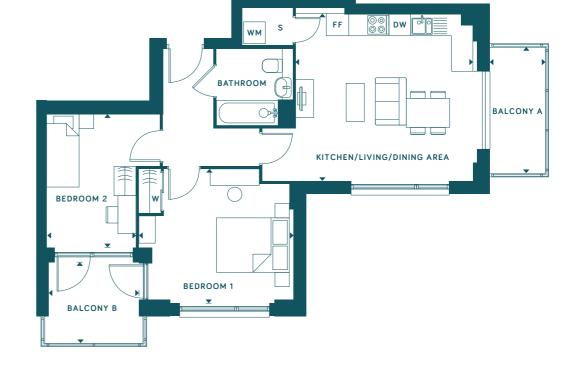








| 3/2 A3/1 A3/6 |
|---|
| COND FLOOR |
| IRST FLOOR 5 A1/4 A1/5 A1/6 A1/6 A1/6 A1/1 A1/6 A1/1 A1/1 A1/1 |
| ROUND FLOOR |
| BLOCK A |





| TOTAL INDOOR AREA: 62.7 SQ M 675 SQ FT | | |
|--|--------------------------------|--|
| KITCHEN/LIVING/DINING AREA | 4.89m x 4.59m / 16'1" x 15'1" | |
| BEDROOM 1 | 4.25m x 3.69m / 13'11" x 12'1" | |
| BEDROOM 2 | 3.68m x 2.46m / 12'1" x 8'1" | |
| BALCONY A | 3.53m x 1.55m / 11'7" x 5'1" | |
| BALCONY B | 2.48m x 2.25m / 8'2" x 7'5" | |

 ${\sf KEY: DW-DISHWASHER \ / \ FF-FRIDGE \ FREEZER \ / \ S-STORE \ / \ W-WARDROBE \ / \ WM-WASHING \ MACHINE }$

| TOTAL INDOOR AREA: 62.7 SQ M 675 SQ FT | | |
|--|--------------------------------|--|
| KITCHEN/LIVING/DINING AREA | 4.89m x 4.59m / 16'1" x 15'1" | |
| BEDROOM 1 | 4.25m x 3.69m / 13'11" x 12'1" | |
| BEDROOM 2 | 3.68m x 2.46m / 12'1" x 8'1" | |
| BALCONY A | 3.53m x 1.55m / 11'7" x 5'1" | |
| BALCONY B | 2.48m x 2.25m / 8'2" x 7'5" | |

 ${\it KEY: DW-DISHWASHER / FF-FRIDGE FREEZER / S-STORE / W-WARDROBE / WM-WASHING MACHINE } \\$

Plot A1 / 1

TWO BEDROOM APARTMENT



BEDROOM 2 BEDROOM 2





| TOTAL INDOOR AREA: 61.3 SQ M 660 SQ FT | | |
|--|--------------------------------|--|
| KITCHEN/LIVING/DINING AREA | 4.32m x 4.24m / 14'2" x 13'11" | |
| BEDROOM 1 | 4.14m x 3.55m / 13'7" x 118" | |
| BEDROOM 2 | 4.14m x 2.96m / 13'7" x 9'9" | |
| BALCONY | 2.48m x 2.25m / 8'2" x 7'5" | |

KEY: DW - DISHWASHER / FF - FRIDGE FREEZER / S - STORE / W - WARDROBE / WM - WASHING MACHINE

Plot A2 / 1 TWO BEDROOM APARTMENT







| TOTAL INDOOR AREA: 61.3 SQ M 660 SQ FT | | |
|--|--------------------------------|--|
| KITCHEN/LIVING/DINING AREA | 4.32m x 4.24m / 14'2" x 13'11" | |
| BEDROOM 1 | 4.14m x 3.55m / 13'7" x 118" | |
| BEDROOM 2 | 4.14m x 2.96m / 13'7" x 9'9" | |
| BALCONY | 2.48m x 2.25m / 8'2" x 7'5" | |

 ${\sf KEY: DW-DISHWASHER \ / \ FF-FRIDGE \ FREEZER \ / \ S-STORE \ / \ W-WARDROBE \ / \ WM-WASHING \ MACHINE }$



Plot A3 / 1

TWO BEDROOM APARTMENT



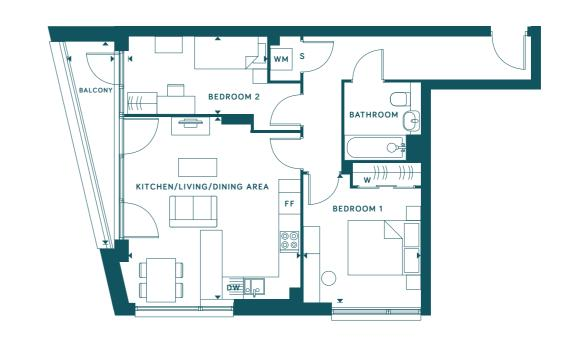
Plot A1 / 2 TWO BEDROOM APARTMENT













| TOTAL INDOOR AREA: 63.4 SQ M 682 SQ FT | |
|--|-------------------------------|
| KITCHEN/LIVING/DINING AREA | 5.01m x 4.76m / 16'5" x 15'8" |
| BEDROOM 1 | 3.53m x 3.23m / 11'7" x 10'7" |
| BEDROOM 2 | 3.83m x 2.14m / 12'7" x 7'0" |

| TOTAL INDOOR AREA: 63.4 SQ M 682 SQ FT | |
|--|-------------------------------|
| KITCHEN/LIVING/DINING AREA | 5.01m x 4.76m / 16'5" x 15'8" |
| BEDROOM 1 | 3.53m x 3.23m / 11'7" x 10'7" |
| BEDROOM 2 | 3.83m x 2.14m / 12'7" x 7'0" |
| BALCONY | 5.60m x 1.31m / 18'4" x 4'4" |

KEY: DW - DISHWASHER / FF - FRIDGE FREEZER / S - STORE / W - WARDROBE / WM - WASHING MACHINE

| TOTAL INDOOR AREA: 61.3 SQ M 660 SQ FT | | |
|--|--------------------------------|--|
| KITCHEN/LIVING/DINING AREA | 4.32m x 4.24m / 14'2" x 13'11" | |
| BEDROOM 1 | 4.14m x 3.55m / 13'7" x 118" | |
| BEDROOM 2 | 4.14m x 2.96m / 13'7" x 9'9" | |
| BALCONY | 2.48m x 2.25m / 8'2" x 7'5" | |

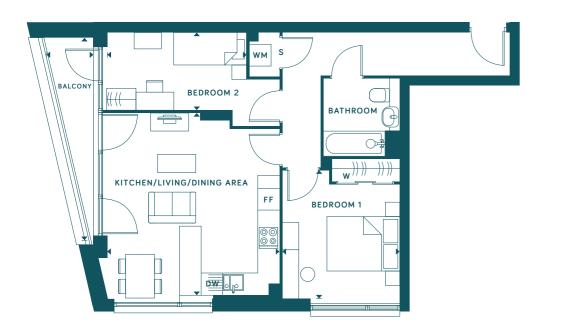
Plot A2 / 2

TWO BEDROOM APARTMENT







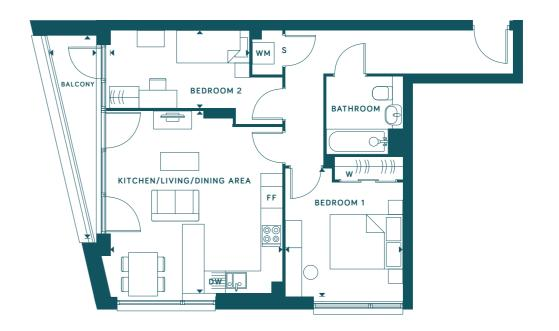














| \sim N |
|----------|
| |
| |
| |

| TOTAL INDOOR AREA: 63.4 SQ M 682 SQ FT | |
|--|-------------------------------|
| KITCHEN/LIVING/DINING AREA | 5.01m x 4.76m / 16'5" x 15'8" |
| BEDROOM 1 | 3.53m x 3.23m / 11'7" x 10'7" |
| BEDROOM 2 | 3.83m x 2.14m / 12'7" x 7'0" |
| BALCONY | 5.60m x 1.31m / 18'4" x 4'4" |

KEY: DW — DISHWASHER / FF — FRIDGE FREEZER / S — STORE / W — WARDROBE / WM — WASHING MACHINE

| TOTAL INDOOR AREA: 63.4 SQ M 682 SQ FT | | |
|--|-------------------------------|--|
| KITCHEN/LIVING/DINING AREA | 5.01m x 4.76m / 16'5" x 15'8" | |
| BEDROOM 1 | 3.53m x 3.23m / 11'7" x 10'7" | |
| BEDROOM 2 | 3.83m x 2.14m / 12'7" x 7'0" | |
| BALCONY | 5.60m x 1.31m / 18'4" x 4'4" | |

 ${\sf KEY:\ DW-DISHWASHER\ /\ FF-FRIDGE\ FREEZER\ /\ S-STORE\ /\ W-WARDROBE\ /\ WM-WASHING\ MACHINE}$

Plot A3 / 5

TWO BEDROOM APARTMENT







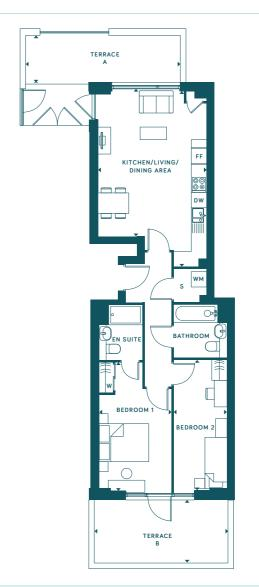


| TOTAL INDOOR AREA: 60.2 SQ M 648 SQ FT | | | |
|--|--------------------------------|--|--|
| KITCHEN/LIVING/DINING AREA 5.63m x 4.07m / 18'6" x 13'4" | | | |
| BEDROOM 1 | 4.29m x 2.93m / 14'1" x 9'7" | | |
| BEDROOM 2 | 3.60m x 3.24m / 11'10" x 10'8" | | |
| BALCONY | 3.53m x 1.55m / 11'7" x 5'1" | | |

 ${\it KEY: DW-DISHWASHER / FF-FRIDGE FREEZER / S-STORE / W-WARDROBE / WM-WASHING MACHINE } \\$

Plot B0 / 3 TWO BEDROOM APARTMENT

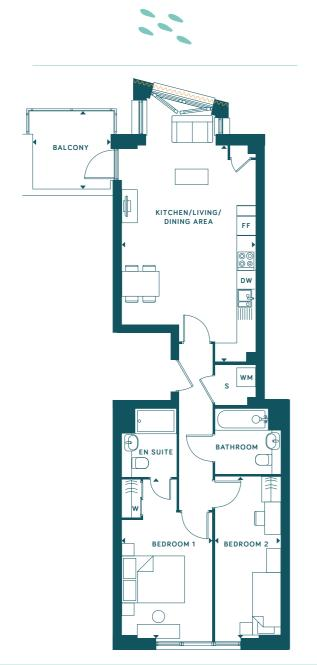




| TOTAL INDOOR AREA: 69.9 SQ M 753 SQ FT | | | |
|--|--------------------------------|--|--|
| KITCHEN/LIVING/DINING AREA 5.80m x 4.27m / 19'1" x 14'0" | | | |
| BEDROOM 1 | 4.01m x 2.89m / 13'2" x 9'6" | | |
| BEDROOM 2 | 5.15m x 2.10m / 16'11" x 6'11" | | |
| TERRACE A | 6.08m x 1.86m / 20'0" x 6'1" | | |
| TERRACE B | 5.25m x 2.52m / 17'3" x 8'2" | | |

Plot B1 / 3

TWO BEDROOM APARTMENT





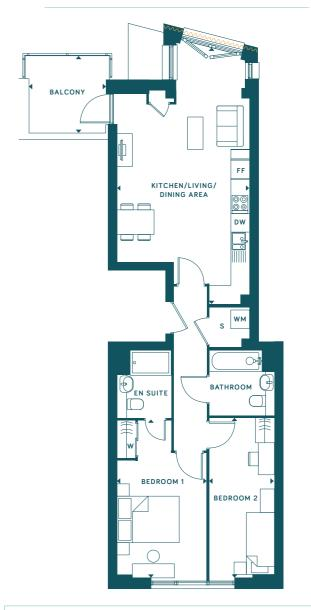
| TOTAL INDOOR AREA: 70.4 SQ M 758 SQ FT | | |
|--|--------------------------------|--|
| KITCHEN/LIVING/DINING AREA 6.88m x 4.27m / 22"7" x 14'0" | | |
| BEDROOM 1 | 4.01m x 2.89m / 13'2" x 9'6" | |
| BEDROOM 2 | 5.15m x 2.10m / 16'11" x 6'11" | |
| BALCONY | 2.51m x 2.48m / 8'3" x 8'2" | |

KEY: DW — DISHWASHER / WWW — EXTERNAL SHUTTERS TO JULIET BALCONY / FF — FRIDGE FREEZER / S — STORE / W — WARDROBE / WM — WASHING MACHINE

Window sizes may differ for each plot and room. Speak to the sales team to find out more. Floorplans shown are indicative only. Balcony and terrace sizes are approximate and may vary, while locations may differ from those illustrated. Dimensions given throughout are approximate. The information contained within this document does not constitute part of any offer, contract or warranty. Whist the plans have been prepared with all due care for the convenience of the intending purchasers, the information contained herein is a preliminary guide only. The developer reserves the right to make changes to these plans prior to exchange of contracts. For exact plot specification, details of external and internal finishes, dimensions and floorplan differences, please speak to a member of our Sales Team for more details.

Plot B2 / 3 TWO BEDROOM APARTMENT





| | TOTAL INDOOR AREA: 70.4 SQ M 758 SQ FT | | |
|---|--|--------------------------------|--|
| KITCHEN/LIVING/DINING AREA 8.27m x 4.27m / 27'2" x 14'0 | | | |
| BEDROC | DM 1 | 4.01m x 2.89m / 13'2" x 9'6" | |
| BEDROC | DM 2 | 5.15m x 2.10m / 16'11" x 6'11" | |
| BALCON | NY | 2.51m x 2.48m / 8'3" x 8'2" | |

KEY: DW — DISHWASHER / WWW — EXTERNAL SHUTTERS TO JULIET BALCONY / FF — FRIDGE FREEZER / S — STORE / W — WARDROBE / WM — WASHING MACHINE

Plot C1 / 1

TWO BEDROOM APARTMENT



BATHROOM BEDROOM 1 BEDROOM 2 BALCONY



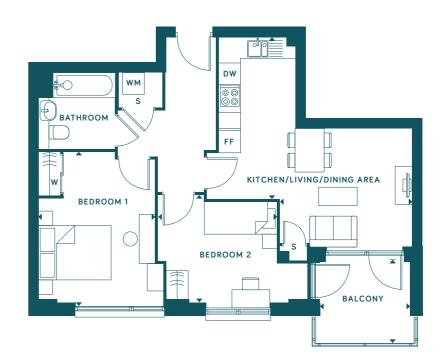


| TOTAL INDOOR AREA: 60.3 SQ M 649 SQ FT | | | |
|--|-------------------------------|--|--|
| KITCHEN/LIVING/DINING AREA 4.48m x 3.68m / 14'8" x 12'1" | | | |
| BEDROOM 1 | 4.26m x 3.20m / 14'0" x 10'6" | | |
| BEDROOM 2 | 3.28m x 2.97m / 10'9" x 9'9" | | |
| BALCONY 2.48m x 2.25m / 8'2" x 7'5" | | | |

KEY: DW - DISHWASHER / FF - FRIDGE FREEZER / S - STORE / W - WARDROBE / WM - WASHING MACHINE

Plot C2 / 1 TWO BEDROOM APARTMENT







| TOTAL INDOOR AREA: 60.3 SQ M 649 SQ FT | | | |
|--|-------------------------------|--|--|
| KITCHEN/LIVING/DINING AREA 4.48m x 3.68m / 14'8" x 12'1" | | | |
| BEDROOM 1 | 4.26m x 3.20m / 14'0" x 10'6" | | |
| BEDROOM 2 | 3.28m x 2.97m / 10'9" x 9'9" | | |
| BALCONY | 2.48m x 2.25m / 8'2" x 7'5" | | |

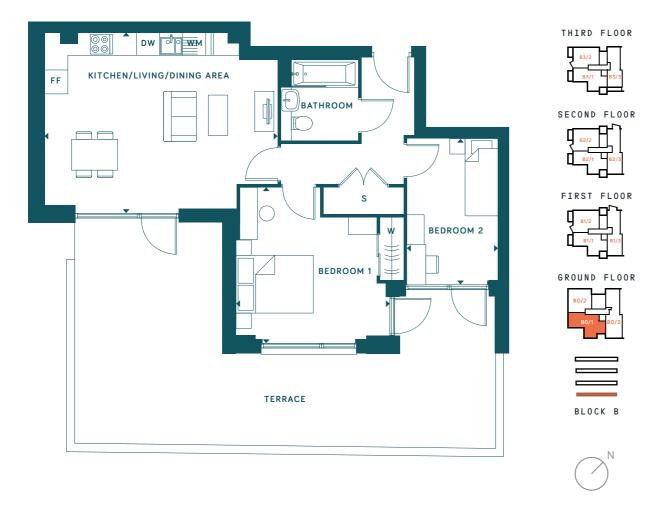
 ${\sf KEY: DW-DISHWASHER \ / \ FF-FRIDGE \ FREEZER \ / \ S-STORE \ / \ W-WARDROBE \ / \ WM-WASHING \ MACHINE }$



Plot B0 / 1

TWO BEDROOM APARTMENT





| TOTAL INDOOR AREA: 64.6 SQ M 695 SQ FT | | |
|--|--------------------------------|--|
| KITCHEN/LIVING/DINING AREA 6.24m x 4.69m / 20'6" x 15'5' | | |
| BEDROOM 1 | 4.00m x 3.94m / 14'3" x 12'11" | |
| BEDROOM 2 | 3.79m x 2.36m / 12'5" x 7'9" | |
| TERRACE A | 3.53m x 1.55m / 11'7" x 5'1" | |
| TERRACE B | 2.49m x 2.25m / 8'2" x 7'5" | |

KEY: DW - DISHWASHER / FF - FRIDGE FREEZER / S - STORE / W - WARDROBE / WM - WASHING MACHINE

Plot B1 / 1 TWO BEDROOM APARTMENT





| ======================================= | BEDROOM 2 BEDROOM 1 BALCONY B | GROUND FLOOR BO/2 BO/1 BO/3 BLOCK B |
|---|--------------------------------------|---|
| | | \bigcirc N |
| TOTA | L INDOOR AREA: 64.6 SQ M 695 SQ FT | |

| TOTAL INDOOR AREA: 64.6 SQ M 695 SQ FT | | |
|--|--------------------------------|--|
| KITCHEN/LIVING/DINING AREA 6.24m x 4.69m / 20'6" x 15'5" | | |
| BEDROOM 1 | 4.00m x 3.94m / 14'3" x 12'11" | |
| BEDROOM 2 | 3.79m x 2.36m / 12'5" x 7'9" | |
| BALCONY A | 3.53m x 1.55m / 11'7" x 5'1" | |
| BALCONY B | 2.49m x 2.25m / 8'2" x 7'5" | |

KEY: DW — DISHWASHER / FF — FRIDGE FREEZER / S — STORE / W — WARDROBE / WM — WASHING MACHINE / PRIVACY SCREEN



THIRD FLOOR

SECOND FLOOR

B1/2

Plot B2 / 1

TWO BEDROOM APARTMENT



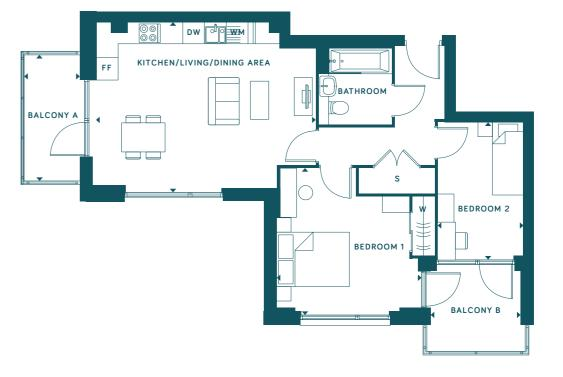
Plot B3 / 1 TWO BEDROOM APARTMENT













| 64.6 SQ M 695 SQ FT |
|--------------------------------|
| 6.24m x 4.69m / 20'6" x 15'5" |
| 4.00m x 3.94m / 14'3" x 12'11" |
| 3.79m x 2.36m / 12'5" x 7'9" |
| 3.53m x 1.55m / 11'7" x 5'1" |
| |

KEY: DW — DISHWASHER / FF — FRIDGE FREEZER / S — STORE / W — WARDROBE / WM — WASHING MACHINE / PRIVACY SCREEN

2.49m x 2.25m / 8'2" x 7'5"

BALCONY B

| TOTAL INDOOR AREA: 64.6 SQ M 695 SQ FT | |
|--|--------------------------------|
| KITCHEN/LIVING/DINING AREA | 6.24m x 4.69m / 20'6" x 15'5" |
| BEDROOM 1 | 4.00m x 3.94m / 14'3" x 12'11" |
| BEDROOM 2 | 3.79m x 2.36m / 12'5" x 7'9" |
| BALCONY A | 3.53m x 1.55m / 11'7" x 5'1" |
| BALCONY B | 2.49m x 2.25m / 8'2" x 7'5" |

Plot B1 / 2

TWO BEDROOM APARTMENT



BALCONY KITCHEN/LIVING/ DINING AREA BEDROOM 1 BEDROOM 2 BATHROOM

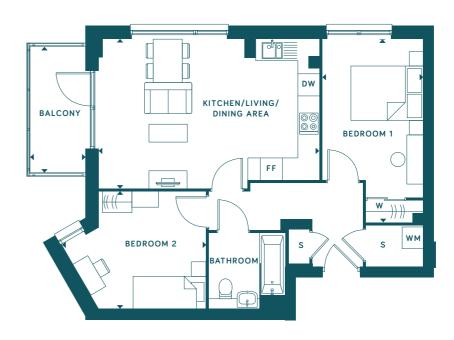




| TOTAL INDOOR AREA: 63.1 SQ M 679 SQ FT | |
|--|-------------------------------|
| KITCHEN/LIVING/DINING AREA | 6.08m x 4.12m / 20'0" x 13'6" |
| BEDROOM 1 | 5.06m x 2.79m / 16'7" x 9'2" |
| BEDROOM 2 | 3.98m x 3.24m / 13'1" x 10'8" |
| BALCONY | 3.53m x 1.50m / 11'7" x 4'11" |

Plot B2 / 2 TWO BEDROOM APARTMENT







THIRD FLOOR

| TOTAL INDOOR AREA: 63.1 SQ M 679 SQ FT | |
|--|-------------------------------|
| KITCHEN/LIVING/DINING AREA | 6.08m x 4.12m / 20'0" x 13'6" |
| BEDROOM 1 | 5.06m x 2.79m / 16'7" x 9'2" |
| BEDROOM 2 | 3.98m x 3.24m / 13'1" x 10'8" |
| BALCONY | 3.53m x 1.50m / 11'7" x 4'11" |

KEY: DW — DISHWASHER / FF — FRIDGE FREEZER / S — STORE / W — WARDROBE / WM — WASHING MACHINE / IIII — PRIVACY SCREEN



Plot C1 / 4

TWO BEDROOM APARTMENT









| TOTAL INDOOR AREA: 62.2 SQ M 670 SQ FT | | |
|--|--------------------------------|--|
| KITCHEN/LIVING/DINING AREA | 7.28m x 3.56m / 23'11" x 11'8" | |
| BEDROOM 1 | 4.42m x 3.05m / 14'6" x 10'0" | |
| BEDROOM 2 | 4.42m x 2.30m / 14'6" x 7'7" | |
| BALCONY | 3.83m x 1.68m / 12'7" x 5'6" | |

KEY: DW - DISHWASHER / FF - FRIDGE FREEZER / S - STORE / W - WARDROBE / WM - WASHING MACHINE

Plot C2 / 4 TWO BEDROOM APARTMENT







| TOTAL INDOOR AREA: 62.2 SQ M 670 SQ FT | |
|--|--------------------------------|
| KITCHEN/LIVING/DINING AREA | 7.28m x 3.56m / 23'11" x 11'8" |
| BEDROOM 1 | 4.42m x 3.05m / 14'6" x 10'0" |
| BEDROOM 2 | 4.42m x 2.30m / 14'6" x 7'7" |
| BALCONY | 3.83m x 1.68m / 12'7" x 5'6" |

KEY: B - BOILER / CYL - CYLINDER / F/F - FRIDGE FREEZER / S - STORE / W - WARDROBE



Plot C1 / 5

TWO BEDROOM APARTMENT



BATHROOM KITCHEN/LIVING/ DINING AREA BEDROOM 2 BEDROOM 1 BALCONY





| TOTAL INDOOR AREA: 61.0 SQ M 657 SQ FT | | |
|--|-------------------------------|--|
| KITCHEN/LIVING/DINING AREA | 6.54m x 4.30m / 21'6" x 14'1" | |
| BEDROOM 1 | 4.02m x 3.20m / 13'2" x 10'6" | |
| BEDROOM 2 | 4.02m x 2.48m / 13'2" x 8'2" | |
| BALCONY | 3.83m x 1.67m / 12'7" x 5'6" | |

KEY: DW - DISHWASHER / FF - FRIDGE FREEZER / S - STORE / W - WARDROBE / WM - WASHING MACHINE

Plot C2 / 5 TWO BEDROOM APARTMENT







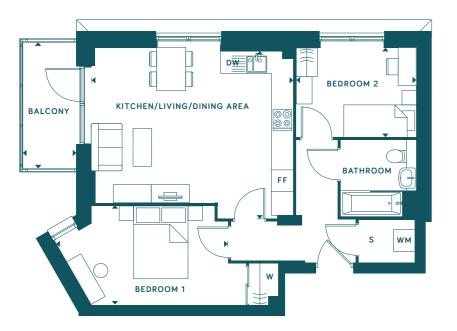
| 61.0 SQ M 657 SQ FT | | |
|-----------------------|-------------------------------|--|
| | 6.54m x 4.30m / 21'6" x 14'1" | |
| | 4.02m x 3.20m / 13'2" x 10'6" | |
| | 4.02m x 2.48m / 13'2" x 8'2" | |

| TOTAL INDOOR AREA: (| 61.0 SQ M 657 SQ FT |
|----------------------------|-------------------------------|
| KITCHEN/LIVING/DINING AREA | 6.54m x 4.30m / 21'6" x 14'1" |
| BEDROOM 1 | 4.02m x 3.20m / 13'2" x 10'6" |
| BEDROOM 2 | 4.02m x 2.48m / 13'2" x 8'2" |
| BALCONY | 3.83m x 1.67m / 12'7" x 5'6" |

Plot B3 / 2

TWO BEDROOM APARTMENT









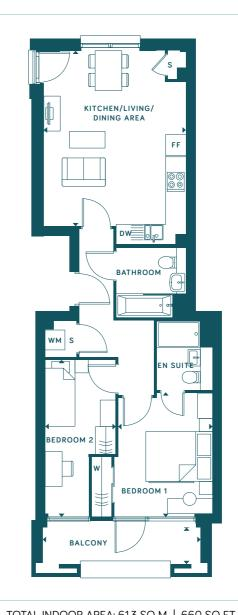
| TOTAL INDOOR AREA: 60.0 SQ M 646 SQ FT | |
|--|-------------------------------|
| KITCHEN/LIVING/DINING AREA | 5.55m x 4.60m / 18'3" x 15'1" |
| BEDROOM 1 | 4.72m x 2.75m / 15'6" x 9'0" |
| BEDROOM 2 | 3.31m x 2.46m / 10'11" x 8'1" |
| BALCONY | 3.53m x 1.50m / 11'7" x 4'11" |

KEY: DW - DISHWASHER / FF - FRIDGE FREEZER / S - STORE / W - WARDROBE / WM - WASHING MACHINE / PRIVACY SCREEN

Plot B3 / 3

TWO BEDROOM APARTMENT



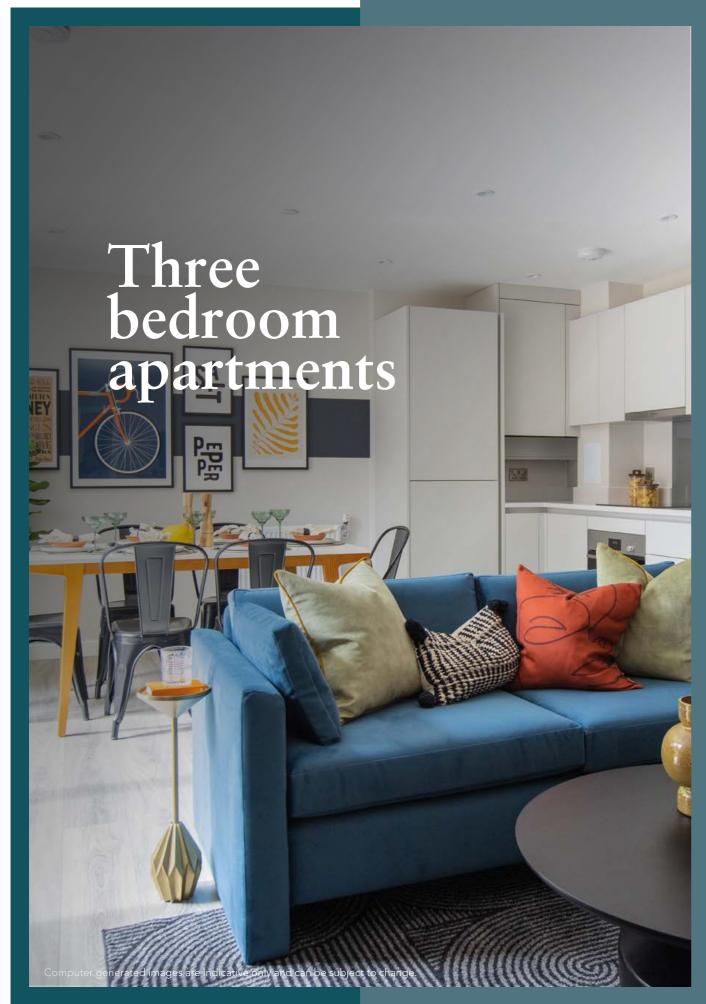


| B2/1 B2/3 |
|--------------|
| FIRST FLOOR |
| GROUND FLOOR |
| BLOCK B |
| N |
| |

THIRD FLOOR

SECOND FLOOR

| TOTAL INDOOR AREA: 6 | 51.3 SQ M 660 SQ FT |
|----------------------------|-------------------------------|
| KITCHEN/LIVING/DINING AREA | 5.82m x 4.27m / 19'1" x 14'0" |
| BEDROOM 1 | 3.7m x 2.83m / 12'3" x 9'4" |
| BEDROOM 2 | 4.72m x 2.12m / 15'6" x 6'11" |
| BALCONY | 4.75m x 1.11m / 15'7" x 3'5" |



Plot A1 / 3

THREE BEDROOM APARTMENT









| TOTAL INDOOR AREA: | 82 SQ M 883 SQ FT |
|----------------------------|-------------------------------|
| KITCHEN/LIVING/DINING AREA | 5.17m x 5.07m / 17'7" x 16'8" |
| BEDROOM 1 | 4.19m x 2.80m / 13'9" x 9'2" |
| BEDROOM 2 | 4.64m x 2.37m / 16'3" x 7'9" |
| BEDROOM 3 | 4.04m x 2.02m / 13'3" x 6'8" |
| BALCONY | 6.66m x 1.82m / 21'10" x 6'0" |
| | |

KEY: DW - DISHWASHER / FF - FRIDGE FREEZER / S - STORE / W - WARDROBE / WM - WASHING MACHINE

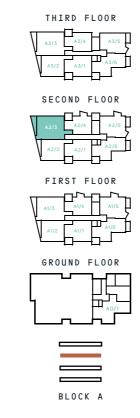
Window sizes may differ for each plot and room. Speak to the sales team to find out more. Floorplans shown are indicative only. Balcony and terrace sizes are approximate and may vary, while locations may differ from those illustrated. Dimensions given throughout are approximate. The information contained within this document does not constitute part of any offer, contract or warranty. Whist the plans have been prepared with all due care for the convenience of the intending purchasers, the information contained herein is a preliminary guide only. The developer reserves the right to make changes to these plans prior to exchange of contracts. For exact plot specification, details of external and internal finishes, dimensions and floorplan differences, please speak to a member of our Sales Team for more details.

Plot A2 / 3

THREE BEDROOM APARTMENT



BALCONY KITCHEN/LIVING/DINING AREA DW BEDROOM 2 BEDROOM 1 BEN SUITE BATHROOM S





| TOTAL INDOOR AREA: 82 SQ M 883 SQ FT | |
|--|-------------------------------|
| KITCHEN/LIVING/DINING AREA | 5.17m x 5.07m / 17'7" x 16'8" |
| BEDROOM 1 | 4.19m x 2.80m / 13'9" x 9'2" |
| BEDROOM 2 | 4.64m x 2.37m / 16'3" x 7'9" |
| BEDROOM 3 | 4.04m x 2.02m / 13'3" x 6'8" |
| BALCONY | 6.66m x 1.82m / 21'10" x 6'0" |

KEY: DW - DISHWASHER / FF - FRIDGE FREEZER / S - STORE / W - WARDROBE / WM - WASHING MACHINE

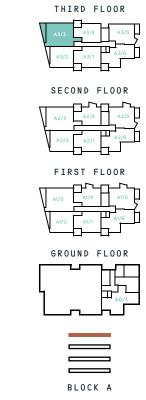
Plot A3 / 3

THREE BEDROOM APARTMENT





BALCONY





KEY: DW - DISHWASHER / FF - FRIDGE FREEZER / S - STORE / W - WARDROBE / WM - WASHING MACHINE

6.66m x 1.82m / 21'10" x 6'0"



Plot C1 / 2

THREE BEDROOM APARTMENT





| TOTAL INDOOR AREA: 9 | TOTAL INDOOR AREA: 95.0 SQ M 1023 SQ FT | | |
|----------------------------|---|--|--|
| KITCHEN/LIVING/DINING AREA | 7.54m x 4.80m / 24'9" x 15'9" | | |
| BEDROOM 1 | 4.60m x 3.38m / 15'1" x 11'1" | | |
| BEDROOM 2 | 4.33m x 3.20m / 14'2" x 10'6" | | |
| BEDROOM 3 | 3.37m x 2.58m / 11'1" x 8'6" | | |
| BALCONY A | 2.45m x 2.28m / 8'2" x 7'6" | | |
| BALCONY B | 2.46m x 2.25m / 8'2" x 7'5" | | |

C3/3

C3/3

SECOND FLOOR

C2/3

C2/4

C2/2

C2/1

C1/4

C1/2

C1/1

C1/5

GROUND FLOOR

C0/3

C0/2

C0/1

C0/4



${\it KEY: DW-DISHWASHER / FF-FRIDGE FREEZER / S-STORE / W-WARDROBE / WM-WASHING MACHINE } \\$

Plot C2 / 2

THREE BEDROOM APARTMENT





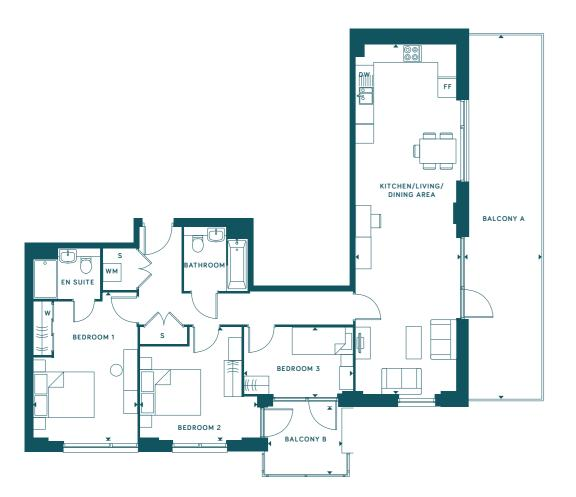
| TOTAL INDOOR AREA: 95.2 SQ M 1025 SQ FT | | |
|---|-------------------------------|--|
| KITCHEN/LIVING/DINING AREA | 7.54m x 4.80m / 24'9" x 15'9" | |
| BEDROOM 1 | 4.71m x 3.83m / 15'5" x 12'7" | |
| BEDROOM 2 | 4.95m x 2.93m / 16'3" x 9'7" | |
| BEDROOM 3 | 3.51m x 2.58m / 11'6" x 8'6" | |
| BALCONY A | 2.48m x 2.28m / 8'2" x 7'6" | |
| BALCONY B | 2.48m x 2.23m / 8'2" x 7'4" | |



Plot C3 / 1

THREE BEDROOM APARTMENT







THIRD FLOOR



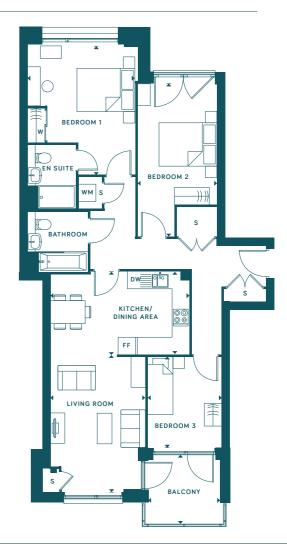
| TOTAL INDOOR AREA: 9 | TOTAL INDOOR AREA: 98.5 SQ M 1060 SQ FT | | |
|----------------------------|---|--|--|
| KITCHEN/LIVING/DINING AREA | 11.52m x 3.47m / 37'10" x 11'5" | | |
| BEDROOM 1 | 4.88m x 3.44m / 16'0" x 11'3" | | |
| BEDROOM 2 | 3.86m x 3.73m / 12'8" x 12'3" | | |
| BEDROOM 3 | 3.58m x 2.31m / 11'9" x 7'7" | | |
| BALCONY A | 11.98m x 2.38m / 39'3" x 7.10" | | |
| BALCONY B | 2.48m x 2.25m / 8'2" x 7'5" | | |

KEY: DW - DISHWASHER / FF - FRIDGE FREEZER / S - STORE / W - WARDROBE / WM - WASHING MACHINE

Plot C3 / 2

THREE BEDROOM APARTMENT





| TOTAL INDOOR AREA: 92.3 SQ M 994 SQ FT | | |
|--|--|--|
| 4.80m x 2.87m / 15'9" x 9'5" | | |
| 4.69m x 3.27m / 15'5" x 10'9" | | |
| 4.46m x 3.73m / 14'8" x 12'3" | | |
| 4.20m x 2.75m / 13'9" x 9'1" | | |
| 3.15m x 2.58m / 10'4" x 8'6" | | |
| 2.49m x 2.23m / 8'12" x 7'4" | | |
| | | |





All you need to know about Shared Ownership*

You can purchase a home at Arcadia View if you do not own a property and have a household income of less than £90,000 per annum[†].

You start by buying a share of the property (usually between 25% and 75%) and pay a subsidised rent to us on the rest. This helps reduce the amount of deposit you need (so you can save for it faster) and makes the monthly mortgage repayments more manageable.

The great thing about Shared Ownership is that, at any time in the future, you can buy additional shares in your home until you own all of it – we call this 'Staircasing'. As you purchase more shares,

the rent reduces, and when you own 100% of the property, you will not need to pay rent at all.


To begin the process, you will need to have a financial assessment to establish your affordability, have a deposit ready plus some further monies available to pay for legal and conveyance costs. Once we know how much you can afford and that you're approved for a mortgage, you can reserve a home with just a £500 reservation fee which goes towards the cost of the apartment.



About us

At Southern Housing, we know how important it is to find the perfect home. Our mission is to help you do just that by providing the best quality, affordable homes, while creating communities that people love.

Within our Southern Housing New Homes team, we provide homes to suit first time buyers, families and those looking for a bigger home through Shared Ownership, London Living Rent and Open Market Sale



Visit us

Arcadia View, Leagrave Street, Lower Clapton, E5 9QX





Driving From the M25

At junction 27, use the left two lanes to exit towards London (NE) Merge onto M11

At junction 4, use the right lane to take the A406 (S)/A406 (W) exit to N.Circular

Use the left two lanes to take the A104 exit towards Leytonstone

At the roundabout, take the first exit onto Woodford New Road/A104 $\,$

Turn left onto Hillstowe Street

Turn right onto Leagrave Street

By train From London Liverpool Street

Take the London Overground to Clapton rail station
Then walk south on Upper Clapton Road towards Gunton Road
Turn left onto Gunton Road
Turn left onto Casimir Road

Turn left onto Lea Bridge Road
Turn right onto Chatsworth Road

Turn left onto Leagrave Street

