Swingate Park


HELLINGLY, EAST SUSSEX

A beautiful collection of two, three and four bedroom homes nestled in the new village of Hellingly, East Sussex.



Contents

- Welcome to Swingate Park
- Personalise your home



Included as standard



Our homes



Ways to buy



Take your next step



Welcome to Swingate Park

Nestled within the beautiful East Sussex countryside, Swingate Park finds its home in the picturesque community of Hellingly, Hailsham.

The development is embraced by expansive green open spaces, with the homes featuring contemporary designs and interior layouts tailored to cater to a variety of needs.







Local countryside







Personalise your home

A new Taylor Wimpey home is a blank canvas, ready for you to put your stamp on even before you move in.

You can choose from a range of high quality options for your kitchen, bedroom and bathroom to suit your taste – and all from the comfort of your sofa. We offer dark and light kitchen units and patterned or plain tiles for your bathroom, so whatever your preferred style we've got you covered.

Using our innovative Options Online tool, you can visualise your new home room-by-room and customise each as you go. You can also choose your options with the help of your Sales Executive if you'd prefer.

Our customers have created some fantastic spaces in their homes and you can get inspiration from their choices by following us on Instagram. You can also check out a host of interior design tips on our website.







Options availability is subject to build stage of plots and options won't be available if plots have reached a certain build stage. Please contact the Sales Executive for further information.

Included as standard

From the external features to the finishing touches, every detail of our homes is designed with our customers in mind.

While you'll have the choice to upgrade some of our standard offerings, all of our houses are fitted with a range of high-quality features at no extra cost to you.

You'll find a complete list of all items that come as standard in your house below.



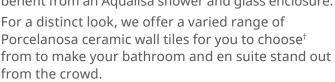
Kitchens

All of our kitchens are fitted with beautiful units and worktops and you can choose your preferred style and colour to create your perfect cooking and entertaining space.

A range of accessories including stylish splashbacks, a stainless steel sink and Taps, and lighting give your kitchen a clean, contemporary finish. You'll get a modern, energy efficient Zanussi oven with built-in gas hob and integrated hood and extractor fan too.

Bathrooms, en suites* and shower rooms*

Modern white sanitaryware, including a toilet, basin and bath with chrome Ideal Standard taps, give your main bathroom a clean look. The same sanitaryware is fitted in en suites and shower rooms which also benefit from an Aqualisa shower and glass enclosure. For a distinct look, we offer a varied range of Porcelanosa ceramic wall tiles for you to choose[†]







Garden*

The outside of your home is just as carefully considered as the inside. You'll get a fully turfed and landscaped front garden – including plants. The back garden includes a slabbed area and your privacy is protected by a garden fence.

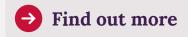
Specification of our houses

Kitchens	
Fitted kitchen with choice of door fronts*	✓
Choice of post formed laminate worktops with matching upstand*	✓
Chrome 1.5 bowl sink and tap	✓
Stainless steel electric single oven and built-in gas hob	✓
Integrated hood	✓
Stainless steel splashback above hob	✓
Carbon monoxide alarm	✓
Bathrooms, en suites, utility and cloakrooms	
Chrome mixer taps and fittings with click waste	✓
Choice of splashback tiling from selected range*	✓
Roca Modern white sanitaryware	✓
Thermostatic shower to ensuite shower cubicle [†] and over bath with screen and tiling	✓
Central heating/hot water system	
Fully programmable gas combination boiler providing hot water	✓
White thermostatic controlled radiators	✓
Mains pressure hot water system providing plumbing free roof space	✓
Cavity wall insulation	✓
Loft insulation in line with building regulations	✓
Triple glazed windows	✓
Electrical features	
Power points in line with NHBC requirements	✓
TV socket to living room and all bedrooms	✓
Master telephone socket to lounge	✓
CAT 5 Data Cabling (as indicated on service layout)	✓
Double USB socket to incorporate USB charging points in Kitchen and Bed 1	✓
Light and power socket to detached garages within curtilage area (site layout dictates)	✓
Pendant and batten lights throughout with white switches (as indicated on service layout)	✓
Loft light	✓

^{✓ =} Standard features * = Options, upgrades and colour choices are available subject to stage of construction † = Where applicable

Specification of our houses

Finishing touches		
Flat white finish to ceilings	✓	
White emulsion to walls	✓	
White paint to woodwork	✓	
White four panel doors with chrome ironmongery	✓	
External features		
Smooth finish buff concrete slabs to pathways and patios	✓	
Wiring provided to loft space, buyer to install aerial or satellite	✓	
Polished chrome door numerals	✓	
Front light with PIR sensor	✓	
Outside tap to rear garden	✓	
Electric vehicle charging points	✓	
PV panels	✓	
Cycle sheds to properties without garages [†]	✓	
Security and safety		
Mains operated Smoke and Heat detectors supplied in line with building regulations	✓	
Gardens, paths and drives		
Front planted/turfed as shown on the Landscaping Plan	✓	
Rear turfed and landscaped as shown on the Landscaping Plan	✓	
Timber boundary fencing or brick wall as per the External Works Plan	✓	
NHBC 10-year warranty		
NHBC 10-year Buildmark policy	✓	
Taylor Wimpey 2-year warranty from date of legal completion	✓	



✓ = Standard features * = Options, upgrades and colour choices are available subject to stage of construction † = Where applicable

Our homes













→ View the site plan



The Clayton

2 BEDROOM HOME, TOTAL 752 sq.ft. / 69.89m²





FIRST FLOOR

Kitchen/Dining Area

3.67m × 2.65m 12'0" × 8'8"

Living Room

3.67m × 3.34m 11'0" × 12'0"

Bedroom 1

4.48m min. × 3.21m 14'9" min. × 10'7"

Bedroom 2 max.

4.38m × 2.85m 14'5" × 9'5"



Discover more about this home



View our current availability



The Mapleford

2 BEDROOM HOME, TOTAL 864 sq.ft. / 80.26m²



GROUND FLOOR

Kitchen

4.02m × 2.45m 13'2" × 8'0"

Living/Dining Area

4.78m × 4.51m 15'9" × 14'10"



FIRST FLOOR

Bedroom 1 max.

3.73m × 3.32m 12'3" × 10'11"

Bedroom 2 max.

4.51m × 2.75m 14'10" × 9'0"



Discover more about this home



View our current availability



The Eynsford

3 BEDROOM HOME, TOTAL 972 sq.ft. / 90.26m²



GROUND FLOOR

Kitchen/Dining Area

5.07m × 3.80m 16'8" × 12'6"

Living Room max.

4.17m × 3.43m 13'8" × 11'3"



FIRST FLOOR

Bedroom 1 max.

4.03m × 4.03m 13'3" × 13'3"

Bedroom 2

3.47m × 2.15m 11'5" × 7'1"

Bedroom 3 max.

2.92m × 2.83m 9'7" × 9'4"



Discover more about this home



View our current availability



The Aynesdale

3 BEDROOM HOME, TOTAL 1,057 sq.ft. / 98.27m²



GROUND FLOOR

Kitchen/Dining Area

5.52m × 3.21m 18'1" × 10'6"

Living Room/Study

5.52m × 3.19m 18'1" × 10'6"



FIRST FLOOR

Bedroom 1 max.

4.51m × 2.76m 14'10" × 11'2"

Bedroom 2

3.27m × 3.23m 10'9" × 10'7"

Bedroom 3

2.80m × 2.66m 9'2" × 8'9"



Discover more about this home



View our current availability



The Carrdale

3 BEDROOM HOME, TOTAL 1,057 sq.ft. / 98.28m2



GROUND FLOOR

Kitchen/Dining Area

5.52m × 3.21m 18'1" × 10'6"

Living Room/Study

5.52m × 3.19m 18'1" × 10'6"



FIRST FLOOR

Bedroom 1 min.

3.36m × 2.75m 11'0" × 9'0"

Bedroom 2 max.

4.21m × 3.27m 13'10" × 10'9"

Bedroom 3

2.80m × 2.68m 9'2" × 8'10"



Discover more about this home



View our current availability



The Harrton

3 BEDROOM HOME, TOTAL 1,140 sq.ft. / 105.93m²



GROUND FLOOR

Kitchen

11'1" × 10'5" $3.37m \times 3.17m$

Living/Dining Area max.

13'5" × 14'5" 4.09m × 4.39m



FIRST FLOOR

Bedroom 1

14'5" × 10'5" 4.39m × 3.16m

Bedroom 3

10'11" × 7'10" 3.31m × 2.40m



SECOND FLOOR

Bedroom 2 max.

3.41m × 3.34m 11'2" × 11'0"



Discover more about this home



View our current availability



The Owlton

3 BEDROOM HOME, TOTAL 1,225 sq.ft. / 113.82m²



GROUND FLOOR

Kitchen

4.79m × 2.50m 15'9" × 8'2"

Living/Dining Area max.

4.73m × 4.10m 15'6" × 13'5"



FIRST FLOOR

Bedroom 1

4.73m × 3.16m 15'6" × 10'5"

Bedroom 3

3.31m × 2.57m 10'11" × 8'5"



SECOND FLOOR

Bedroom 2

3.65m × 3.41m 12'0" × 11'2"



Discover more about this home



> View our current availability



The Densdale

3 BEDROOM HOME, TOTAL 1,390 sq.ft. / 129.14m²



GROUND FLOOR

Kitchen/Dining Area

5.02m × 3.32m 16'6" × 10'11"

Study max.

3.10m × 2.83m 10'2" × 9'4"



FIRST FLOOR

Living Room

5.02m × 3.32m 16'6" × 10'11"

Bedroom 1

5.02m × 3.07m 16'6" × 10'1"



SECOND FLOOR

Bedroom 2

4.40m × 3.35m 14'5" × 11'0"

Bedroom 3

4.40m × 3.11m 14'5" × 10'2"



Discover more about this home




View our current availability



The Tewksdale

4 BEDROOM HOME, TOTAL 1,252 sq.ft. / 116.30m²



GROUND FLOOR

Kitchen/Dining Area

6.53m × 3.29m 21'5" × 10'10"

Living Room 6.53m × 3.25m 21'5" × 10'8"



FIRST FLOOR

Bedroom 1 max.

3.54m × 3.38m 11'8" × 11'1"

Bedroom 2 max. 4.32m × 3.00m

4.32m × 3.00m 14'2" × 9'10"

Bedroom 3

3.44m × 2.17m 11'4" × 7'2"

Bedroom 4

3.06m max. × 2.16m min. 10'1" max. × 7'1" min.



Discover more about this home



View our current availability



The Colford

4 BEDROOM HOME, TOTAL 1,252 sq.ft. / 116.29m²



GROUND FLOOR

Kitchen/Dining Area

6.53m × 3.11m 21'5" × 10'3"

Living Room

4.35m × 3.50m 14'4" × 11'6"



FIRST FLOOR

Bedroom 1 max.

3.51m × 3.40m min. 11'6" × 11'2" min.

Bedroom 2 max.

 $3.16m \times 2.93m \text{ min.}$ $10'4" \times 9'8" \text{ min.}$

Bedroom 3

3.04m × 2.46m 10'0" × 8'1"

Bedroom 4

3.51m × 2.13m 11'6" × 7'0"



Discover more about this home



View our current availability



The Trelton

4 BEDROOM HOME, TOTAL 1,260 sq.ft / 117.11m²



GROUND FLOOR

Kitchen

3.20m × 2.85m 10'6" × 9'4"

Living/Dining Area

4.96m × 3.37m 11'1" × 16'3



FIRST FLOOR

Bedroom 1 max.

4.69m × 3.42m 15'5" × 11'3

Bedroom 2 max.

3.06m × 2.81m 10'0" × 9'3"



SECOND FLOOR

Bedroom 3

3.88m × 2.73m 12'9" × 8'11"

Bedroom 4

3.09m × 2.54m 10'2" × 8'4"



Discover more about this home




View our current availability



The Plumdale

4 BEDROOM HOME, TOTAL 1,260 sq.ft. / 117.11m²



GROUND FLOOR

Kitchen/Dining Area

6.53m × 3.29m 21'5" × 10'10"

Living Room/Study

6.53m × 3.25m 21'5" × 10'8"



FIRST FLOOR

Bedroom 1 max.

3.58m × 3.40m 11'9" × 11'2"

Bedroom 2 max.

4.32m × 3.00m 14'2" × 9'10"

Bedroom 3

3.44m × 2.17m 11'4" × 7'2"

Bedroom 4

 $3.04m \times 2.15m \text{ min.}$ $10'0" \times 7'1" \text{ min.}$



Discover more about this home



View our current availability



The Rightford

4 BEDROOM HOME, TOTAL 1,374 sq.ft. / 127.67m²



GROUND FLOOR

Kitchen/Dining Area

8.33m × 3.31m 27'4" × 10'10" **Living Room**4.19m × 3.19m 13'9" × 10'6" **Study**2.81m × 2.14m min. 9'3" × 7'1" min.



FIRST FLOOR

Bedroom 1 max.

4.81m × 3.06m 15'9" × 10'1" **Bedroom 2 max.**4.05m × 3.19m 13'4" × 10'6"

Bedroom 3 max.

4.17m × 2.93m 13'8" × 9'7"

Bedroom 4

3.02m × 2.22m min. 9'11" × 7'3" min.



Discover more about this home



View our current availability



The Shilford

4 BEDROOM HOME, TOTAL 1,448 sq.ft. / 134.61m²



GROUND FLOOR

15'11 × 10'11"
11'2" × 10'11"
16'2" × 10'6"
10'6" × 6'8"



FIRST FLOOR

Bedroom 1 3.27m × 3.20m min.	10'9" × 10'6" min
Bedroom 2 3.38m × 3.38m	11'1" × 11'1"
Bedroom 3 max. 3.80m × 3.27m	12'6" × 10'9"
Bedroom 4 3.34m × 2.56m	11'0" × 8'5"



Discover more about this home



View our current availability

Ways to buy

Everyone knows buying a new home is an exciting time. But it can be a stressful one too, which is why our Sales Executives and customer relations managers are there to help every step of the way, from your initial enquiry right through to opening the front door of your new home for the first time.




First time buyer?

Here's how we can help

Existing home owner?

Here's how we can help



Please speak to your Sales Executive for further details.

Take your next step



Find your dream home on our website.



Book an appointment to view our Show Homes.



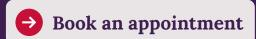
Take a virtual tour of our homes from the comfort of your sofa.



Have your questions answered by calling our Sales Executives on **01323 407 193.**



Find out how we can get you moving with our buying schemes.











SWINGATE PARK Park Farm, New Road, Hellingly, Hailsham, East Sussex, BN27 4EW

CONTACT US ON 01323 407 193

