

Seaham Garden Village Seaham

millerhomes

the place to be[®]

- 04 Living in Seaham
- 08 Welcome Home
- 10 Plot Information
- 12 Floorplans
- 28 The Miller Difference
- 30 Useful Contacts
- 32 How to Find Us

A new home. The start of a whole new chapter for you and your family. And for us, the part of our job where bricks and mortar becomes a place filled with activity and dreams and fun and love. We put a huge amount of care into the houses we build, but the story's not finished until we match them up with the right people. So, once you've chosen a Miller home, we'll do everything we can to make the rest of the process easy, even enjoyable. From the moment you make your decision until you've settled happily in, we'll be there to help.













Around half a mile from the A19, Seaham Garden Village is within approximately 25 minutes' drive of Newcastle, Stockton-on-Tees and Middlesbrough Sunderland is less than nine miles away. Trains from Seaham Station, on the Durham Coast Line, reach Newcastle in 30 minutes and also serve Sunderland and the Metro Centre, Corbridge and Hexham. Southbound trains reach Middlesbrough in 50 minutes, passing through Hartlepool, and some services continue through the beautiful North Yorks Moors to Whitby.

Buses between Sunderland and Peterlee stop in Stockton Road, providing links with the shops at Dalton Park and Seaham town centre. There are also good bus services to Durham. National Cycle Route 1 runs a few yards to the north of the Village, giving access to attractive circular and long range cycle routes.













Dalton Park, just over a mile away and accessible by pleasant footpaths, incorporates more than 60 outlets, including Morrisons, M&S, fashion and sports brands, cafés and a host of specialist retailers. The park also features a Cineworld and an accessible play area. Dalton Park is on the edge of the village of Murton, where the more traditional shopping environment presents a pharmacy, a post office, convenience stores, greengrocers, bakers and other local traders. There is a garden centre and café around 20 minutes' walk from the Village, and the wide variety of town centre shops and entertainments in Seaham are just two miles away.

From Seaham's harbour and marina to the beautiful beaches and rich natural history, the magnificent Durham Heritage Coast offers endless opportunities for relaxed exploration. Nose's Point Local Nature Reserve and the strange and unique Blast Beach are less than a mile east of the Village,There is a leisure centre and gym in the town, and Seaham Hall has spa and wellness facilities alongside fine dining. Seaham Golf Club's 18-hole course and golf studio, close to the development, is complemented by the beautiful Sharpley Golf Course a little further away, and community events in the town include a free annual Carnival Weekend with parades, live music and children's activities.

07

The artist's impressions (computergenerated graphics) have been prepared for illustrative purposes and are indicative only. They do not form part of any contract, or constitute a representation or warranty. External appearance may be subject to variation

Beautifully set within a short walk of the superb, picturesque Heritage Coast of Durham, yet just yards from the A19 and perfectly located for travel throughout the north east, this exciting selection of attractive, energy-efficient three, four and five bedroom homes is set within a sustainable community in an exceptionally strategic location. Sensitively landscaped with expansive green spaces, it presents a rare opportunity to combine beautiful surroundings with outstanding convenience.

Welcome to Seaham Garden Village...



Plot Information

Hazelton

See Page 12

Ingleton See Page 14

Wilton See Page 16

Calderton See Page 18

Skywood See Page 20

Beauwood See Page 22

Denwood See Page 24

Denford See Page 26

Public Right of Way PROW Visitor Parking Bin Collection Point BCP Sustainable Urban SUDS Drainage



Hazelton

Overview

The integration of the staircase into the lounge maximises the sense of space, and brings a contemporary feel to this practical, inviting home. The dining kitchen features french doors offering garden access, and the third bedroom could become a convenient study for working from home.

Ground Floor

Lounge 3.52m x 4.38m 2.51m x 3.83m 11'7" x 14'4" 8'3" x 12'7"

Kitchen

2.45m x 3.02m 87" x 971"

Dining 2.05m x 2.39m 6'9" x 7'10"

WC 1.67m x 0.96m 5'6" x 3'2"

First Floor

Principal Bedroom

Bedroom 2

2.51m x 3.57m 8'3" x 11'9" Bedroom 3

1.90m x 2.39m 6'3" x 7'10"

Bathroom 1.90m x 1.70m 6'3" x 5'7"

Floor Space

728 sq ft

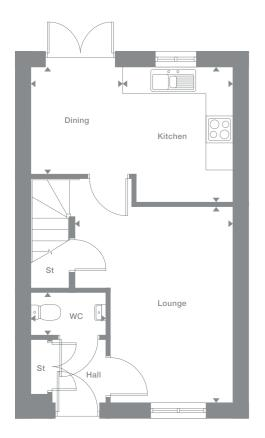
† Window to end plots only

Plots may be a mirror image of the floor plans. Please see Development Sales Manager for details

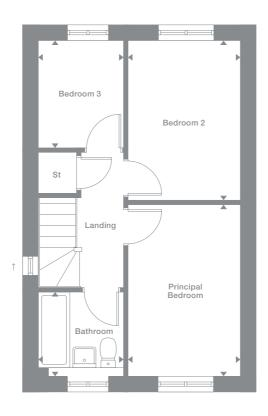


13

Ground Floor



First Floor



Photography represents typical Miller Homes' interiors and exteriors. All plans in this brochure are not drawn to scale and are for illustrative purposes only. Consequently, they do not form part of any contract. Room layouts are provisional and may be subject to alteration. Please refer to the 'Important Notice' section at the back of this brochure for more information.

Ingleton

Overview

Complementing a bright, comfortable lounge, the french doors that transform the kitchen and dining room into an airy, adaptable space for cooking and conversation also make eating outdoors a tempting summer option. Upstairs, the three bedrooms include an en-suite principle bedroom with built-in storage space.

Ground Floor

Lounge 3.53m x 4.45m 117" x 14'8"

Kitchen/Dining 3.27m x 3.80m 10'9" x 12'6"

Laundry 1.11m x 1.92m 3'8" x 6'4"

WC 1.11m x 1.78m 3'8" x 5'10"

Bedroom 2 2.37m x 3.22m 7'10" x 10'7"

First Floor

2.98m x 3.24m

9'9" x 10'8"

En-Suite

1.18m x 1.99m

3'10" x 6'7"

Principal Bedroom

Bedroom 3 2.00m x 2.14m 6'7" x 7'0"

Bathroom 2.37m x 1.70m 7'10" x 5'7"

Floor Space

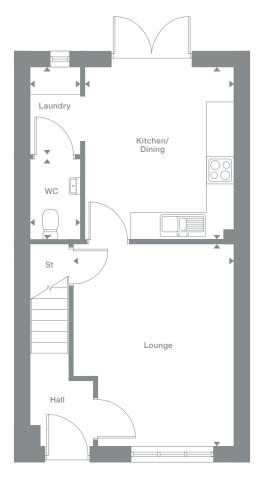
806 sq ft

† Window to end plots only

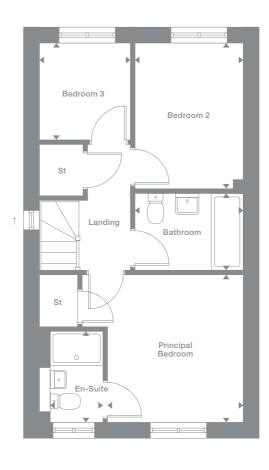
Plots may be a mirror image of the floor plans. Please see Development Sales Manager for details



Ground Floor



First Floor



Photography represents typical Miller Homes' interiors and exteriors. All plans in this brochure are not drawn to scale and are for illustrative purposes only. Consequently, they do not form part of any contract. Room layouts are provisional and may be subject to alteration. Please refer to the 'Important Notice' section at the back of this brochure for more information.

14 Seaham Garden Village Notice' section at the back of this brochure for more information. Seaham Garden Village 15

Wilton

Overview

With dual aspect windows in both the lounge and the kitchen, and french doors adding flexibility to the dining area, this is a delightfully light and airy home. The principal bedroom is en-suite, and dual aspect outlooks make the second bedroom a particularly special retreat.

Lounge 4.65m x 2.98m 15'3" x 9'9"

Kitchen

2.88m x 3.42m 9'6" x 11'3"

Dining 1.76m x 2.32m 5'10" x 7'8"

WC 1.67m x 1.00m

Ground Floor

First Floor Principal Bedroom 3.32m x 2.98m 10'11" x 9'9"

En-Suite

1.00m x 2.75m 3'4" x 9'0"

Bedroom 2

2.53m x 3.42m 8'4" x 11'3"

5'6" x 3'3"

Bedroom 3 2.02m x 3.42m 6'8" x 11'3"

Bathroom

1.70m x 1.96m 5'7" x 6'5"

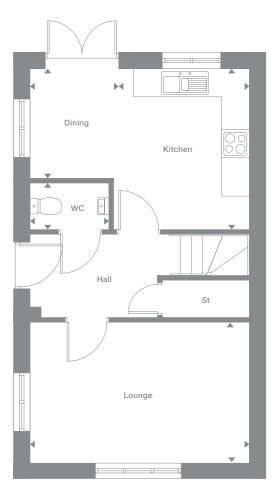
Floor Space

837 sq ft

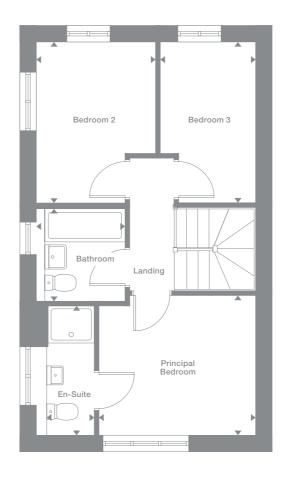


Plots may be a mirror image of the floor plans. Please see Development Sales Manager for details

Ground Floor



First Floor



Photography represents typical Miller Homes' interiors and exteriors. All plans in this brochure are not drawn to scale and are for illustrative purposes only. Consequently, they do not form part of any contract. Room layouts are provisional and may be subject to alteration. Please refer to the 'Important Notice' section at the back of this brochure for more information.

Calderton

Overview The lounge of this attractive home opens on to a bright kitchen where french doors add an airy focal point to the dining area. Bedroom two includes a useful cupboard and the en-suite principal bedroom features dual aspect windows, one of them a

charming dormer.

Ground Floor

Lounge 2.96m x 4.30m 9'9" x 14'1"

Kitchen/Dining 3.96m x 3.11m 13'0" x 10'3"

WC 1.07m x 1.50m 3'6" x 4'11"

First Floor Bedroom 2 3.96m x 2.76m 13'0" x 9'1"

Bedroom 3

1.95m x 2.52m 6'5" x 8'4" Bathroom

1.70m x 2.03m 57" x 6'8"

Second Floor

Principal Bedroom 3.01m x 2.52m to 1.500m H.L. 9'11" x 8'3"

En-Suite 1.89m x 1.81m to 1.500m H.L. 6'3" x 6'0"

Floor Space

Denotes full height ceiling line 842 sq ft

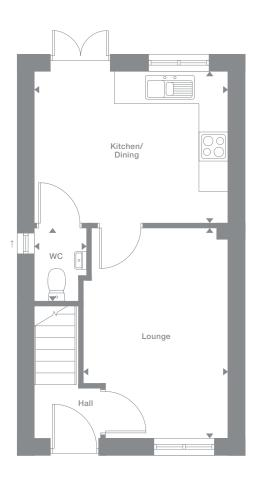
Denotes 1.500m height ceiling line

† Window to end plots only

Plots may be a mirror image of the floor plans. Please see Development Sales Manager for details



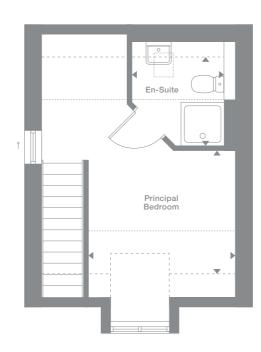
Ground Floor



First Floor



Second Floor



Photography represents typical Miller Homes' interiors and exteriors. All plans in this brochure are not drawn to scale and are for illustrative purposes only. Consequently, they do not form part of any contract. Room layouts are provisional and may be subject to alteration. Please refer to the 'Important Notice' section at the back of this brochure for more information.

Skywood

Overview

The stylish lounge opens on to a bright, inspiring kitchen, a natural hub for family life, with french doors adding an exciting flexibility to the dining area. The dedicated laundry helps separate household management from leisure space, and one of the four bedrooms is en-suite.

Lounge 3.27m x 4.82m 10'9" x 15'10"

Kitchen

2.95m x 3.26m 9'8" x 10'9"

Laundry 1.60m x 2.09m 5'3" x 6'10"

Dining 2.84m x 3.26m 9'4" x 10'9"

WC

1.60m x 1.07m 5'3" x 3'6"

Ground Floor

En-Suite 1.83m x 2.38m 6'0" x 7'10" Bedroom 2

First Floor

4.27m x 2.88m

14'0" x 9'6"

Principal Bedroom

3.70m x 2.82m 12'2" x 9'3"

Bedroom 3 3.13m x 2.61m 10'3" x 8'7"

Bedroom 4 3.70m x 2.82m 12'2" x 9'3"

Bathroom

1.70m x 2.09m 5'7" x 6'10"

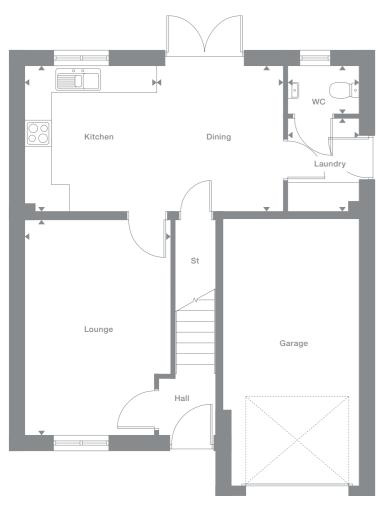
Floor Space

1,144 sq ft

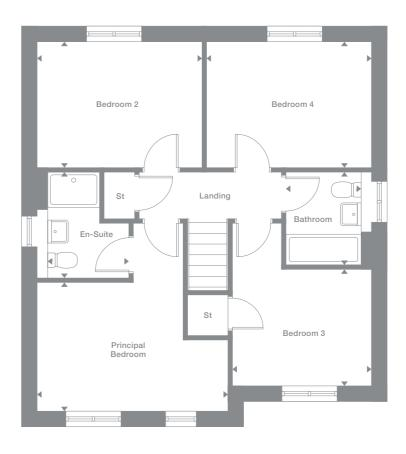


Plots may be a mirror image of the floor plans. Please see Development Sales Manager for details

Ground Floor



First Floor



Photography represents typical Miller Homes' interiors and exteriors. All plans in this brochure are not drawn to scale and are for illustrative purposes only. Consequently, they do not form part of any contract. Room layouts are provisional and may be subject to alteration. Please refer to the 'Important Notice' section at the back of this brochure for more information.

Beauwood

Overview

From the baywindowed lounge to the en-suite bedroom, this is a home filled with premium features. The kitchen, the study or family room and two of the bedrooms are dual aspect, and the dining area's french doors add extra flexibility to the light, open ambience.

Ground Floor

Lounge 4.10m x 4.09m 13'5" x 13'5"

Kitchen

3.48m x 3.96m 11'5" x 13'0"

Laundry 2.12m x 1.76m

Dining 3.48m x 2.83m 11'5" x 9'4"

7'0" x 5'9"

Study/Family 3.42m x 2.61m 11'3" x 8'7"

WC 1.07m x 1.55m 3'6" x 5'1"

First Floor Principal Bedroom 3.53m x 3.41m 11'7" x 11'2"

En-Suite

2.04m x 1.76m 6'8" x 5'9"

Bedroom 2 3.48m x 3.30m 11'5" x 10'10"

Bedroom 3 2.42m x 3.39m

8'0" x 11'2" Bedroom 4

3.56m x 3.28m 11'8" x 10'9"

Bathroom

3.14m x 1.70m 10'4" x 5'7"

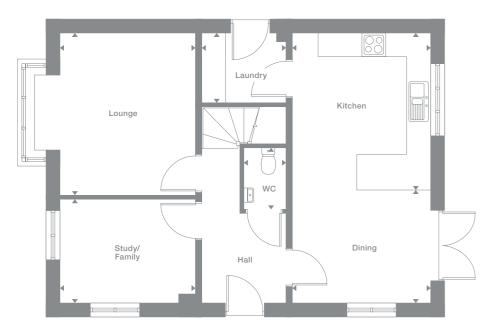
Floor Space

1,379sq ft

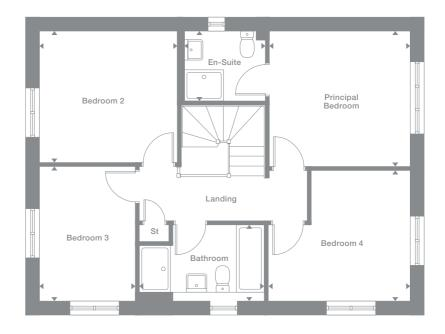


Plots may be a mirror image of the floor plans. Please see Development Sales Manager for details

Ground Floor



First Floor



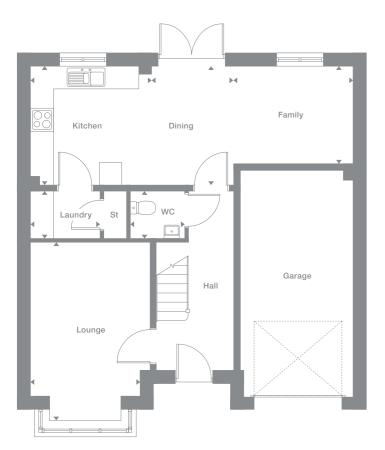
Photography represents typical Miller Homes' interiors and exteriors. All plans in this brochure are not drawn to scale and are for illustrative purposes only. Consequently, they do not form part of any contract. Room layouts are provisional and may be subject to alteration. Please refer to the 'Important Notice' section at the back of this brochure for more information.

Denwood

Overview

Dominated by a bright bay window, the lounge reflects the unmistakable quality found throughout this impressive home. The kitchen and dining room provides a naturally light, stimulating setting for family life, two of the four bedrooms are en-suite and one includes a walk-through dressing area.

Ground Floor



Ground Floor

Lounge 3.15m x 4.74m 10'4" x 15'7"

Kitchen

3.19m x 3.16m 10'6" x 10'4"

Laundry 1.83m x 1.26m 6'0" x 4'2"

Dining2.17m x 3.16m
7'2" x 10'4"

Family

3.14m x 2.59m 10'4" x 8'6"

WC

1.44m x 1.26m 4'9" x 4'2"

nd Floor First Floor e Principal Bec (4.74m 4.75m x 3.09n

Principal Bedroom 4.75m x 3.09m 15'7" x 10'2"

En-Suite 1

2.76m x 1.18m 9'1" x 3'10"

Dressing 2.76m x 1.56m 9'1" x 5'2"

Bedroom 2 3.66m x 3.05m 12'0" x 10'0"

En-Suite 2

1.98m x 2.13m 6'6" x 7'0"

Bedroom 3 2.74m x 3.33m

9'0" x 10'11"

Bedroom 4

3.10m x 2.60m 10'2" x 8'6"

Bathroom 2.44m x 2.60m 8'0" x 8'6"

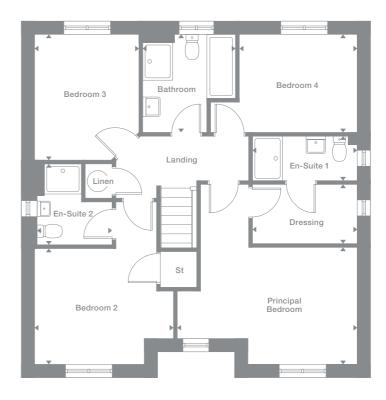
Floor Space

1,368 sq ft



Plots may be a mirror image of the floor plans. Please see Development Sales Manager for details

First Floor



Photography represents typical Miller Homes' interiors and exteriors. All plans in this brochure are not drawn to scale and are for illustrative purposes only. Consequently, they do not form part of any contract. Room layouts are provisional and may be subject to alteration. Please refer to the 'Important Notice' section at the back of this brochure for more information.

Denford

Overview

From the assured elegance of the bay-windowed lounge to the five bedrooms, two of them en-suite and one with a dressing room, this is a breathtakingly impressive home. The L-shaped family kitchen, with its french doors and galley-style kitchen, is perfect for large, lively gatherings.

Ground

Lounge 3.78m x 4.78m 12'5" x 15'8"

Kitchen 4.18m x 2.81m 13'9" x 9'3"

Laundry 1.88m x 1.74m 6'2" x 5'9"

Dining 4.04m x 2.81m 13'3" x 9'3"

Family 4.04m x 2.75m 13'3" x 9'0"

WC 1.88m x 0.97m 6'2" x 3'2"

Ground Floor

Principal Bedroom 3.78m x 3.12m 12'5" x 10'3"

First Floor

En-Suite

2.46m x 1.18m 8'1" x 3'10"

Dressing 1.67m x 2.17m

5'6" x 7'2"

Bedroom 2
3.03m x 3.65m

9'11" x 12'0" En-Suite 2

1.96m x 1.51m 6'5" x 4'11"

Bedroom 3 3.96m x 2.91m 13'0" x 9'7"

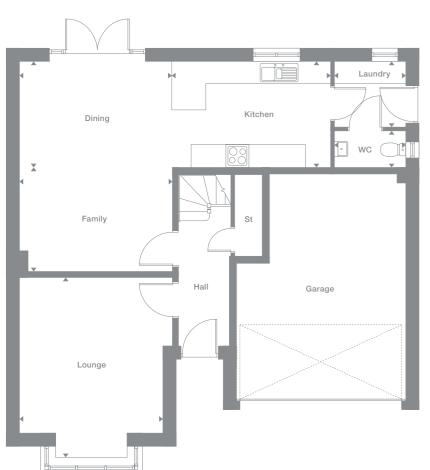
Bedroom 4 2.99m x 2.91m 9'10" x 9'7"

Bedroom 5 4.24m x 2.47m

Bathroom 2.67m x 1.95m 8'9" x 6'5"

13'11" x 8'1"

Ground Floor



Floor Space

1,640 sq ft



Plots may be a mirror image of the floor plans. Please see Development Sales Manager for details

First Floor



Photography represents typical Miller Homes' interiors and exteriors. All plans in this brochure are not drawn to scale and are for illustrative purposes only. Consequently, they do not form part of any contract. Room layouts are provisional and may be subject to alteration. Please refer to the 'Important Notice' section at the back of this brochure for more information.

27

The Miller Difference

The Miller Difference Every home we build is the start of an adventure. For more than 85 years we've watched people stamp their individual personalities on the homes we build. What we create is your ready to be shaped starting point. Our job around your lifestyle. is to make sure it's the best one possible.

Shaped around you

For more than three generations, we've been listening to our customers. We know what you expect: the highest quality materials, the most skilled workmanship,

Figures and statistics matter. We have, for example, a five star rating for Customer Satisfaction, the best possible, from the Home Builders Federation.

Built on trust

Even more important, though, is the feedback we get from our customers. After we've been with them on the journey from their first enquiry to settling into their new home, well over 90% say they would recommend us. That's the real measure of the trust they place

Helping where we can

You might already have a clear picture of life in your new home. Or it might be a blank canvas. Either way, getting there is an exciting journey of discovery. And we're here to help.

From the first time you contact us, whether by phone, video call or a tour of a show home, we'll be listening carefully. Only you know what you want, but we'll be working with you to achieve it.

And we'll still be on hand, ready to help, long after you move in, quietly sharing your pride and satisfaction

Pushing up standards A smooth

From beautiful locations and superb architectural design to meticulous construction same high standards. work and exceptional finishes, our expertise is through your choices, widely acknowledged. Our award-winning developments embrace state-of-the art technologies and green thinking, but we never lose sight of the importance of craftsmanship. Every step is subject to rigorous Quality Assurance checks, and we reward our highly

trained teams for safe

and careful practice.

customer journey

Our award-winning service reflects the As we guide you decades of experience inform every step. So you can relax and enjoy the journey, knowing you have all the information you need.

With you every step of the way

quickly be moulded to After meeting your Development Sales your personal choices. Manager, who will help So will our service. you choose and buy Once you tell us how your new home, you'll you want to keep in be introduced to your touch, whether by phone, text, email, Site Manager, who will be responsible our custom designed for every aspect of app or via our website, the building work. that's how we'll keep They'll both be happy you regularly updated to answer any and informed. You'll questions you have. be able to access all the records of

Fully involved

meetings, and see what happens next.

Make it your own Even before you move Your new home will in, there's the excitement of planning your interior. Choosing tiles and worktops, making decisions about appliances. We'll help wherever we can. Our Visualiser, for example, can help you make selections online then see them for real in the Sales Centre. Already, it's becoming your own, personal, space.

> At a safe time during building, we'll invite you to visit your new home for a Progress Meeting where you can see the craftsmanship and attention to detail for yourself before it's covered up by fittings and finishes.

A place to grow

For us, the mark of success is seeing every home become unique, an individual reflection of the people who live there, and watching it become part of a thriving community.

By creating sustainable homes, in sustainable communities, we're helping to build a sustainable future for everyone. Including ourselves.

















Useful Contacts

When you leave the car at home and explore the local area by foot or bicycle, you get to know it so much better. And by using local shops and services, you'll help to keep the neighbourhood vibrant and prosperous. Every place has its own personality, and once you move in you'll soon find your favourite walks, and the shops you like best. As a starting point this map shows some of the most useful features and services within a short stroll or bike ride.

The choice of nurseries and schools within approximately two miles includes both RC and nondenominational primaries in Murton as well as Seaham, and Seaham High School, rated Good by Ofsted, is approximately three miles from the Village. There is also a convenient GP practice and a dental surgery in Murton, complementing the choice of health services in Seaham town centre.

- 16 MIN CYCLE* 14 MIN CYCLE* 0 MIN CYCLE* Ŕo SEAHAM HARBOUR 18 MIN WALK* SEAHAM GOLF CLUB 术 12 MIN WALK* 术 PLAYGROUND
- 1 Whitworth Pharmacy 13-15 Woods Terrace 0191 526 2052
 - 2 Murton Post Office 21 Woods Terrace 0191 526 1819
 - 3 Morrisons Supermarket Church Street 0191 205 8427
 - 4 Seaham Hall & Spa Lord Byron Walk 0191 516 1400
 - 5 Ribbon Academy Primary School Barnes Road 0191 517 5900
 - 6 St Joseph's RC Primary School Church Lane 0191 526 1795
 - 7 Ropery Walk Primary School Ropery Walk 0191 581 3959
 - 8 Seaham High School Station Road 0191 516 1600
 - 9 Murton Medical Group 20 Wood's Terrace 0191 517 0170
 - 10 Murton Dental Practice 12 Wood's Terrace 0191 526 0562



Based on: 0.5km = 5 to 7 mins walk 1.0km = 10 to 14 mins walk 1.5km = 15 to 21 mins walk







How to find us

For development opening times please refer to millerhomes.co.uk or call 03301 737 799



From Newcastle upon Tyne

Leave Newcastle following signs for Sunderland via the A184. At the Testos roundabout take the third exit to join the A19 southbound, and stay on the A19 for eleven miles. Leave the A184 following signs for Seaham and Seaham Docks via the A182, and taking the first exit at a double roundabout. After approximately half a mile, the entrance to Seaham Garden Village is on the right.

From

Middlesbrough Leave Middlesbrough by the A19, and stay on the A19 for around 19 miles. Half a mile after passing Easington Services, leave the A19 following signs for Seaham via the A182. Continue to follow signs for Seaham through the double roundabout and, approximately half a mile after leaving the roundabout, the entrance to Seaham Garden Village is on the right.

Sat Nav: SR7 8RN









Registered Developer

33

Although every care has been taken to ensure the accuracy of all the information given, the contents do not form part of any contract, or constitute a representation or warranty, and, as such, should be treated as a guide only. Interested parties should check with the Development Sales Manager and confirm all details with their solicitor. The developer reserves the right to amend the specification, as necessary, without prior notice, but to an equal or higher standard. Please note that $items\ specified\ in\ literature\ and\ showhomes\ may\ depict\ appliances, fittings\ and\ decorative\ finishes\ that\ do\ not\ form\ part\ of$ $the standard specification. The project is a new development which is currently under construction. \\ Measurements provided$ have not been surveyed on-site. The measurements have been taken from architect's plans, and, as such, may be subject to variation during the course of construction. Not all the units described have been completed at the time of going to print and measurements and dimensions should be checked with the Development Sales Manager and confirmed with solicitors.

the place to be

We've been building homes since 1934, that's three generations of experience. We've learned a lot about people and that's made a big difference to what we do and how we do it.

We're enormously proud of the homes we build, combining traditional craftsmanship with new ideas like low carbon technologies. The big difference is that we don't stop caring once we've finished the building, or when we've sold the house, or even once you've moved in. We're there when you need us, until you're settled, satisfied and inviting your friends round.



Development Opening TimesPlease see millerhomes.co.uk
or call 03301 737 799

Sat Nav: SR7 8RN

millerhomes.co.uk

millerhomes