
Bramley Park WARSASH, SOUTHAMPTON You'll find two, three and four bedroom homes waiting for you in the charming village of Warsash, Southampton.



Contents

- Welcome to
 Bramley Park
- Personalise your home





- Our homes
- → Ways to buy
- Take your next step







Welcome to Bramley Park

Located in the idyllic village of Warsash, Bramley Park is a brand new community offering stylish, energy-efficient homes on the outskirts of Southampton.

Bramley Park maximises natural open green space while seamlessly connecting to the existing village. Debuting a range of styles, homes at Bramley Park are designed to cater to all lifestyles.







Getting around has never been easier, as Bramley Park offers easy access to the M27, and Swanwick station offers direct connections to Southampton Central, Portsmouth, Bournemouth, and London Victoria.

Warsash is equipped with essentials for everyday living, including schools, supermarkets, pubs and restaurants. However, with Southampton just a short journey away, you can enjoy all the city has to offer.

New Fores







Personalise your home

A new Taylor Wimpey home is a blank canvas, ready for you to put your stamp on even before you move in.

You can choose from a range of high-quality options for your kitchen, bedroom and bathroom to suit your taste – and all from the comfort of your own sofa. We offer a range of contemporary and traditional kitchen units and patterned or plain tiles for your bathroom, so whatever your preferred style, we've got you covered.

Using our innovative Options Online tool, you can visualise your new home room-by-room and customise each one as you go. For example, across different rooms, you can select your personal favourite from our extensive range of flooring, which includes luxury carpet, LVT, vinyl and tiles. You can also choose your options with the help of your Sales Executive if you'd prefer.

Our customers have created some fantastic spaces in their homes and you can get inspiration from their choices by following us on Instagram. You can also check out a host of interior design tips on our website.







Options availability is subject to build stage of plots and options won't be available if plots have reached a certain build stage. Please contact your Sales Executive for further information.

Included as standard

From the external features to the finishing touches, every detail of our homes is designed with our customers in mind.

While you'll have the choice to upgrade, all our houses are fitted with a range of high-quality features at no extra cost to you.

You'll find a complete list of all items that come as standard in your house below.



Kitchens

All our kitchens are fitted with beautiful units and worktops. You can choose your preferred style and colour to create your perfect cooking and entertaining space.

A range of accessories including stylish splashbacks, a grey composite sink and taps, and lighting*, give your kitchen a clean, contemporary finish. You'll get a modern, energy-efficient oven with built-in hob and integrated hood.

Utility rooms[†]

Units will be fitted to match your chosen kitchen style, complete with a stainless steel sink and tap. If your home has a toilet in the utility room, we'll fit a contemporary white basin and toilet for a sleek finish.



Bathrooms, en suites and shower rooms

Modern white sanitaryware, including toilet, basin and bath with chrome taps, give your main bathroom a clean look. The matching sanitaryware is fitted in en suites and shower rooms, which also benefit from a shower and glass enclosure.

For a distinct look, we offer a varied range of ceramic wall tiles for you to choose from to make your bathroom and en suite stand out from the crowd.

Garden[†]

The outside of your home is just as carefully considered as the inside. You'll get a fully turfed and landscaped front garden, including plants. The back garden includes a slabbed area and your privacy is protected by a garden fence.



* = Options, upgrades and colour choices are available subject to stage of construction

Our homes

2 bedroom homes







4 bedroom homes



→ View the site plan



The Edale

2 BEDROOM HOME, TOTAL 707 sq ft / 65.70m²





GROUND FLOOR

FIRST FLOOR

Kitchen/Living/Dining Area

5.35m × 3.80m 17'7" × 12'6"

Bedroom 1

3.83m × 3.77m max. 12'7" × 12'5" max.

Bedroom 2

3.46m max. × 2.45m 11'4" max. × 8'1"



Discover more about this development



> View our current availability



The Ashenford

2 BEDROOM HOME, TOTAL 755 sq ft / 70.10m²



GROUND FLOOR

Kitchen

2.74m × 2.11m 9'0" × 6'11"

Living/Dining Area

4.31m × 4.02m 14'2" × 13'2"



FIRST FLOOR

Bedroom 1

3.30m × 3.27m 10'10" × 10'9"

Bedroom 2

4.31m max. × 2.51m 14'2" max. × 8'3"



Discover more about this home



View our current availability



The Byford

3 BEDROOM HOME, TOTAL 958 sq ft / 89.02m²



GROUND FLOOR

Kitchen/Dining Area

5.06m × 2.87m 16'7" × 9'5"

Living Room

4.24m × 3.98m max. 13'11" × 13'1" max.



FIRST FLOOR

Bedroom 1

3.98m max. × 3.00m 13'1" max. × 9'10"

Bedroom 2

2.82m × 2.57m 9'3" × 8'5"

Bedroom 3

3.91m × 2.15m 12'10" × 7'1"



Discover more about this home



View our current availability



The Kingdale

3 BEDROOM HOME, TOTAL 1,024 sq ft / 95.18m²





GROUND FLOOR

Kitchen/Dining Area

5.41m × 3.35m max. 17'9" × 11'0" max.

Living Room

5.41m × 3.07m 17'9" × 10'1"

FIRST FLOOR

Bedroom 1

4.15m × 3.09m 13'7" × 10'2"

Bedroom 2

3.33m × 2.95m 10'11" × 9'8"

Bedroom 3

3.41m × 2.37m 11'2" × 7'9"



Discover more about this home



> View our current availability



The Colton

3 BEDROOM HOME, TOTAL 1,134 sq ft / 105.4m²



GROUND FLOOR

Kitchen

3.43m × 2.57m min. 11'3" × 8'5" min.

Living/Dining Area 4.78m × 3.27m min. 15'8" × 10'9" min.



FIRST FLOOR

Bedroom 2

4.78m × 3.07m max. 15'8" × 10'1" max.

Bedroom 3 2.93m × 2.55m 9'8" × 8'5"



SECOND FLOOR

Bedroom 1

5.16m × 3.26m min. excluding dormer window 16'11" × 10'8" min. excluding dormer window



Discover more about this home



> View our current availability



The Trusdale

4 BEDROOM HOME, TOTAL 1,226 sq ft / 113.90m²



GROUND FLOOR

Kitchen/Dining Area

6.09m × 3.58m max. 20'0" × 11'9" max.

Living Room

6.09m × 3.46m 20'0" × 11'4"



FIRST FLOOR

Bedroom 1

3.52m × 3.03m 11'7" × 9'11"

Bedroom 2

3.64m × 2.95m max. 11'11" × 9'8" max.

Bedroom 3

10'0" × 8'3" 3.05m × 2.51m

Bedroom 4

3.54m × 2.25m max. 11'7" × 7'5" max.



Discover more about this home



View our current availability

The floor plans depict a typical layout of this house type. For exact plot specification, details of external and internal finishes, PV panel location, dimensions and floor plan differences consult your Sales Executive. All dimensions are + or – 50mm and floor plans are not shown to scale. The kitchen layout and furniture positions are for indicative purposes only. The computer generated image is for illustrative purposes only and it is from an imaginary viewpoint within an open space area. Its purpose is to give a feel for the development, not an accurate description of each property. Artist's impression is of a typical Taylor Wimpey Trusdale home. For details of the external material finish and canopy style for plot 32 consult your Sales Executive. External materials, finishes, landscaping and the position of garages (where provided) may vary throughout the development. Properties may also be built handed (mirror image). Images may include optional upgrades at an additional cost. Please ask for further details. Please speak to our Sales Executives regarding the tenure of our new homes. 51449 / September 2023.

Ways to buy

Everyone knows buying a new home is an exciting time. But it can be a stressful one too, which is why our Sales Executives and Customer Relations Managers are there to help every step of the way, from your initial enquiry right through to opening the front door of your new home for the first time.




First time buyer?

Here's how we can help

Existing home owner?

Here's how we can help



Take your next step



Find your dream home on our website.



Book an appointment to view our show homes.



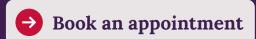
Take a virtual tour of our homes from the comfort of your sofa.

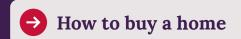


Have your questions answered by calling our Sales Executives on **01489 250 246.**



Find out how we can get you moving with our buying schemes.











BRAMLEY PARK Brook Lane, Warsash, Southampton, Hampshire, SO31 9FD

CONTACT US ON 01489 250 246

