

GUINEVERE APARTMENTS







INTRODUCING THE STUNNING

Guinevere apartments

An exquisite collection of 1, 2 and 3 bedroom apartments situated in an outstanding position overlooking historic Winchester. In one of the city's most affluent and desirable locations, Knights Quarter boasts an impressive entrance boulevard, surrounded by magnificent grounds, combining striking architecture, spaciously designed luxurious interiors and access to private courtyard gardens.

NORTH ROYAL TERRACE TOWNHOUSES STEP TERRACE PEDESTRIAN AND EMERGENCY VEHICLE ACCESS ONLY CENTRAL SQUARE ACCESS TO BASEMENT PARKING ACCESS TO BASEMENT PARKING LANCELOT APARTMENTS GUINEVERE APARTMENTS BEDIVERE APARTMENTS LANDSCAPED GROUNDS ROMSEY ROAD ENTRANCE 5 - GUINEVERE APARTMENTS

Development Plan



GUINEVERE APARTMENTS

Welcome to the Guinevere Apartments. A stunning collection of 1, 2 and 3 bedroom apartments located at the heart of Knights Quarter.

GROUND FLOOR FLOOR 1 FLOOR 2 FLOOR 3 FLOOR 4 FLOOR 5








3 BEDROOM **APARTMENTS**







8 - KNIGHTS QUARTER 9 - GUINEVERE APARTMENTS

3RD FLOOR · PLOT 123

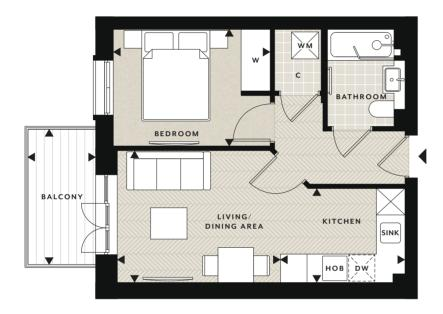
1 bedroom apartment

2ND, 3RD FLOORS • PLOTS 104, 115





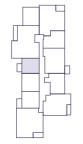






ACCOMMODATION

Total Internal Area	37.56 sq m	404 sq ft
Balcony	3.06m x 1.53m	10'0" x 5'0"
Bedroom	3.54m x 2.65m	11'7" x 8'8"
Kitchen	2.82m x 2.13m	9'3" x 7'0"
Living / Dining Area	3.69m x 2.98m	12'1" x 9'9"



4	•	w	С	U	DW	WM	TD
Measurement Points	Entrance	Fitted Wardrobe	Cupboard	Utility	Dishwasher	Space for Washing Machine	Space for Tumble Dryer

ACCOMMODATION

.43m x 2.80m 3.13m x 1.53m	11'3" x 9'2'
.43m x 2.80m	11'3" x 9'2'
2.48m x 2.23m	8'2" x 7'4'
.40m x 3.23m	14'5" x 10'7'
	1.40m x 3.23m

4	•	w	С	U	DW	WM	TD
Measurement Points	Entrance	Fitted Wardrobe	Cupboard	Utility	Dishwasher	Space for Washing Machine	Space for Tumble Dryer

Floorplans shown for The Guinevere Apartments at Knights Quarter are for approximate measurements only. Exact Jayouts and sizes may vary. All measurements may vary within a tolerance of 5%, but dimensions are not included to be used for ground for a process increase and increase of formatives. Elevations have been been acceptable to the process of t

2ND, 3RD FLOORS · PLOTS 103, 114

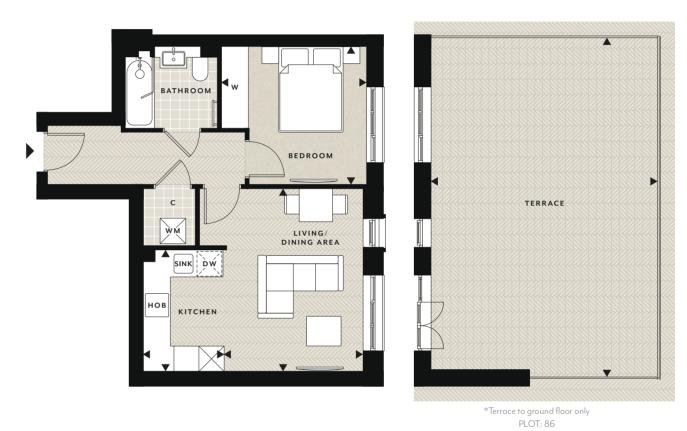
1 bedroom apartment

GROUND, 1ST, 2ND, 3RD FLOORS · PLOTS 86, 96, 107, 118



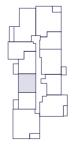






ACCOMMODATION

Total Internal Area	45.21 sq m	487 sq ft
Bedroom	3.38m x 3.32m	11'1" × 10'11"
Kitchen	2.52m x 2.20m	8'3" x 7'3"
Living / Dining Area	4.34m x 3.39m	14'3" x 11'1"

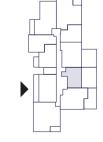


•	•	w	С	U	DW	WM	TD
Measurement Points	Entrance	Fitted Wardrobe	Cupboard	Utility	Dishwasher	Space for Washing Machine	Space for Tumble Dryer

Floorplans shown for The Guinevere Apartments at Knights Quarter are for approximate measurements only. Exact layouts and sizes may vary. All measurements may vary within a tolerance of 5%.

ACCOMMODATION

Total Internal Area	45.28 sq m	487 sq ft
Terrace*	8.12m x 5.42m	26'8" x 17'9"
Bedroom	3.48m x 3.30m	11'5" x 10'10"
Kitchen	2.90m x 1.92m	9'6" x 6'4"
Living / Dining Area	4.37m x 3.33m	14'4" x 10'11"



NORTH

4	•	w	С	U	DW	WM	TD
Measurement Points	Entrance	Fitted Wardrobe	Cupboard	Utility	Dishwasher	Space for Washing Machine	Space for Tumble Dryer

Floorplans shown for The Guinevere Apartments at Knights Quarter are for approximate measurements only. Exact Jayouts and sizes may vary. All measurements may vary within a tolerance of 5%, be dimensions are not intended to be used for cornect sizes, analysing exists or thems of furniture. Floorplans have been sized to fit the page, as a result this slan may not be at the same scale as a large surface.

GROUND, 1ST, 2ND, 3RD FLOORS · PLOTS 88, 98, 109, 120

1 bedroom apartment

GROUND, 1ST, 2ND FLOORS · PLOTS 92, 102, 113

NORTH

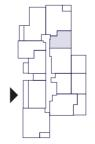






ACCOMMODATION

Total Internal Area	46.67 sq m	502 sq ft
Bedroom	3.68m x 3.08m	12'1" x 10'1"
Kitchen	3.16m x 1.92m	10'4" x 6'4"
Living / Dining Area	4.12m x 3.29m	13'6" x 10'10"



4	•	w	С	U	DW	WM	TD
Measurement Points	Entrance	Fitted Wardrobe	Cupboard	Utility	Dishwasher	Space for Washing Machine	Space for Tumble Dryer

ACCOMMODATION

Total Internal Area	50.38 sq m	542 sq f1
Terrace*	4.12m x 1.70m	13'6" x 5'7'
Balcony	3.06m x 1.53m	10'0" x 5'0'
Bedroom	4.53m x 3.48m	14'10" x 11'5'
Kitchen / Dining Area	3.97m x 3.07m	13'0" x 10'1'
Living Area	3.44m x 3.07m	11'3" x 10'1'

I of al Internal Area	50.36 sq m	342 sq ff			
◆ ▶		W	С	U	DW
1.4	_	E	0 1 1	1.1.46	B. I

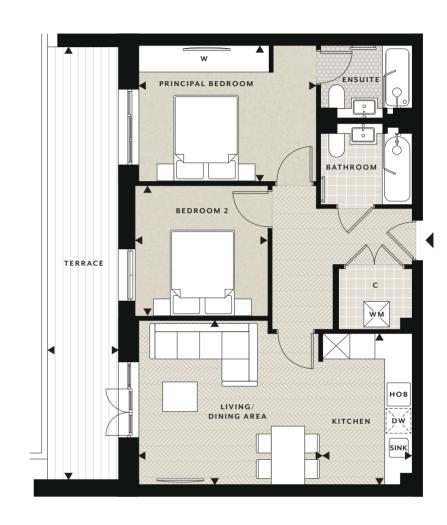
GROUND, 1ST, 2ND FLOORS · PLOTS 91, 101, 112

2 bedroom apartment

GROUND, 1ST FLOORS · PLOTS 83, 93





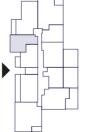


*Balcony to first floor only PLOT: 93

ACCOMMODATION

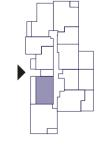
ACCOMMODATION

5.81m x 2.80m	19'1" x 9'2"	
2.55m x 2.18m	8'4" x 7'2"	
4.16m x 3.49m	13'8" x 11'5"	
	2.55m x 2.18m	



Living / Dining Area	4.39m x 3.94m	14'5" x 12'11	
Kitchen	3.62m x 2.15m	11'11" × 7'1	
Principal Bedroom	4.24m x 3.26m	13'11" x 10'8	
Bedroom 2	3.18m x 3.11m	10'5" x 10'2	

Total Internal Area	69.05 sq m	34'0" x 5'7" 743 sq ft	
Terrace	10.36m x 1.70m		
Balcony*	3.13m x 1.53m	10'3" × 5'0"	



NORTH

4>	•	w	С	U	DW	WM	TD
Measurement Points	Entrance	Fitted Wardrobe	Cupboard	Utility	Dishwasher	Space for Washing Machine	Space for Tumble Dryer

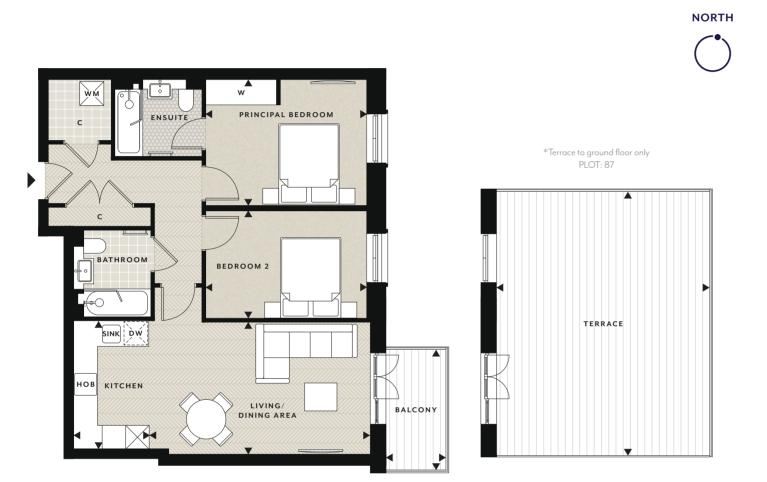
Points Wardrobe Washing Machine

cale as plans on other pages.

GROUND, 1ST, 2ND, 3RD FLOORS · PLOTS 87, 97, 108, 119

2 bedroom apartment

GROUND FLOOR · PLOT 85

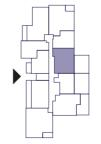




ACCOMMODATION

Living / Dining Area	5.62m x 3.36m	18'5" × 11'0"
Kitchen	3.26m x 1.92m	10'8" x 6'4"
Principal Bedroom	4.09m x 3.21m	13'5" x 10'6"
Bedroom 2	4.09m x 2.73m	13'5" x 8'11"

Total Internal Area	73.44 sq m	22'0" × 17'9" 791 sq ft	
Terrace*	6.71m x 5.42m		
Balcony	3.06m x 1.53m	10'0" x 5'0"	

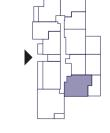


4	•	w	С	U	DW	WM	TD
Measurement Points	Entrance	Fitted Wardrobe	Cupboard	Utility	Dishwasher	Space for Washing Machine	Space for Tumble Dryer

Floorplans shown for The Guinevere Apartments at Knights Quarter are for approximate measurements only. Exact layouts and sizes may vary. All measurements may vary within a total concess of S% dimensions can not intended to be used for contest sizes and lines sizes on time of furniture. Floorplans have been sized to fit the name, and is not may not be not the source sizes or timen for the contest.

ACCOMMODATION

Total Internal Area	74.47 sq m	802 sq f	
Terrace	8.08m x 4.63m	26'6" x 15'2	
Bedroom 2	3.37m x 3.10m	11'1" x 10'2	
Principal Bedroom	3.94m × 3.69m	12'11" x 12'1	
Kitchen	3.30m x 2.38m	10'10" x 7'10'	
Living / Dining Area	3.82m x 3.70m	12'6" x 12'2'	



NORTH

4	•	w	С	U	DW	WM	TD
Measurement Points	Entrance	Fitted Wardrobe	Cupboard	Utility	Dishwasher	Space for Washing Machine	Space for Tumble Dryer

Floorplans shown for The Guinevere Apartments at Knights Quarter are for approximate measurements only. Exact Jayouts and sizes may vary. All measurements may vary within a tolerance of 5%, be dimensions on an intended to be used for consets itses, and increase sizes or times of furniture. Floorplans have been sized to fit the page, as a result this plan may not be at the same scale as a plans on other page.

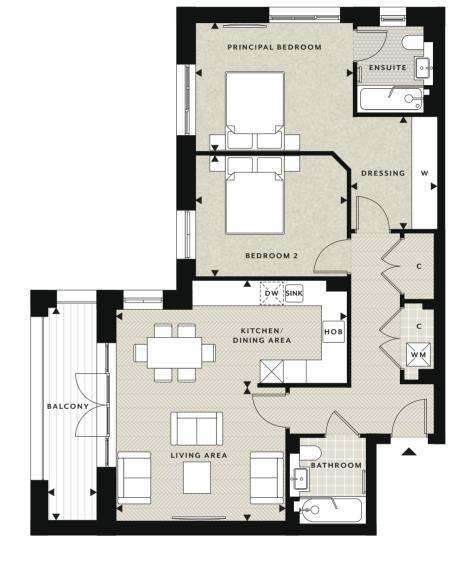
1ST, 2ND, 3RD FLOORS · PLOTS 95, 106, 117

2 bedroom apartment

GROUND, 1ST, 2ND FLOORS · PLOTS 90, 100, 111



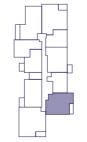






ACCOMMODATION

3.37m x 3.10m	11'1" × 10'2" 12'7" × 3'9"
.50111 x 5.05111	13 0 X 12 1
96m x 3.69m	13'0" x 12'1"
.30m x 2.38m 10)'10" × 7'10"
.82m x 3.70m	12'6" x 12'2"
	.30m x 2.38m 10

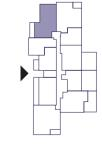


4	•	w	С	U	DW	WM	TD
Measurement Points	Entrance	Fitted Wardrobe	Cupboard	Utility	Dishwasher	Space for Washing Machine	Space for Tumble Dryer

ACCOMMODATION

Living Area	4.31m x 3.40m	14'2" x 11'2
Kitchen / Dining Area	5.87m x 2.72m	19'3" x 8'11
Principal Bedroom	4.00m x 3.27m	13'1" × 10'9
Dressing Room	2.86m x 2.20m	9'5" x 7'3

Total Internal Area	84.19 sq m	906 sq ft
Balcony	5.41m x 1.25m	17'9" x 4'1'
Bedroom 2	3.85m x 3.08m	12'8" x 10'1"



∢ ▶	•	w	С	U	DW	WM	TD
Measurement Points	Entrance	Fitted Wardrobe	Cupboard	Utility	Dishwasher	Space for Washing Machine	Space for Tumble Dryer

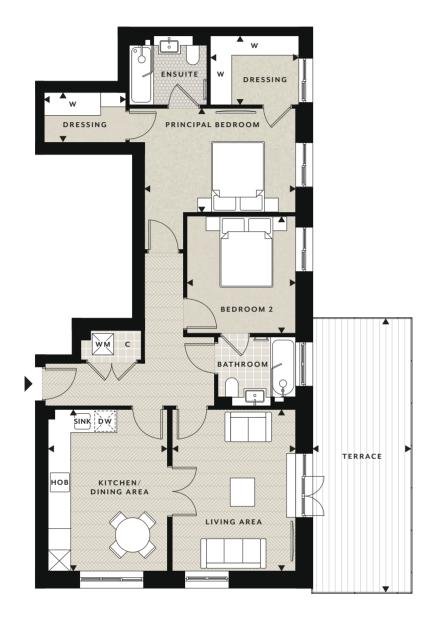
4TH FLOOR · PLOT 125

2 bedroom apartment

GROUND, 1ST, 2ND, 3RD FLOORS · PLOTS 89, 99, 110, 121

KITCHEN

BALCONY





ACCOMMODATION

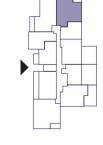
Living / Dining Area	6.18m x 3.95m	20'3" x 13'0"
Kitchen	2.34m x 2.70m	7'8" x 8'10"
Principal Bedroom	3.68m x 3.16m	12'1" x 10'4"
Dressing Room	2.40m x 1.71m	7'10" x 5'7"

Total Internal Area	90.20 sq m	971 sq ft
Balcony	3.05m x 1.81m	10'0" x 5'11'
Bedroom 2	3.65m x 3.18m	12'0" x 10'5'

PRINCIPAL BEDROOM



618m v 3.95m	20'3" x 13'0"
0.10111 x 3.33111	203 X130
2.34m x 2.70m	7'8" x 8'10"
3.68m x 3.16m	12'1" × 10'4"
2.40m x 1.71m	7'10" x 5'7"
	3.68m x 3.16m



∢ ▶	•	w	С	U	DW	WM	TD
Measurement Points	Entrance	Fitted Wardrobe	Cupboard	Utility	Dishwasher	Space for Washing Machine	Space for Tumble Drye

Dressing Room 2

Total Internal Area

Bedroom 2

Terrace

2.31m x 1.42m

3.31m x 3.08m

7.76m x 2.78m

87.63 sq m

7'7" x 4'8"

25'6" x 9'1"

943 sq ft

ACCOMMODATION

Kitchen / Dining Area

Principal Bedroom

Dressing Room 1

4.58m x 3.52m

4.58m x 3.39m

4.28m x 2.94m

2.50m x 1.96m

15'0" x 11'7"

15'0" x 11'1"

14'1" x 9'8"

8'2" x 6'5"

GROUND, 1ST, 2ND, 3RD FLOORS • PLOTS 84, 94, 105, 116

2 bedroom apartment

3RD FLOOR · PLOT 122

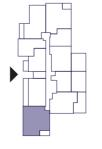


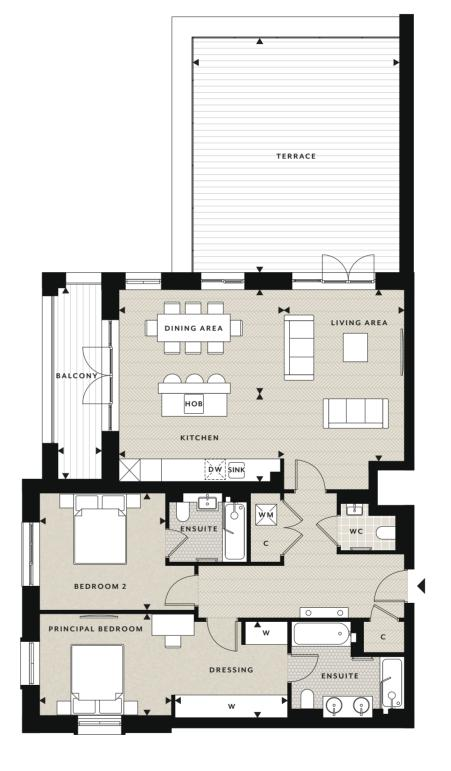


Living / Dining Area	6.08m x 4.82m	19'11" x 15'10"
Kitchen	3.40m x 2.85m	11'2" x 9'4"
Principal Bedroom	3.60m x 2.95m	11'10" x 9'8"
Dressing Room	2.50m x 2.20m	8'2" x 7'3"

ACCOMMODATION

Total Internal Area	99.77 sq m	1074 sq ft	
Balcony	3.50m x 1.47m	11'6" x 4'10"	
Bedroom 2	3.87m x 3.26m	12'8" x 10'8"	











ACCOMMODATION

Total Internal Area	110.67 sq m	1191 sq f	
Terrace	6.64m x 5.85m	21'9" x 19'2'	
Balcony	5.41m x 1.25m	17'9" x 4'1'	
Bedroom 2	3.60m x 3.32m	11'10" × 10'11'	
Principal Bedroom	3.73m x 2.88m	12'3" x 9'5'	
Kitchen	4.67m x 2.50m	15'4" x 8'2'	
Dining Area	4.67m x 2.94m	15'4" x 9'8'	
Living Area	4.86m x 3.41m	15'11" x 11'2'	

4	•	w	С	U	DW	WM	TD
Measurement Points	Entrance	Fitted Wardrobe	Cupboard	Utility	Dishwasher	Space for Washing Machine	Space for Tumble Dryer

 Neasurement Points
 Entrance Points
 Fitted Wardrobe
 Cupboard Utility
 Utility
 Dishwasher Dishwasher
 Space for Washing Machine
 Space for Tumble Drye

4TH FLOOR · PLOT 126

4TH & 5TH FLOOR · PLOT 124







ACCOMMODATION

Total Internal Area	126.32 sq m	1360 sq f1
Terrace	6.37m x 6.17m	20'11" x 23'3
Bedroom 3	3.77m x 2.87m	12'4" × 9'5'
Bedroom 2	3.77m x 3.24m	12'4" x 10'8'
Dressing Room 2	3.16m x 1.45m	10'4" x 4'9'
Dressing Room 1	3.63m x 1.55m	11'11" × 5'1'
Principal Bedroom	4.92m x 2.80m	16'2" x 9'2'
Kitchen	3.49m x 2.56m	11'5" x 8'5'
Living / Dining Area	4.95m x 5.08m	16'3" x 16'8'





NORTH



ACCOMMODATION

Total Internal Area	181.47 sq m	1953 sq ft
Sun Room	6.31m x 3.83m	20'8" × 12'7'
Terrace	7.55m x 6.93m	24'9" x 22'9'
Balcony	3.50m x 1.47m	11'6" x 4'10'
Bedroom 3	4.78m x 2.74m	15'8" x 9'0'
Bedroom 2	3.43m x 3.38m	11'3" × 11'1'
Dressing Room	3.78m x 1.70m	12'5" × 5'7'
Principal Bedroom	5.76m x 3.05m	18'11" × 10'0'
Kitchen / Dining Area	6.08m x 4.70m	19'11" x 15'5'
Living Area	5.01m x 5.72m	16'5" x 18'9'

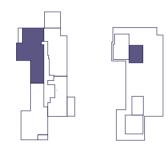
4	•	w	С	U	DW	WM	TD
Measurement Points	Entrance	Fitted Wardrobe	Cupboard	Utility	Dishwasher	Space for Washing Machine	Space for Tumble Dry

VWCUDWWMTDMeasurement PointsEntranceFittedCupboardUtilityDishwasherSpace for Washing MachineSpace for Tumble Drye

4TH & 5TH FLOOR · PLOT 127








ACCOMMODATION

Total Internal Area	185.93 sq m	2001 sq ft	
Sun Room	6.25m x 4.96m	20'6" × 16'3"	
Terrace	9.92m x 5.94m	32'7" × 19'6"	
Balcony	5.41m x 1.25m	17'9" x 4'1"	
Bedroom 3	3.81m x 2.98m	12'6" x 9'9"	
Bedroom 2	3.81m x 3.18m	12'6" × 10'5"	
Dressing Room	5.59m x 1.47m	18'4" x4'10'	
Principal Bedroom	5.59m x 3.25m	18'4" x 10'8"	
Kitchen	4.51m x 2.33m	5m 14'10" x 7'8'	
Dining Area	4.51m × 3.11m	14'10" × 10'2"	
Living Area	4.86m x 3.60m	15'11" x 11'10"	









GUINEVERE **SPECIFICATION**

Individually designed kitchen

- Contemporary styled kitchen
- Karonia Mistral Aria work surface with feature tiled splashback
- Siemens Built-in multi-functional fan assisted oven
- Siemens Built-in microwave oven
- Integrated extractor (chimney extractor where hob is within the island unit)
- Siemens Integrated fridge/freezer
- Caple Integrated wine cooler
- Siemens Integrated dishwasher (selected plots)
- Space and plumbing for separate washer/dryer within utility cupboard
- Stainless steel single bowl sink with mixer tap
- LED under wall unit lighting
- Chrome power sockets above worktops

PENTHOUSE SPECIFICATION

- Silestone work surface
- Stainless Steel one and a half bowl sink
- Miele Built-in multi-functional fan assisted oven
- Miele Built-in combination microwave oven
- Miele 76cm Induction hob
- Space and plumbing for separate washer/dryer within utility cupboard
- Plots with separate utility rooms incorporate co-ordinating cabinetry with laminated work surface and plumbing for washer/dryer





Quality bathrooms


- Contemporary styled bathrooms with white sanitaryware
- Mistral counter tops
- Washbasin with deck mounted taps
- Bespoke cabinetry to all bathrooms with mirror above and feature lighting
- Walk-in shower with fixed head to principal ensuite

- Bath with shower and screen to bathroom
- Bath with shower when separate walk-in/enclosed shower is included within bathroom/ensuite
- WC with dual flush plate, concealed
- Chrome heated towel rail to all bathrooms
- Ceramic wall tiles to selected areas

Heating, electrical & lighting

- Electric panel radiators with individual thermostat with integrated timer
- Centralized mechanical extract ventilation LED downlights to hall, kitchen/living to kitchen, bathroom and ensuite(s)
- White finished switches and sockets
- Shaver sockets provided to bathroom and ensuite(s)
- area, all bedrooms and bathrooms
- LED pendant lighting to dining area

32 - KNIGHTS QUARTER 33 - GUINEVERE APARTMENTS



Interior finishes

- Two panelled entrance door in wood finish with satin brass handle
- Two panel satin white finished door with brushed nickel or brass finish door furniture
- Full height wardrobes with shaker hinged doors or walk in wardrobe to the principal bedroom (refer to individual apartment drawing)
- Satin paint finish to all internal joinery
- Herringbone laminate wood effect flooring to hall and kitchen/living/dining area
- Tiled floor to bathrooms
- Fitted carpets to all bedrooms

PENTHOUSE SPECIFICATION

- Feature tiled floor to entrance hall
- Painted Timber staircase with twisted spindle leading to sun room with glass balustrade to top section entering sun room (where applicable)



Communal areas

- Video door entry phone system linked from entrance door
- Clear toughened glass finish balustrades with stainless steel handrail and supports from basement to first floor. Metal balustrade and handrail to all other floors
- Communal secure postal boxes located on ground floor
- Tiled entrance hall, with carpeted upper floor, stairs and landings
- Lift to all apartments finished in stainless steel with mirror and tiled floor
- Emergency telephone to lift
- 13 amp single power sockets (for cleaning equipment)
- Lighting controlled by movement sensors
- Mains operated smoke detectors to all floors
- Residents Gymnasium
- Secure cycle storage area
- Communal satellite dish
- External lighting, wall mounted downlights to balconies and terraces
- Landscaped public areas
- Enclosed refuse and additional communal cycle storage
- Landlords external water supply
- Secure basement parking provided for apartments and penthouses
- Infrastructure to support electric car charging
- Concierge Service

Security and peace of mind

- High security apartment entrance door with multi point locking system
- Video entry phone system to communal entrance via panel in hallway
- Mains fed smoke detector with battery back up, fitted to hall
- 10 Year NHBC Buildmark Scheme
- 2 year Berkeley warranty





Home entertainment & communications

- TV points to living and all bedrooms
- Wired for Sky Q to living area
- Communal Digital TV aerial/Satellite dish and distribution amplifier provided
- Telephone point to living room
- Cat 6 pre-wired Home Network points provided to living and principal bedroom in two bedroom apartments and some one bed apartments (refer to individual apartment drawings)
- USB Charging Points provided to kitchen and all bedrooms

Computer generated images are indicative only. Your attention is drawn to the fact that in rare circumstances it may not be possible to obtain the exact products or materials referred to in the specification. Berkeley reserves the right to alter, amend or update the specification, which may include changes in the colour, material and/or brand specified. In such cases, a similar alternative will be provided. Berkeley reserves the right to make these changes as required. A number of choice and options are available to personalise your home. Choices and options are subject to timeframes availability and change.



NIGHTS QUARTER



TRANSFORMING LIFESTYLES

Taking action on climate change and giving you ways to live more sustainably. We're building efficient homes that use less energy over their lifetime, with sustainable travel



supported by the Berkeley Foundation.

Please scan this QR code for more information on how we are **TRANSFORMING TOMORROW**

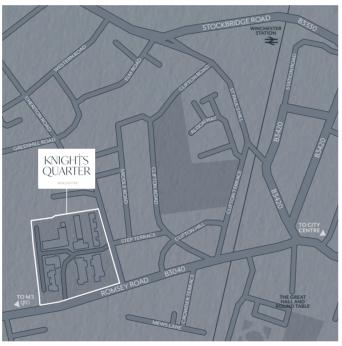


Get in touch

Sales Suite Open Daily 10am - 5pm Knights Quarter, Romsey Road, Winchester SO22 5DE Telephone: 01962 679000

> knightsquarter.co.uk knightsquarter@berkeleyhomes.co.uk





Maps are not to scale and show approximate locations only. The information in this document is indicative and is intended to act as a guide only as to the finished product. Accordingly, due to Berkeley's policy of continuous improvement, the finished product may vary from the information provided. It may not be possible to provide the exact materials as referred to in the brochure. In such cases a suitable alternative will be provided. Berkeley reserves the right to make these changes as required. These particulars should not be relied upon as statements of fact or representations and applicants must satisfy themselves by inspection or otherwise as to their correctness. This information does not constitute a contract or warranty. The dimensions given on plans are subject to minor variations and are not intended to be used for carpet sizes, applicance sizes or items of furniture. Knights Quarter is a marketing name and will not necessarily form part of the approved postal address. Applicants are advised to contact Berkeley to ascertain the availability of any particular property.







