



Contents

- Welcome to Friars Oak
- 03
- Personalise your home



Included as standard




Our homes







Take your next step

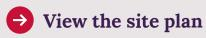




Located close to Hassocks village and offers the perfect balance between tranquil village life and the nearby buzz of Brighton.

The homes at this development will be thoughtfully designed to take into account local surroundings and cater for modern living. All our homes are energy efficient with triple glazing, electric vehicle charging ports and PV panels on selected homes.













Personalise your home

A new Taylor Wimpey home is a blank canvas, ready for you to put your stamp on even before you move in.

You can choose from a range of high quality options for your kitchen, bedroom and bathroom to suit your taste – all from the comfort of your sofa. We offer dark and light kitchen units and patterned or plain tiles for your bathroom, so whatever your preferred style, we've got you covered.

Using our innovative Options Online tool, you can visualise your new home room-by-room and customise each as you go. You can also choose your options with the help of your Sales Executive if you'd prefer.

Our customers have created some fantastic spaces in their homes and you can get inspiration from their choices by following us on Instagram. You can also check out a host of interior design tips on our website.







Options availability is subject to build stage of plots and options won't be available if plots have reached a certain build stage. Please contact the Sales Executive for further information.

Included as standard

From the external features to the finishing touches, every detail of our homes is designed with our customers in mind.

While you'll have the choice to upgrade some of our standard offerings, all of our houses are fitted with a range of high quality features at no extra cost to you.

You'll find a complete list of all items that come as standard in your house below.



Kitchens

All homes have fully integrated kitchens with beautiful units and worktop. You can choose your preferred style and colour to create your perfect cooking and entertaining space.

A range of accessories including stylish splashbacks, a stainless steel sink, and lighting give your kitchen a clean, contemporary finish. You'll get a modern, energy-efficient AEG oven with a built-in gas hob and, integrated hood, and extractor fan too.

Utility rooms*

Units will be fitted to match your chosen kitchen style, complete with a stainless steel sink. If your home has a toilet in the utility room, we'll fit a contemporary white basin and toilet for a sleek finish.



Bathrooms, en suites* and shower rooms*

Modern white sanitaryware, including a toilet, basin and bath with chrome Ideal Standard taps give your main bathroom a clean look. The same sanitaryware is fitted in en suites and shower rooms, which also benefit from an Aqualisa shower and glass enclosure. For a distinct look, we offer a varied range of Porcelanosa ceramic wall tiles for you to choose from to make your bathroom and en suite stand out from the crowd.

Garden*

The outside of your home is just as carefully considered as the inside. You'll get a fully turfed front and back garden, plus the front garden is landscaped – including plants. The back garden includes a slabbed area and your privacy is protected by a garden fence.



All of the specification listed is included in our houses as standard. For the specification included in our apartments, please see the separate apartment specification list. Standard specifications are correct at time of going to print, but are subject to change without notice. Please contact the Sales Executive for further information. * = Where applicable.

Specification of our houses

Kitchens	
Laminate or Silestone worktops with matching upstand**	✓
Ascona stainless steel 1.5 bowl inset sink** or Zeta 150U stainless steel 1.5 undermount sink**	✓
Fitted kitchen with choice of door fronts*	✓
Zeno chrome monobloc mixer tap, pressure reducing valve, tap brace and mounted sink* or Franke Ascona chrome monobloc mixer tap, pressure reducing valve and mounted workshop*	✓
Stainless steel double eye-level electric oven**	✓
4 or 5 ring gas hob	✓
Fully integrated dishwasher, fridge/freezer and washing machine [^]	✓
Glass splashback above hob	✓
Bathrooms, en suites, utility and cloakrooms	
Chrome mixer taps and fittings	✓
Choice of tiling from selected range*	✓
Aqualisa - chrome TWBAR2.21 thermostatic shower over bath	✓
Stelrad slimline chrome towel rail to bathroom, en suites and utility rooms	✓
Modern white sanitaryware	✓
Bedroom furniture	
Goodings fitted mirrored wardrobe to bedroom 1 and bedroom 2** Optional upgrade available to 2 and 3 bedroom homes	✓
Central heating/hot water system	
Fully programmable dual zone gas central heating providing hot water	✓
White thermostatic controlled radiators	✓
Mains pressure hot water system providing plumbing free roof space	✓
Cavity wall insulation	✓
Loft insulation in line with building regulations	✓
Electrical features	
Power points in line with NHBC requirements	✓
TV socket to living room and every bedroom	✓

① = Standard features * = Options, upgrades and colour choices are available subject to stage of construction † = Where applicable

^ = Some are located in utility room – house type dependent ** = House type specific

Specification of our houses

Electrical features cont.	
Master telephone socket to living room	✓
CAT 5e data cabling	✓
One double socket in kitchen to incorporate USB charging points	✓
Light and power socket to detached garages within curtilage area (site layout dictates)	✓
EV charging point to each home	✓
Stainless steel undercupboard and plinth lighting and chrome downlights in kitchen	✓
Downlights in chrome finish to wet rooms, including the cloakroom, bathroom, en-suite and utility	✓
Finishing touches	
White light finish to walls and ceilings	✓
White paint to woodwork	✓
Vicama white doors	✓
Vicama white double doors with glass panel**	✓
Kardean flooring to all wet areas, kitchen, kitchen/dining area and utility	✓
Carpet to remaining rooms, excluding the hallway area	✓
Full-height tiling to walls above bath and shower*	✓
External features	
White letters on slate back door numerals	✓
Light with PIR sensor fitted to front of property	✓
Outside tap to rear garden	✓
Bell push wired doorbell	✓
Security and safety	
Mains operated smoke and carbon monoxide detectors supplied in line with building regulations	✓
Gardens, paths and drives	
Front garden turfed and shrubbed, plus turf to rear garden [†]	✓
NHBC 10-year warranty	
NHBC 10-year Buildmark policy	✓
Taylor Wimpey warranty for 2 years from date of legal completion	✓



FIND OUT MORE

* = Options, upgrades and colour choices are available subject to stage of construction † = Where applicable

^ = Some are located in utility room – house type dependent ** = House type specific

Our homes





3 bedroom homes



→ 4 bedroom homes



→ View the site plan



The Clayton

2 BEDROOM HOME, TOTAL 907.51 sq. ft. / 84.31m²



GROUND FLOOR Kitchen/Dining/Living Room8.00m × 5.63m max. 26'3" × 18'6" max.



FIRST FLOOR Bedroom 1

 $4.1 \text{m} \times 3.08 \text{m} \text{ max}$. $13'4" \times 10'1" \text{ max}$.

Bedroom 2

3.2m × 3.5m 11'9" × 10'9"



The floor plans depict a typical layout of this house type. For exact plot specification, details of external and internal finishes, dimensions and floor plan differences consult your Sales Executive. The sq ft/ sq m stated is the net sales area described in the RICS Code of Measurement 6th Edition. It is the area of the building measured to the plaster finish of the perimeter walls at each floor level. The measurement includes internal walls, service boxings and voids over stairs. It excludes internal garages and areas with less than 1.5m headroom. All dimensions are + or - 50mm and floor plans are not shown to scale. The kitchen layout and intrinsure positions are for indicative purposes only. The computer generated image is for illustrative purposes only and it is from an imaginary viewpoint within an open space area. Its purpose is to give a feel for the development, not an accurate description of each property. The illustration shows a typical Taylor Wimpey home of this type, but there are, however, variances from site to site. External materials, finishes, landscaping and the position of garages (where provided) may vary throughout the development. Properties may also be built handed (mirror image). Images may include optional upgrades at an additional cost. Please ask for further details. Please speak to our Sales Executives regarding the tenure of our new homes. 55663 / November 2024



The Friar

2 BEDROOM HOME, TOTAL 922.51 sq. ft. / 85.70m²



GROUND FLOOR

Kitchen/Dining Area max.

5.6m × 2.5m 18'6" × 8'5" **Living Room** 3.7m × 3.2m 12'5" × 10'6"

Study

3.2m × 1.7m 10'6" × 5'10"



FIRST FLOOR

Bedroom 1 max.

4.0m × 3.9m 13'3" × 12'10"

Bedroom 2 max.

4.0m × 3.9m 13'3" × 13'0"



View our current availability

The floor plans depict a typical layout of this house type. For exact plot specification, details of external and internal finishes, dimensions and floor plan differences consult your Sales Executive. The sq ft/sq m stated is the net sales area described in the RICS Code of Measurement 6th Edition. It is the area of the building measured to the plaster finish of the perimeter walls at each floor level. The measurement includes internal walls, service boxings and voids over statis. It excludes internal ayout and furniture positions are for indicative purposes only. The computer generated image is for illustrative purposes only and it is from an imaginary viewpoint within an open space area. Its purpose is to give a feel for the development, not an accurate description of each property. The illustration shows a typical Taylor Wimpey home of this type, but there are, however, variances from site to site. External materials, finishes, landscaping and the position of garages (where provided) may vary throughout the development. Properties may also be built handed (mirror image). Images may include optional upgrades at an additional cost. Please ask for further details. Please speak to our Sales Executives regarding the tenure of our new homes. 55663 / November 2024



The Salvat

3 BEDROOM HOME, TOTAL 1,067.84 sq. ft. / 99.21m²



GROUND FLOOR

Kitchen/Dining area

5.3m × 2.8m 17'3" × 9'1"

Living Room

5.3m × 4.3m 17'3" × 14'1"



FIRST FLOOR

Bedroom 1 max. 3.3m × 3.0m 10'8" × 9'8" Bedroom 2 4.2m × 2.9m 13'7" × 9'5" Bedroom 3 3.3m × 2.3m 10'8" × 7'10"



View our current availability

The floor plans depict a typical layout of this house type. For exact plot specification, details of external and internal finishes, dimensions and floor plan differences consult your Sales Executive. The sq ft/sq m stated is the net sales area described in the RICS Code of Measurement 6th Edition. It is the area of the building measured to the plaster finish of the perimeter walls at each floor level. The measurement includes internal and surple states in the extension of the plaster finish of the perimeter walls at each floor level. The measurement includes internal and surple states in the inchen layout and furniture positions are for indicative purposes only. The computer generated image is for illustrative purposes only and it is from an imaginary viewpoint within an open space area. Its purpose is to give a feel for the development, not an accurate description of each property. The illustration shows a typical Taylor Wimpey home of this type, but there are, however, variances from site to site. External materials, finishes, landscaping and the position of garages (where provided) may vary throughout the development. Properties may also be built handed (mirror image). Images may include optional upgrades at an additional cost. Please ask for further details. Please speak to our Sales Executives regarding the tenure of our new homes. 55663 / November 2024



The Oak

3 BEDROOM HOME, TOTAL 1,135.57 sq. ft. / 105.50m²





GROUND FLOOR

Kitchen/Dining Area

5.6m × 3.3m 18'3" × 11'0"

Living Room

5.6m × 3.7m 18'3" × 12'1"

FIRST FLOOR

Bedroom 1

3.4m × 3.4m 11'5" × 11'2"

Bedroom 2 max.

3.7m × 2.7m 12'4" × 9'1"

Bedroom 3

3.7m × 2.7m 12'4" × 9'1"



View our current availability

The floor plans depict a typical layout of this house type. For exact plot specification, details of external and internal finishes, dimensions and floor plan differences consult your Sales Executive. The sq ft/sq m stated is the net sales area described in the RICS Code of Measurement 6th Edition. It is the area of the building measured to the plaster finish of the perimeter walls at each floor level. The measurement includes internal walls, service boxings and voids over stairs. It excludes internal garages and areas with less than 1.5m headroom. All dimensions are + or - 50mm and floor plans are not shown to scale. The kitchen layout and intrinsture positions are for indicative purposes only. The computer generated image is for illustrative purposes only and it is from an imaginary viewpoint within an open space area. Its purpose is to give a feel for the development, not an accurate description of each property. The illustration shows a typical Taylor Wimpey home this type, but there are, however, variances from site to site. External materials, finishes, landscaping and the position of garages (where provided) may vary throughout the development. Properties may also be built handed (mirror image). Images may include optional upgrades at an additional cost. Please ask for further details. Please speak to our Sales Executives regarding the tenure of our new homes. 55663 / November 2024



The Lewis

3 BEDROOM HOME, TOTAL 961.62 sq. ft. / 89.34m²



GROUND FLOOR

Kitchen/Dining Area

5.1m × 3.0m 17'0" × 10'1"

Living Room

5.1m × 3.3m 17'0" × 11'1"



FIRST FLOOR

Bedroom 1 3.4 m × 3.3m	11'1" × 10'11"
Bedroom 2 3.1m × 2.7m	10'3" × 8'11"
Bedroom 3 3.1m × 2.3m	10'3" × 7'10"



> View our current availability

The floor plans depict a typical layout of this house type. For exact plot specification, details of external and internal finishes, dimensions and floor plan differences consult your Sales Executive. The sq ft/ sq m stated is the The floor plans depict a typical layout of this house type. For exact plot specification, details of external and internal finishes, dimensions and floor plan differences consuit your vales executive. In explicit specification, details of external and internal finishes, dimensions and floor plan differences consuit your vales executive. In explicit specification, details of external and internal finishes, dimensions and floor plan and floor plans are not shown to scale. The kitchen layout and furniture positions are for indicative purposes only. The computer generated image is for illustrative purposes only and it is from an imaginary viewpoint within an open space area. Its purpose is to give a feel for the development, not an accurate description of each property. The illustration shows a typical Taylor Wimpey home of this type, but there are, however, variances from site to site. External matherials, finishes, landscaping and the position of garages (where provided) may vary throughout the development. Properties may also be built handed (mirror image). Images may include optional upgrades at an additional cost. Please ask for further details. Please speak to our Sales Executives regarding the tenure of our new homes. 55663 / November 2024



The Hove

3 BEDROOM HOME, TOTAL 1,064.39 sq. ft. / 98.88m²



GROUND FLOOR

Kitchen/Dining Area/Living Room 6.8m × 5.1m

22'7" × 17'5"

Study

2.7m × 1.9m 9'1" × 6'4"



FIRST FLOOR

Bedroom 2 max.

3.1m × 2.8m 10'1" × 9'1"

Bedroom 3

4.06m × 2.8m 13'4" × 9'4"



SECOND FLOOR

Bedroom 1 max.

12'7" × 9'0" 3.9m × 2.7m



View our current availability

The floor plans depict a typical layout of this house type. For exact plot specification, details of external and internal finishes, dimensions and floor plan differences consult your Sales Executive. The sq ft/sq m stated is the ne noor plans despired a typical alyofut of this nouse type. For exact plot specification, details of external and internal finishes, dimensions and noor plan differences consult your sales executive. The sqrt x ag fasted is the rest and the provided in the RICS Code of Measurement 6th Edition. It is the area of the building measured to the plaster finish of the perimeter walls at each floor level. The measurement includes internal walls, service boxings and voids over stairs. It excludes internal garages and areas with less than 1.5m headroom. All dimensions are + or - 50mm and floor plans are not shown to scale. The kitchen layout and furniture positions are for indicative purposes only. The computer generated image is for illustrative purposes only and it is from an imaginary viewpoint within an open space area. Its purpose is to give a feel for the development, not an accurate description of each property. The illustration shows a typical Taylor Wimpey home of this type, but there are, however, variances from site to site. External matherials, finishes, landscaping and the position of garages (where provided) may vary throughout the development. Properties may also be built handed (mirror image). Images may include optional upgrades at an additional cost. Please ask for further details. Please speak to our Sales Executives regarding the tenure of our new homes. 55663 / November 2024



The Ockenden

3 BEDROOM HOME, TOTAL 1,185.49 sq. ft. / 110.14m²



GROUND FLOOR

Kitchen/Dining Area max.

5.6m × 4.1m 18'6" × 13'8"

Living Room

4.1m × 3.8m 13'8" × 12'6"



FIRST FLOOR

Bedroom 2

4.1m × 3.2m 13'8" × 10'6"

Bedroom 3

4.1m × 2.7m 13'8" × 9'1"



SECOND FLOOR

Bedroom 1 max.

3.9m × 3.0m 13'2" × 10'1"



View our current availability

The floor plans depict a typical layout of this house type. For exact plot specification, details of external and internal finishes, dimensions and floor plan differences consult your Sales Executive. The sq ft/sq m stated is the net sales area described in the RICS Code of Measurement 6th Edition. It is the area of the building measured to the plaster finish of the perimeter walls at each floor level. The measurement includes internal walls, service boxings and voids over stairs. It excludes internal agraages and areas with less than 1.5m headroom. All dimensions are + or - 50mm and floor plans are not shown to scale. The kitchen layout and furniture positions are for indicative purposes only. The computer generated image is for illustrative purposes only and it is from an imaginary viewpoint within an open space area. Its purpose is to give a feel for the development, not an accurate description of each property. The illustration shows a typical Taylor Wimpey home of this type, but there are, however, variances from site to site. External materials, finishes, landscaping and the position of garages (where provided) may vary throughout the development. Properties may also be built handed (mirror image). Images may include optional upgrades at an additional cost. Please ask for further details. Please speak to our Sales Executives regarding the tenure of our new homes. 55663 / November 2024



The Featherstone

3 BEDROOM HOME, TOTAL 1,232.32 sq. ft. / 114.49m²



GROUND FLOOR

Kitchen/Dining Area

4.9m × 3.6m 16'0" × 9'8"

Living Room

3.8m × 4.8m 12'4" × 15'7"



FIRST FLOOR

Bedroom 1

4.9m × 3.0m 16'0" × 9'8"

Bedroom 2

4.9m × 2.9m 16'0" × 9'5"

Bedroom 3

4.1m × 3.1m 13'4" × 10'1"



View our current availability

The floor plans depict a typical layout of this house type. For exact plot specification, details of external and internal finishes, dimensions and floor plan differences consult your Sales Executive. The sq ft/ sq m stated is the net sales area described in the RICS Code of Measurement 6th Edition. It is the area of the building measured to the plaster finish of the perimeter walls at each floor level. The measurement includes internal walls, service boxings and voids over stairs. It excludes internal garages and areas with less than 1.5m headroom. All dimensions are + or - 50mm and floor plans are not shown to scale. The kitchen layout and intrinsure positions are for indicative purposes only. The computer generated image is for illustrative purposes only and it is from an imaginary viewpoint within an open space area. Its purpose is to give a feel for the development, not an accurate description of each property. The illustration shows a typical Taylor Wimpey home of this type, but there are, however, variances from site to site. External materials, finishes, landscaping and the position of garages (where provided) may vary throughout the development. Properties may also be built handed (mirror image). Images may include optional upgrades at an additional cost. Please ask for further details. Please speak to our Sales Executives regarding the tenure of our new homes. 55663 / November 2024.



The Jill

3 BEDROOM HOME, TOTAL 1,298.14 sq. ft. / 120.60m²



GROUND FLOOR

Kitchen/Dining Room

4.4m × 4.2m 14'6" × 14'1"

Living Room

5.1m × 3.2m 17'0" × 10'7"

Study

3.6m × 2.8m 12'1" × 9'4"



FIRST FLOOR

Bedroom 1 max.

4.4m × 4.2m 14'6" × 14'1"

Bedroom 2 max.

4.03m × 3.2m 13'3" × 10'8"

Bedroom 3 max.

3.4m × 2.8m 11'2" × 9'3"



View our current availability

The floor plans depict a typical layout of this house type. For exact plot specification, details of external and internal finishes, dimensions and floor plan differences consult your Sales Executive. The sq ft/sq m stated is the net sales area described in the RICS Code of Measurement 6th Edition. It is the area of the building measured to the plaster finish of the perimeter walls at each floor level. The measurement includes internal walls, services howing sand voids over statis. It excludes internal garages and areas with less than 1.5m headroom. All dimensions are + or - 50mm and floor plans are not shown to scale. The kitchen layout and furniture positions are for indicative purposes only. The computer generated image is for illustrative purposes only and it is from an imaginary viewpoint within an open space area. Its purpose is to give a feel for the development, not an accurate description of each property. The illustration shows a typical Taylor Wimpey home of this type, but there are, however, variances from site to site. External materials, finishes, landscaping and the position of garages (where provided) may vary throughout the development. Properties may also be built handed (mirror image). Images may include optional upgrades at an additional cost. Please ask for further details. Please speak to our Sales Executives regarding the tenure of our new homes. 55663 / November 2024



The Duncton

3 BEDROOM HOME, TOTAL 1,002.19 sq. ft. / 93.11m²



GROUND FLOOR

Kitchen/Dining Room max.

5.5m × 3.4m 18'2" × 11'3"

Living Room

5.5m × 3.2m 18'2" × 10'6"



FIRST FLOOR

Bedroom 1 max.

3.9m × 3.6m 12'11" × 11'11"

Bedroom 2 max.

3.2m × 3.0m 10'7" × 9'10"

Bedroom 3

3.4m × 2.2m 11'3" × 7'3"



View our current availability

The floor plans depict a typical layout of this house type. For exact plot specification, details of external and internal finishes, dimensions and floor plan differences consult your Sales Executive. The sq ft/ sq m stated is the net sales area described in the RICS Code of Measurement 6th Edition. It is the area of the building measured to the plaster finish of the perimeter walls at each floor level. The measurement includes internal walls, service boxings and voids over stairs. It excludes internal garages and areas with less than 1.5m headroom. All dimensions are + or - 50mm and floor plans are not shown to scale. The kitchen layout and intrinsure positions are for indicative purposes only. The computer generated image is for illustrative purposes only and it is from an imaginary viewpoint within an open space area. Its purpose is to give a feel for the development, not an accurate description of each property. The illustration shows a typical Taylor Wimpey home of this type, but there are, however, variances from site to site. External materials, finishes, landscaping and the position of garages (where provided) may vary throughout the development. Properties may also be built handed (mirror image). Images may include optional upgrades at an additional cost. Please ask for further details. Please speak to our Sales Executives regarding the tenure of our new homes. 55663 / November 2024



The Plomer

4 BEDROOM HOME, 1,237.32 sq. ft. / 114.95m²



GROUND FLOOR

Kitchen/Dining Area max.

6.1m × 5.0m 20'2" × 16'8"

Living Room

3.9m × 3.8m 12'11" × 12'8"



FIRST FLOOR

Bedroom 2

3.8m × 3.1m 12'8" × 10'5"

Bedroom 3

3.3m × 2.8m 11'0" × 9'5"

Bedroom 4

3.5m × 2.1m 11'8 × 7'0"



SECOND FLOOR

Bedroom 1 max.

 $3.7m \times 3.7m$ $12'5" \times 12'2"$



View our current availability

The floor plans depict a typical layout of this house type. For exact plot specification, details of external and internal finishes, dimensions and floor plan differences consult your Sales Executive. The sq ft/ sq m stated is the net sales area described in the RICS Code of Measurement 6th Edition. It is the area of the building measured to the plaster finish of the perimeter walls at each floor level. The measurement includes internal walls, service boxings and voids over stairs. It excludes internal garages and areas with less than 1.5m headroom. All dimensions are + or - 50mm and floor plans are not shown to scale. The kitchen layout and furniture positions are for indicative purposes only. The computer generated image is for illustrative purposes only and it is from an imaginary viewpoint within an open space area. Its purpose is to give a feel for the development, not an accurate description of each property. The illustration shows a typical Taylor Wimpey home of this type, but there are, however, variances from site to site. External materials, finishes, landscaping and the position of garages (where provided) may vary throughout the development. Properties may also be built handed (mirror image). Images may include optional upgrades at an additional cost. Please ask for further details. Please speak to our Sales Executives regarding the tenure of our new homes. 55663 / November 2024



The Wood

4 BEDROOM HOME, TOTAL 1,488.07 sq. ft. / 138.25m²







GROUND FLOOR

Kitchen/Dining Area

6.09m × 3.0m 20'0" × 9'11" **Living Room**5.1m × 3.6m 17'0" × 11'10" **Study**

2.9m × 2.4m 9'6" × 7'11"

FIRST FLOOR

Bedroom 1 max. 4.5m × 3.6m 15'0" × 12'1" Bedroom 2 max. 4.06m × 3.08m 13'4" × 10'2" Nursery 3.08m × 1.9m 10'2" × 6'4"

SECOND FLOOR

Bedroom 3 max. 3.6m × 3.2m 12'1" × 10'7"

Bedroom 4 max. 3.2m × 3.08m 10'7" × 10'2"



The floor plans depict a typical layout of this house type. For exact plot specification, details of external and internal finishes, dimensions and floor plan differences consult your Sales Executive. The sq ft/ sq m stated is the net sales area described in the RICS Code of Measurement 6th Edition. It is the area of the building measured to the plaster finish of the perimeter walls at each floor level. The measurement includes internal walls, service boxings and voids over stairs. It excludes internal garages and areas with less than 1.5m headroom. All dimensions are + or - 50mm and floor plans are not shown to scale. The kitchen layout and furniture positions are for indicative purposes only. The computer generated image is for illustrative purposes only and it is from an imaginary viewpoint within an open space area. Its purpose is to give a feel for the development, not an accurate description of each property. The illustration shows a typical Taylor Wimpey home of this type, but there are, however, variances from site to site. External materials, finishes, landscaping and the position of garages (where provided) may vary throughout the development. Properties may also be built handed (mirror image). Images may include optional upgrades at an additional cost. Please ask for further details. Please speak to our Sales Executives regarding the tenure of our new homes. 55663 / November 2024



The Adastra

4 BEDROOM HOME, TOTAL 1,527.52 sq. ft. / 141.91m²





 Kitchen/Dining Area

 7.5m × 3.8m
 24'9" × 12'8"

 Living Room
 5.6m × 3.7m

 18'7" × 12'2"

 Study
 3.7m × 1.8m

 12'2" × 5'11"



FIRST FLOOR

 Bedroom 1 max.

 3.7m × 3.2m
 12'2" × 10'10"

 Bedroom 2 max.

 3.7m × 3.05m
 12'3" × 10'0"

 Bedroom 3 max.

 3.7m × 3.07m
 12'3" × 10'1"

 Bedroom 4 max.

 3.8m × 2.8m
 12'9" × 9'4"



View our current availability

The floor plans depict a typical layout of this house type. For exact plot specification, details of external and internal finishes, dimensions and floor plan differences consult your Sales Executive. The sq ft/sq m stated is the net sales area described in the RICS Code of Measurement 6th Edition. It is the area of the building measured to the plaster finish of the perimeter walls at each floor level. The measurement includes internal and surple states in the extension of the plaster finish of the perimeter walls at each floor level. The measurement includes internal and surple states in the inchen layout and furniture positions are for indicative purposes only. The computer generated image is for illustrative purposes only and it is from an imaginary viewpoint within an open space area. Its purpose is to give a feel for the development, not an accurate description of each property. The illustration shows a typical Taylor Wimpey home of this type, but there are, however, variances from site to site. External materials, finishes, landscaping and the position of garages (where provided) may vary throughout the development. Properties may also be built handed (mirror image). Images may include optional upgrades at an additional cost. Please ask for further details. Please speak to our Sales Executives regarding the tenure of our new homes. 55663 / November 2024



The Albion

4 BEDROOM HOME, TOTAL 1,555.53 sq. ft. / 144.51m²



GROUND FLOOR

Kitchen max. 5.1m × 4.3m	16'11" × 14'2"
Dining Area 3.6m × 3.2m	12'0" × 10'9"
Living Room 4.9m × 3.8m	16'3" × 12'7"
Study 2.0m × 2.0m	6'7" × 6'10"



FIRST FLOOR

Bedroom 1 max. 5.03m × 3.8m	16'6" × 12'7"
Bedroom 2 max. 4.3m × 3.1m	14'1" × 10'5"
Bedroom 3 3.7m × 3.2m	12'3" × 10'8"
Bedroom 4 3.1m × 2.8m	10'5" × 9'6"



View our current availability

The floor plans depict a typical layout of this house type. For exact plot specification, details of external and internal finishes, dimensions and floor plan differences consult your Sales Executive. The sq ft/sq m stated is the net sales area described in the RICS Code of Measurement 6th Edition. It is the area of the building measured to the plaster finish of the perimeter walls at each floor level. The measurement includes internal walls, service boxings and voids over statirs. It excludes internal garages and areas with less than 1.5m headroom. All dimensions are + or -50mm and floor plans are not shown to scale. The kitchen layout and furniture positions are for indicative purposes only. The computer generated image is for illustrative purposes only and it is from an imaginary viewpoint within an open space area. Its purpose is to give a feel for the development, not an accurate description of each property. The illustration shows a typical Taylor Wimpey home of this type, but there are, however, variances from site to site. External materials, finishes, landscaping and the position of garages (where provided) may vary throughout the development. Properties may also be built handed (mirror image). Images may include optional upgrades at an additional cost. Please ask for further details. Please speak to our Sales Executives regarding the tenure of our new homes. 55663 / November 2024



The Lloyd

4 BEDROOM HOME, TOTAL 1,828.59 sq. ft. / 169.88m²



GROUND FLOOR

Kitchen max. 3.2m × 3.7m	10'7" × 12'2"
Dining Area 4.4m × 2.9m	14'4" × 12'2"
Living Room 5.5m × 4.5m	18'4" × 14'10"
Family Room 3.2m × 3.4m	11'5" × 10'8"



FIRST FLOOR

Bedroom 1 max. 5.6m × 4.5m	18'6" × 14'10"
Bedroom 2 max. 3.6m × 3.2m	10'6" × 11'10"
Bedroom 3 max. 3.7m × 3.6m	12'3" × 11'10"
Bedroom 4 3.6m × 2.2m	11'10" × 7'5"



View our current availability

The floor plans depict a typical layout of this house type. For exact plot specification, details of external and internal finishes, dimensions and floor plan differences consult your Sales Executive. The sq ft/sq m stated is the net sales area described in the RICS Code of Measurement 6th Edition. It is the area of the building measured to the plaster finish of the perimeter walls at each floor level. The measurement includes internal walls, service boxings and voids over statis. It excludes internal agrarges and areas with less than 1.5m headroom. All dimensions are + or - 50mm and floor plans are not shown to scale. The kitchen layout and furniture positions are for indicative purposes only. The computer generated image is for illustrative purposes only and it is from an imaginary viewpoint within an open space area. Its purpose is to give a feel for the development, not an accurate description of each property. The illustration shows a typical Taylor Wimpey home of this type, but there are, however, variances from site to site. External materials, finishes, landscaping and the position of garages (where provided) may vary throughout the development. Properties may also be built handed (mirror image). Images may include optional upgrades at an additional cost. Please ask for further details. Please speak to our Sales Executives regarding the tenure of our new homes. 55663 / November 2024



The Pearce

4 BEDROOM HOME, TOTAL 1,793.64 sq. ft. / 166.63m²



GROUND FLOOR

Kitchen/Dining Area/Family Room 9.4m × 3.7m 30'8" × 12'1"

J.4111 ^ J./111

Living Room max.

5.5m × 4.5m 18'4" × 14'8"



FIRST FLOOR

Bedroom 1 max.

4.5m × 3.6m	14'10" × 11'10"
Bedroom 2 3.6m × 3.2m	11'10" × 10'6"
Bedroom 3 3.7m × 3.6m	12'3" × 11'10"
Bedroom 4 3.6m × 2.2m	11'10" × 7'5"



View our current availability

The floor plans depict a typical layout of this house type. For exact plot specification, details of external and internal finishes, dimensions and floor plan differences consult your Sales Executive. The sq ft/sq m stated is the net sales area described in the RICS Code of Measurement 6th Edition. It is the area of the building measured to the plaster finish of the perimeter walls at each floor level. The measurement includes internal walls, service boxings and voids over statis. It excludes internal agrarges and areas with less than 1.5m headroom. All dimensions are + or - 50mm and floor plans are not shown to scale. The kitchen layout and furniture positions are for indicative purposes only. The computer generated image is for illustrative purposes only and it is from an imaginary viewpoint within an open space area. Its purpose is to give a feel for the development, not an accurate description of each property. The illustration shows a typical Taylor Wimpey home of this type, but there are, however, variances from site to site. External materials, finishes, landscaping and the position of garages (where provided) may vary throughout the development. Properties may also be built handed (mirror image). Images may include optional upgrades at an additional cost. Please ask for further details. Please speak to our Sales Executives regarding the tenure of our new homes. 55663 / November 2024



The Beacon

4 BEDROOM HOME, TOTAL 1,934.42 sq. ft. / 179.71m²



GROUND FLOOR

Kitchen/Dining Area

6.5m × 5.2m	21'6" × 17'3"
Living Room 5.1m × 4.7m	17'0" × 15'7"
Study max. 3.5m × 2.6m	11'6" × 8'8"



FIRST FLOOR

Bedroom 1 max. 5.2m × 4.7m	17'1" × 15'7"
Bedroom 2 3.8m × 3.6m	12'8" × 12'0"
Bedroom 3 4.8m × 2.7m	15'9" × 9'2"
Bedroom 4 3.5m × 3.4m	11'6" × 11'2"



View our current availability

The floor plans depict a typical layout of this house type. For exact plot specification, details of external and internal finishes, dimensions and floor plan differences consult your Sales Executive. The sq ft/ sq m stated is the The floor plans depict a typical layout of this house type. For exact plot specification, details of external and internal finishes, dimensions and floor plan differences consuit your vales executive. In explicit specification, details of external and internal finishes, dimensions and floor plan differences consuit your vales executive. In explicit specification, details of external and internal finishes, dimensions and floor plan and floor plans are not shown to scale. The kitchen layout and furniture positions are for indicative purposes only. The computer generated image is for illustrative purposes only and it is from an imaginary viewpoint within an open space area. Its purpose is to give a feel for the development, not an accurate description of each property. The illustration shows a typical Taylor Wimpey home of this type, but there are, however, variances from site to site. External matherials, finishes, landscaping and the position of garages (where provided) may vary throughout the development. Properties may also be built handed (mirror image). Images may include optional upgrades at an additional cost. Please ask for further details. Please speak to our Sales Executives regarding the tenure of our new homes. 55663 / November 2024



The Jack

4 BEDROOM HOME, TOTAL 1893.48 sq. ft. / 175.91m²



GROUND FLOOR

Kitchen/Dining Area max.

6.3m × 4.3m 20'6" × 14'1" **Living Room**4.8m × 3.6m 15'7" × 11'8" **Study**3.0m × 1.7m 9'8" × 5'5"



FIRST FLOOR

Bedroom 1 max.

7.5m × 4m 24'6" × 14'7" **Bedroom 2** max.
4.8m × 3.3m 15'7" × 10'8" **Bedroom 3** max.
3.7m × 3.1m 12'1" × 10'1" **Bedroom 4** max.
3.3m × 2.6m 10'8" × 8'5"



View our current availability

The floor plans depict a typical layout of this house type. For exact plot specification, details of external and internal finishes, dimensions and floor plan differences consult your Sales Executive. The sq ft/sq m stated is the net sales area described in the RICS Code of Measurement 6th Edition. It is the area of the building measured to the plaster finish of the perimeter walls at each floor level. The measurement includes internal walls, service boxings and voids over statis. It excludes internal ayout and furniture positions are for indicative purposes only. The computer generated image is for illustrative purposes only and it is from an imaginary viewpoint within an open space area. Its purpose is to give a feel for the development, not an accurate description of each property. The illustration shows a typical Taylor Wimpey home of this type, but there are, however, variances from site to site. External materials, finishes, landscaping and the position of garages (where provided) may vary throughout the development. Properties may also be built handed (mirror image). Images may include optional upgrades at an additional cost. Please ask for further details. Please speak to our Sales Executives regarding the tenure of our new homes. 55663 / November 2024

Ways to buy

Everyone knows buying a new home is an exciting time. But it can be a stressful one too, which is why our Sales Executives and customer relations managers are there to help every step of the way, from your initial enquiry right through to opening the front door of your new home for the first time.



First time buyer?

Here's how we can help

Existing home owner?

Here's how we can help



Take your next step



Find your dream home on our website.



Book an appointment to view our show homes.



Take a virtual tour of our homes from the comfort of your sofa.

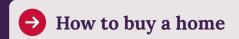


Have your questions answered by calling our Sales Executives on **01273 051 928.**



Find out how we can get you moving with our buying schemes.











FRIARS OAK London Road, Hassocks, West Sussex, BN6 9NA
SELLING FROM: Ockley Park, 1 Avenue De Warenne, Hassocks,
West Sussex, BN6 8NX

CONTACT US ON 01273 051 928

