Barham Meadows

BARHAM, SUFFOLK

A collection of two, three, four and five bedroom homes in the rural village of Barham, Suffolk.



Contents

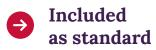


Welcome to Barham Meadows











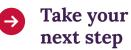
Our homes

1











Welcome to Barham Meadows

A brand new community on the edge of Barham, Barham Meadows is the ideal location for semi-rural living.

Barham Meadows is surrounded by green open space, has handy amenities close-by and features homes to suit a variety of lifestyles.



Love village life

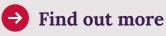
Situated in the heart of the Suffolk countryside, Barham gives you the best of idyllic village life, only five miles^{*} from Ipswich town centre and its thriving marina with waterfront bars and restaurants.

It's a perfect fit for those who need to commute, offering excellent access to the A14 which links up with the A12 and gives you links to Bury St Edmunds, Felixstowe, Colchester and beyond. Ipswich train station is just under seven miles^{*} away, with a direct route to London Liverpool Street which takes just over an hour.

> Local countryside *Distances taken from google.co.uk/maps.

> > Ipswich waterfront







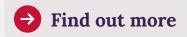
Personalise your home

A new Taylor Wimpey home is a blank canvas, ready for you to put your stamp on even before you move in.

You can choose from a range of high quality options for your kitchen, bedroom and bathroom to suit your taste – and all from the comfort of your sofa. We offer dark and light kitchen units and patterned or plain tiles for your bathroom, so whatever your preferred style we've got you covered.

Using our innovative Options Online tool, you can visualise your new home room-by-room and customise each as you go. You can also choose your options with the help of your Sales Executive if you'd prefer.

Our customers have created some fantastic spaces in their homes and you can get inspiration from their choices by following us on Instagram. You can also check out a host of interior design tips on our website.





Options availability is subject to build stage of plots and options won't be available if plots have reached a certain build stage. Please contact the Sales Executive for further information.

Included as standard

From the external features to the finishing touches, every detail of our homes is designed with our customers in mind.

While you'll have the choice to upgrade some of our standard offerings, all of our houses are fitted with a range of high quality features at no extra cost to you.

You'll find a complete list of all items that come as standard in your house below.



Kitchens

All of our kitchens are fitted with beautiful units and worktops and you can choose your preferred style and colour to create your perfect cooking and entertaining space.

A range of accessories including stylish splashbacks give your kitchen a clean, contemporary finish. You'll get a modern, energy-efficient Zanussi oven with built-in gas hob and integrated hood and extractor fan too.

Utility rooms*

If your home has a utility room, units will be fitted to match your chosen kitchen style.





Bathrooms, en suites* and shower rooms*

Modern white sanitaryware, including toilet, basin and bath with chrome Ideal Standard taps give your main bathroom a clean look. The same sanitaryware is fitted in en suites and shower rooms which also benefit from an Aqualisa shower and glass enclosure.

For a distinct look, we offer a varied range of Porcelanosa ceramic wall tiles for you to choose[†] from to make your bathroom and en suite stand out from the crowd.

Garden*

The outside of your home is just as carefully considered as the inside. You'll get a fully turfed and landscaped front garden. The back garden includes a slabbed area and your privacy is protected by a garden fence.



All of the specification listed is included in our houses as standard. For the specification included in our apartments, please see the separate apartment specification list. Standard specifications are correct at time of going to print, but are subject to change without notice. Please contact the Sales Executive for further information. * = Where applicable. † = Options, upgrades and colour choices are available subject to stage of construction.

Our homes



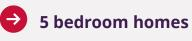
2 bedroom homes

 \rightarrow



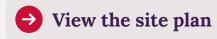














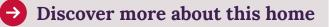
The Beaford

2 BEDROOM HOME, TOTAL 788 sq. ft. / 72 sq. m.



GROUND FLOOR Kitchen 2.92m × 2.16m 9'7'' × 7'1''

Dining/Living Area 4.06m × 3.80m 13'4" × 12'6"





FIRST FLOOR Bedroom 1 4.06m max. × 3.78m 13'4" max. × 12'5"

Bedroom 2 4.06m max. × 2.69m 13'4" max. × 8'10"





The Eynsford

3 BEDROOM HOME, TOTAL 972 sq. ft. / 90 sq. m.



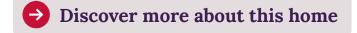
GROUND FLOOR Kitchen/Dining Area 5.07m × 3.80m 16'8'' × 12'6''

Living Room 4.17m max. × 3.43m 13'8" max. × 11'3"



FIRST FLOOR

Bedroom 1 min.	
3.48m × 3.01m	11'5" × 9'11"
Bedroom 2 3.47m × 2.15m	11'5" × 7'1"
Bedroom 3 2.83m × 2.41m	9'4" × 7'11"



→ View our current availability



The Aynesdale

3 BEDROOM HOME, TOTAL 1,058 sq. ft. / 98 sq. m.



GROUND FLOOR

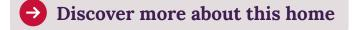
Kitchen/Dining Area

5.52m × 3.21m 18'1" × 10'6"

Living Room/Study 5.52m × 3.19m 18'1" × 10'6"



FIRST FLOOR Bedroom 1 3.36m min. × 2.76m	11/0" min × 0/1"
Bedroom 2	110 min. × 91
3.27m × 3.23m Bedroom 3	10'9" × 10'7"
2.80m × 2.66m	9'2" × 8'9"



> View our current availability



The Carrdale

3 BEDROOM HOME, TOTAL 1,058 sq. ft. / 98 sq. m.



GROUND FLOOR

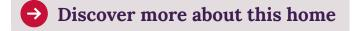
Kitchen/Dining Area

5.52m × 3.21m 18'1" × 10'6"

Living Room/Study 5.52m × 3.19m 18'1" × 10'6"



FIRST FLOOR Bedroom 1 3.36m min. × 2.75m	11'0" min. × 9'0"
Bedroom 2 3.27m × 3.23m	10'9" × 10'7"
Bedroom 3 2.80m × 2.68m	9'2" × 8'10"



> View our current availability



The Ayleford

4 BEDROOM HOME, TOTAL 1,101 sq. ft. / 102 sq. m.



GROUND FLOOR

Kitchen/Dining Area 5.74m × 3.78m 18'10" × 12'5"

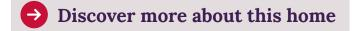
Living Room

3.60m min. × 3.42m 11'10" min. × 11'3"



FIRST FLOOR

Bedroom 1 3.29m × 3.25m	10'10" × 10'8"
Bedroom 2 3.30m × 3.18m max.	10'10" × 10'5" max.
Bedroom 3 2.40m × 2.15m	7'11" × 7'1"
Bedroom 4 2.35m × 2.12m	7'9" × 7'0"



> View our current availability



The Shilford

4 BEDROOM HOME, TOTAL 1,449 sq. ft. / 134 sq. m.



GROUND FLOOR

Kitchen 4.89m × 3.33m

Dining Room

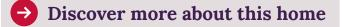
16'1" × 10'11"

3.40m × 3.33m 11'12" × 10'11"

Living Room 4.45m × 3.21m 14'7" × 10'6"

Study/Family Room

3.21m × 2.55m 10'6" × 8'5"





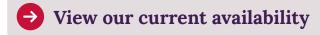
FIRST FLOOR Bedroom 1

3.38m × 3.22m	11'1" × 10'7"
Bedroom 2	
3.27m × 3.15m min.	10'9" × 10'4" min.

Bedroom 3 3.85m max. × 3.27m 12'8" max. × 10'9"

Bedroom 4 3.21m × 2.87m

10'6" × 9'5"





The Warkford

4 BEDROOM HOME, TOTAL 1,464 sq. ft. / 136 sq. m.



GROUND FLOOR

Kitchen 4.30m × 2.85m

Living Room	
3.38m × 3.13m	11'1" × 10'4"
Dining Room	
4.50111 ^ 2.65111	142 ^94

4.93m × 3.27m 16'2" × 10'9" Study

3.27m × 2.50m

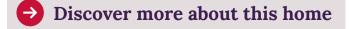
10'9" × 8'2"

1/12/1 ~ 0///



FIRST FLOOR

Bedroom 1 3.89m × 3.33m	12'9" × 10'11"
Bedroom 2 3.56m × 3.33m	11'8" × 10'11"
Bedroom 3 3.35m min. × 2.90m	11'0" min. × 9'6"
Bedroom 4 3.31m × 2.27m	10'11" × 7'5"



> View our current availability



The Raynford

4 BEDROOM HOME, TOTAL 1,652 sq. ft. / 153 sq. m.



GROUND FLOOR


Kitchen/Dining Area

6.60m × 3.47m	21'8" × 11'5"
Family Room 3.87m × 2.85m	12'8" × 9'4"
Living Room 4.11m × 3.83m	13'6" × 12'7"
Study	

3.83m × 2.29m 12'7" × 7'6"



FIRST FLOOR Bedroom 1 3.90m max. × 3.34m	12'10" max. × 11'0"
Bedroom 2 3.53m × 3.31m	11'7" × 10'11"
Bedroom 3 3.66m × 2.78m	12'0" × 9'2"
Bedroom 4 3.83m × 2.19m	12'7" × 7'2"



→ View our current availability



The Plumdale

4 BEDROOM HOME, TOTAL 1,252 sq. ft. / 116 sq. m.



GROUND FLOOR Kitchen/Dining Area 6.53m × 3.29m 21'5" × 10'10"

Living Room/Study 21'5" × 10'8" 6.53m × 3.25m



FIRST FLOOR Bedroom 1 3.63m max. × 3.40m 11'11" max. × 11'2" Bedroom 2 10'10" min. × 9'10" 3.31m min. × 3.00m **Bedroom 3** 3.44m max. × 2.17m 11'4" max. × 7'2" **Bedroom 4** 10'0" × 7'1"

Discover more about this home



3.04m × 2.15m



The Wadeford

5 BEDROOM HOME, TOTAL 2,031 sq. ft. / 188 sq. m.



GROUND FLOOR

Kitchen/Dining Area 7.46m × 3.89m 24'6" × 12'9"

 Family Room

 4.12m × 3.89m
 13'6" × 12'9"

Living Room

4.73m × 3.56m 15'6" × 11'8"

Study 2.87m max. × 2.82m 9'5" max. × 9'3"



FIRST FLOOR

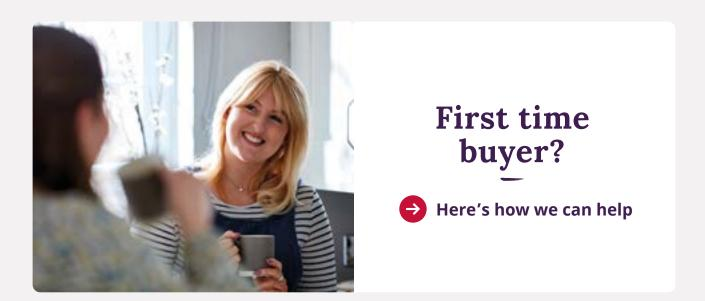
Bedroom 1 4.73m max. × 3.11m min.	15'6" max. × 10'3" min.
Bedroom 2 4.22m max. × 3.05m	13'10" max. × 10'0"
Bedroom 3 3.94m × 2.71m	12'11" × 8'11"
Bedroom 4 4.06m × 2.84m	13'4" × 9'4"
Bedroom 5 max. 3.44m × 2.82m	11'4" × 9'3"



➔ View our current availability




Everyone knows buying a new home is an exciting time. But it can be a stressful one too, which is why our Sales Executives and Customer Relations Managers are there to help every step of the way, from your initial enquiry right through to opening the front door of your new home for the first time.



Existing home owner?



→ Here's how we can help



Please speak to your Sales Executive for further details.

Take your next step



Find your dream home on our website.



Book an appointment to view our show homes.



Take a virtual tour of our homes from the comfort of your sofa.

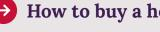


Have your questions answered by calling our Sales Executives on 01473 953 073



Find out how we can get you moving with our buying schemes.

Book an appointment



How to buy a home





BARHAM MEADOWS Norwich Road, Barham, Suffolk, IP6 ONU CONTACT US ON 01473 953 073



Taylor Wimpey in their efforts to improve designs reserve the right to alter site plans, floor plans, elevations and specifications without notice. All lifestyle and location imagery used within this brochure is indicative only. Taylor Wimpey houses are sold freehold and apartments are sold leasehold. Please see the development page on our website for further details. Information is correct at the time of going to broadcast. Please speak to your Sales Executive for further details.