Bronze Park TIMBOLD DRIVE, KENTS HILL

A beautiful collection of two, three, four and five bedroom homes located in Kents Hill, Milton Keynes.



Contents

- Welcome to Bronze Park
- 03
- Personalise your home



Included as standard

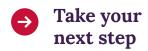


Our homes





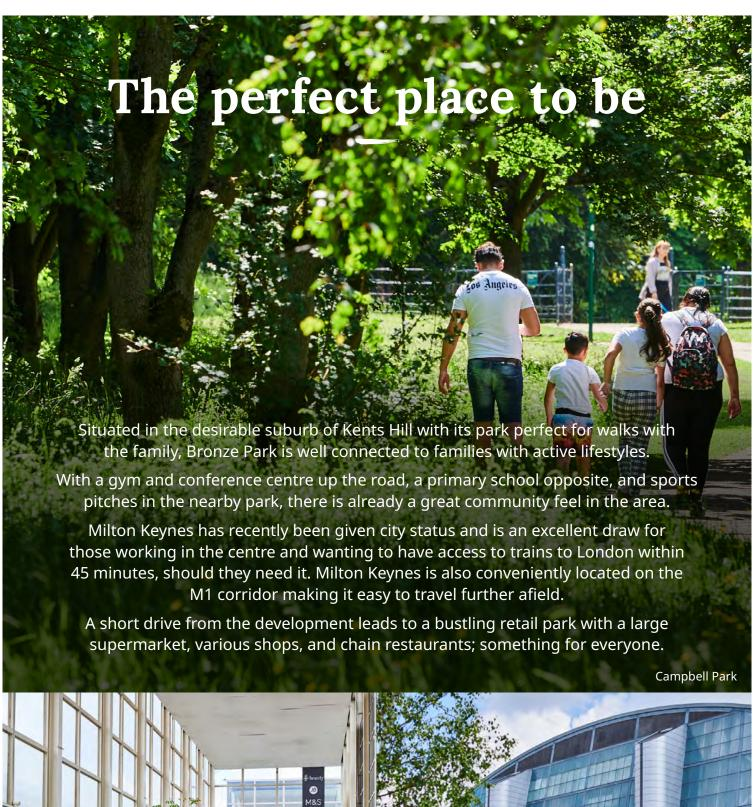


















Personalise your home

A new Taylor Wimpey home is a blank canvas, ready for you to put your stamp on even before you move in.

You can choose from a range of high quality options for your kitchen, bedroom and bathroom to suit your taste – and all from the comfort of your sofa. We offer dark and light kitchen units and patterned or plain tiles for your bathroom, so whatever your preferred style we've got you covered.

Using our innovative Options Online tool, you can visualise your new home room-by-room and customise each as you go. You can also choose your options with the help of your Sales Executive if you'd prefer.

Our customers have created some fantastic spaces in their homes and you can get inspiration from their choices by following us on Instagram. You can also check out a host of interior design tips on our website.







Options availability is subject to build stage of plots and options won't be available if plots have reached a certain build stage. Please contact the Sales Executive for further information.

Included as standard

From the external features to the finishing touches, every detail of our homes is designed with our customers in mind.

While you'll have the choice to upgrade some of our standard offerings, all of our houses are fitted with a range of high quality features at no extra cost to you.

You'll find a complete list of all items that come as standard in your house below.



Kitchens

All of our kitchens are fitted with beautiful units and worktops and you can choose your preferred style and colour to create your perfect cooking and entertaining space.

A range of accessories including stylish splashbacks, a stainless steel sink and Zeno Taps, and lighting give your kitchen a clean, contemporary finish. You'll get a modern, energy efficient Zanussi oven with built-in gas hob and integrated hood and extractor fan too.

For those homes with utility rooms units will be fitted to match your chosen kitchen style, complete with a stainless steel sink and Zeno Taps.

Energy efficiency

Designed with the future in mind, each home features triple glazing, PV solar panels and waste water heat recovery systems. Each plot also comes with an EV car charger for an electric car.



Bathrooms, en suites and shower rooms

Modern white sanitaryware, including toilet, basin and bath with chrome Ideal Standard taps give your main bathroom a clean look. The same sanitaryware is fitted in en suites and shower rooms which also benefit from an Aqualisa shower and glass enclosure.

For a distinct look, we offer a varied range of Porcelanosa ceramic wall tiles for you to choose from to make your bathroom and en suite stand out from the crowd.

Outside

The outside of your home is just as carefully considered as the inside. Your back garden includes a slabbed patio area and your privacy is protected by a garden fence. You'll also have an outside tap included to make watering your plants that bit easier!



All of the specification listed is included in our houses as standard. For the specification included in our apartments, please see the separate apartment specification list. Standard specifications are correct at time of going to print, but are subject to change without notice. Please contact the Sales Executive for further information, † = Where applicable.

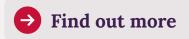
Specification of our houses

Kitchens	
Fitted kitchen with a choice of doors	✓
Choice of post formed laminate worktops with matching upstand*	✓
Chrome 1.5 bowl sink and Zeno tap†/1 bowl	✓
Stainless steel electric oven and built-in gas hob	✓
Integrated extractor fan	✓
Stainless steel splashback above hob	✓
Bathrooms, en suites, utility and cloakrooms	
Chrome taps and fittings	✓
Choice of splashback tiling from selected range*	✓
Modern white sanitaryware	✓
Central heating/hot water system	
Fully programmable gas central heating providing hot water	✓
White thermostatic controlled radiators	✓
Mains pressure hot water system providing plumbing free roof space	✓
Cavity wall insulation	✓
Loft insulation in line with building regulations	✓
Electrical features	
Power points in line with NHBC requirements	✓
TV socket to lounge and bedroom one (if indicated on service layout)	✓
Fibre connection [‡]	✓
One double socket in kitchen and two in main bedroom to incorporate USB charging points	✓
Light and power socket to detached garages within curtilage area (site layout dictates)	✓
Security and safety	
Mains operated smoke detectors supplied in line with building regulations	✓

^{✓ =} Standard features * = Options, upgrades and colour choices are available subject to stage of construction † = Where applicable ** = Speak to your sales executive about an optional pathway ‡ = Ask the sales team for details

Specification of our houses

Finishing touches	
Flat white finish to ceilings	✓
White emulsion to walls	✓
White paint to woodwork	✓
White internal doors with chrome ironmongery	√
Half height tiling to walls around bath area (only in all main bathrooms)	✓
External features	
Smooth finish buff concrete slabs to pathways and patios	✓
Digital terrestrial aerial	√
Address plaque	✓
Stainless steel down wall light	✓
Wiring for outside rear light	✓
Outside tap to rear garden	✓
Intercom for apartments	✓
Car chargers	✓
Photovoltaic solar panels	✓
Triple glazing	✓
Personnel doors and landing zone are standard to homes with a garage**	✓
Gardens, paths and drives	
Driveways finished in tarmac	✓
450x450 paving slabs	✓
1.8m fencing to rear garden	✓
NHBC 10 year warranty	
NHBC 10 year Buildmark policy	✓
Taylor Wimpey warranty for 2 years from date of legal completion	✓



Our homes

2 bedroom homes







4 bedroom homes

5 bedroom homes





→ View the site plan



The Beaford

2 BEDROOM HOME, TOTAL 773 sq ft / 72m²



GROUND FLOOR

Lounge/Kitchen/Dining

3.80m × 4.00m 12' 6" × 13' 4"



FIRST FLOOR

Bedroom 1

3.79m × 4.10m 12' 5" × 13' 4"

Bedroom 2

2.70m × 4.10m 9' 0" × 13' 4"





> View our current availability



Brinklow Apartments

2 BEDROOM APARTMENTS, TOTAL 657sq ft / 61m²





Kitchen/Dining/Lounge

2.60m × 3.55m 8' 6" × 11' 8" **Bedroom 1**4.65m × 2.80m 15' 3" × 9' 2" **Bedroom 2**4.65m × 2.80m 15' 3" × 9' 2"



TYPE 2 PLOTS: 109, 110, 113, 114, 117, 118, 121, 122, 125, 126, 129 & 130

Kitchen/Dining/Lounge

2.60m × 3.55m 8	' 6" × 11' 8"
Bedroom 1	
4.65m × 2.80m 1	5' 3" × 9' 2"
Bedroom 2	
4.65m × 2.80m 1	5' 3" × 9' 2"





> View our current availability



The Holmthwaite

3 BEDROOM HOME, TOTAL 1,267 sq ft / 118m²



GROUND FLOOR

Lounge

3.95m × 4.31m 12' 10" × 14' 1"

Kitchen/Dining

4.48m × 4.89m 14' 7" × 16" 0"



FIRST FLOOR

Bedroom 1

6.42m × 3.0m 21' 1" × 9" 8"

Bedroom 2

3.89m × 3.05m 12' 8" × 10" 0"

Bedroom 3

2.44m × 3.80m 8' 0" × 12' 5"





> View our current availability



The Harrton

3 BEDROOM HOME, TOTAL 1,141 sq ft / 106m²







GROUND FLOOR

Lounge/Dining

4.39m × 4.39m 13' 5" × 14' 5"

Kitchen

3.09m × 3.40m 10' 2" × 11' 2"

FIRST FLOOR

Bedroom 1

3.16m × 4.39m 10' 5" × 14' 5"

Bedroom 2

3.37m × 3.26m 10' 8" × 11' 1"

SECOND FLOOR

Bedroom 3

3.31m × 2.41m 10' 11" × 7' 11"





View our current availability



The Aynesdale

3 BEDROOM HOME, TOTAL 1,058 sq ft / 98m²





GROUND FLOOR

Lounge/Study

3.19m × 5.52m 10' 6" × 18' 1"

Kitchen/Dining

3.21m × 5.52m 10' 6" × 18' 1"

FIRST FLOOR

Bedroom 1

3.44m × 2.76m 11' 4" × 9' 1"

Bedroom 2

3.27m × 3.23m 10' 9" × 10' 7"

Bedroom 3

2.80m × 2.66m 9' 2" × 8' 9"





View our current availability



The Eynsford

3 BEDROOM HOME, TOTAL 972 sq ft / 90m²



GROUND FLOOR

Lounge

3.50m × 4.20m 11' 5" × 13' 8"

Kitchen/Dining

3.80m × 5.10m 12' 6" × 16' 8"



FIRST FLOOR

Bedroom 1

3.00m × 3.48m 9' 10" × 11' 5"

Bedroom 2

2.15m × 3.47m 7' 1" × 11' 5"

Bedroom 3

2.84m × 2.42m 9' 4" × 7' 11"



Discover more about this home



View our current availability



The Lingthwaite

4 BEDROOM HOME, TOTAL 1,596 sq ft / 148m²



GROUND FLOOR

Lounge

3.45m × 4.70m 11' 3" × 15' 4"

Kitchen/Dining/Family

8.34m × 4.22m 27' 4" × 13' 8"



FIRST FLOOR

Bedroom 1

3.35m × 4.28m 10' 10" × 14' 0"

Bedroom 2

2.90m × 4.72m 9' 5" × 15' 5"

Bedroom 3

3.11m × 3.43m 10' 3" × 11' 3"

Bedroom 4

2.49m × 4.05m 8' 2" × 13' 3"





View our current availability



The Trelton

4 BEDROOM HOME, TOTAL 1,262 sq ft / 117m²





GROUND FLOOR

Lounge/Dining

3.46m × 4.96m 11' 4" × 16' 3"

Kitchen

3.20m × 2.85m 10' 6" × 9' 4"

FIRST FLOOR

Bedroom 1

3.42m × 4.96m 11' 3" × 16' 3"

Bedroom 2

3.08m × 2.83m 10' 0" × 9' 3"

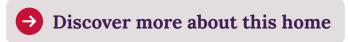
SECOND FLOOR

Bedroom 3

2.74m × 3.84m 9' 0" × 12' 7"

Bedroom 4

3.09m × 2.54m 10' 2" × 8' 4"





View our current availability



The Plumdale

4 BEDROOM HOME, TOTAL 1,253 sq ft / 116m²





Lounge

6.53m × 3.25m 21' 5" × 10' 8"

Kitchen/Dining

6.53m × 3.29m 21' 5" × 10' 10"



FIRST FLOOR

Bedroom 1

3.40m × 3.63m 11' 11" × 11' 2"

Bedroom 2

4.33m × 3.0m 14' 2" × 9' 10"

Bedroom 3

3.45m × 2.17m 11' 4" × 7' 2"

Bedroom 4

3.04m × 2.16m 7' 1" × 10' 0"





View our current availability



The Wadeford

5 BEDROOM HOME, TOTAL 2,031 sq ft / 189m²



GROUND FLOOR

Lounge

max. 4.74m × 3.56m 15' 6" × 11' 7"

Kitchen/Dining

max. 7.47m × 3.89m 24' 5" × 12' 8"

Family area

max. 2.89m × 2.80m 9' 5" × 9' 2"

Study

max. 2.89m × 2.80m 9' 5" × 9' 2"



FIRST FLOOR

Bedroom 1

max. 4.73m × 4.15m 15' 5" × 13' 6"

Bedroom 2

max. 3.05m × 4.23m 10' 0" × 13' 9"

Bedroom 3

max. 2.71m × 3.94m 8' 9" × 12' 9"

Bedroom 4

max. 4.06m × 2.85m 13' 3" × 9' 4"

Bedroom 5

max. 3.45m × 2.82m 11' 3" × 9' 3"



Discover more about this home



→ View our current availability



The Thirlford

5 BEDROOM HOME, TOTAL 1,835 sq ft / 171m²



GROUND FLOOR

	••
Lounge 3.91m × 4.88m	12' 8" × 16' 0"
Kitchen/Dining 6.79m × 4.13m	22' 3" × 13' 5"
Family area 3.23m × 3.53m	10' 6" × 11" 6"
Study 3.38m × 2.19m	11' 1" × 7' 2"



FIRST FLOOR

Bedroom 1 3.38m × 3.11m	11' 1" × 10' 2"
Bedroom 2 3.71m × 3.19m	12' 2" × 10' 5"
Bedroom 3 2.95m × 3.60m	9' 7" × 11' 8"
Bedroom 4 4.09m × 2.55m	13' 4" × 8' 4"
Bedroom 5 3.26m × 2.45m	10' 7" × 8' 0"





> View our current availability



The Aireton

5 BEDROOM HOME, TOTAL 1,581 sq ft / 147m²







GROUND FLOOR

Lounge

3.14m × 3.80m 10' 3" × 12' 5"

Kitchen/Dining/Family

7.89m × 3.17m 25' 9" × 10' 4"

Study

2.46m × 1.88m 8' 1" × 6' 2"

FIRST FLOOR

Bedroom 1

3.14m × 5.35m 10' 3" × 17' 6"

Bedroom 2

3.22m × 4.48m 10' 6" × 14' 7"

Bedroom 3

2.33m × 3.93m 7' 6" × 12' 9"

SECOND FLOOR

Bedroom 4

3.43m × 2.13m 11' 3" × 6' 10"

Bedroom 5

2.27m × 3.41m 7' 4" × 11' 2"

Discover more about this home



View our current availability

Ways to buy

Everyone knows buying a new home is an exciting time. But it can be a stressful one too, which is why our sales executives and customer relations managers are there to help every step of the way, from your initial enquiry right through to opening the front door of your new home for the first time.



First time buyer?

Here's how we can help

Existing home owner?

Here's how we can help



Special Offers are subject to Terms and Conditions, and they cannot be combined with other offers/schemes. Please speak to your sales executive for further details.

Take your next step



Find your dream home on our website.



Book an appointment to view our show homes.



Take a virtual tour of our homes from the comfort of your sofa.

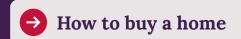


Have your questions answered by calling our sales executives on **01908 036 426.**



Find out how we can get you moving with our buying schemes.











BRONZE PARK Timbold Drive, Kents Hill, Milton Keynes MK7 6FF

CONTACT US ON 01908 036 426

