

Taylor Wimpey

Contents

Welcome to St Mary View


Nestled in the charming village of Collaton St Mary, St Mary View offers a perfect place for those seeking a peaceful yet well-connected community. With spacious and modern layouts, the homes are well suited to a range of different lifestyles and have all been thoughtfully designed to be in keeping with the local area.











Personalise your home

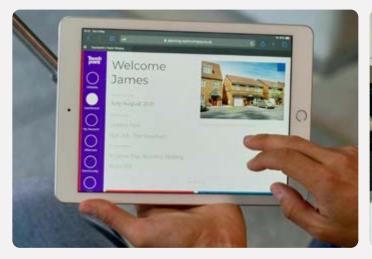
A new Taylor Wimpey home is a blank canvas, ready for you to put your stamp on even before you move in.

You can choose from a range of high quality options for your kitchen, bedroom and bathroom to suit your taste – and all from the comfort of your sofa. We offer a range of contemporary and traditional kitchen units and patterned or plain tiles for your bathroom, so whatever your preferred style we've got you covered.

Using our innovative Options Online tool, you can visualise your new home room-by-room and customise each as you go. For example, across different rooms, you can select your personal favourite from our extensive range of flooring offerings which include luxury carpet, LVT, vinyl and tiles. You can also choose your options with the help of your Sales Executive if you'd prefer.

Our customers have created some fantastic spaces in their homes and you can get inspiration from their choices by following us on Instagram. You can also check out a host of interior design tips on our website.







Options availability is subject to build stage of plots and options won't be available if plots have reached a certain build stage. Please contact the Sales Executive for further information.

Included as standard

From the external features to the finishing touches, every detail of our homes is designed with our customers in mind.

While you'll have the choice to upgrade, all of our houses are fitted with a range of high quality features at no extra cost to you.

You'll find a complete list of all items that come as standard in your house below.



Kitchens

All of our kitchens are fitted with beautiful units and worktops and you can choose your preferred style and colour to create your perfect cooking and entertaining space.

A range of accessories including stylish splashbacks, a granite composite sink and taps, and lighting* give your kitchen a clean, contemporary finish. You'll get a modern, energy efficient oven with built-in hob and integrated hood.

Utility rooms[†]

Units will be fitted to match your chosen kitchen style, complete with a sink and tap. If your home has a toilet in the utility room, we'll fit a contemporary white basin and toilet for a sleek finish.



Bathrooms, en suites and shower rooms

Modern white sanitaryware, including toilet, basin and bath with chrome taps give your main bathroom a clean look. The matching sanitaryware is fitted in en suites and shower rooms which also benefit from an shower and glass enclosure. For a distinct look, we offer a varied range of ceramic wall tiles for you to choose from to make your bathroom and en suite stand out from the crowd.

Garden[†]

The outside of your home is just as carefully considered as the inside. You'll get a fully turfed and landscaped front garden – including plants. The back garden includes a slabbed area and your privacy is protected by a garden fence.



All of the specification listed is included in our houses as standard. For the specification included in our apartments, please see the separate apartment specification list. Standard specifications are correct at time of going to print, but are subject to change without notice. Please contact the Sales Executive for further information, † = Where applicable.

Specification of our houses

Kitchens	
Fitted kitchen with choice of door fronts*	✓
Choice of post formed laminate worktops with matching upstand*	✓
Granite composite 1.5 bowl sink and chrome tap†/1 bowl	✓
Stainless steel electric oven and built-in gas hob*	√
Integrated hood	✓
Stainless steel splashback above hob	√
Bathrooms, en suites, utility and cloakrooms	
Chrome taps and fittings	✓
Choice of splashback tiling from selected range*	✓
Modern white sanitaryware	✓
Central heating/hot water system	
Fully programmable gas central heating providing hot water	✓
White thermostatic controlled radiators	✓
Cavity wall insulation	✓
Loft insulation in line with building regulations	√
Electrical features	
Power points in line with NHBC requirements	✓
TV socket to lounge and bedroom one (if indicated on service layout)	√
CAT 5 or 6 data cabling	✓
One double socket in kitchen to incorporate USB charging points	✓
Light and power socket to detached garages within curtilage area (site layout dictates)	✓

^{✓ =} Standard features * = Options, upgrades and colour choices are available subject to stage of construction † = Where applicable

Specification of our houses

Finishing touches	
White emulsion to walls and ceiling	✓
White paint to woodwork	✓
White doors with chrome ironmongery	√
External features	
Smooth finish buff concrete slabs to pathways and patios	✓
Front outside light and wiring for outside rear light	✓
Outside tap to rear garden	✓
Security and safety	
Mains operated smoke detectors supplied in line with building regulations	✓
Gardens, paths and drives	
Front garden turfed or shrubbed (weather permitting) [†]	✓
1.8m fencing to rear garden	✓
NHBC 10 year warranty	
NHBC 10 year Buildmark policy	✓
Taylor Wimpey warranty for 2 years from date of legal completion	✓



✓ = Standard features * = Options, upgrades and colour choices are available subject to stage of construction † = Where applicable

All of the specification listed is included in our houses as standard. For the specification included in our apartments, please see the separate apartment specification list. Recent changes in building regulations may affect the energy performance calculation on some new build homes. This means that the addition of a shower over a bath as an upgrade may no longer be available on selected homes. Please speak to our Sales Executive to find out more. Standard specifications are correct at time of going to print, but are subject to change without notice.

Please contact the Sales Executive for further information.



Your new low-energy home

Welcome to your brand new Taylor Wimpey home, ready for you to make your own, and designed and built with the highest quality materials and specifications. In accordance with the latest building regulations, your home includes a variety of energy-efficient features to help you save energy, lower your bills and reduce your carbon footprint.

What are the new building regulations?

The latest building regulations sets the minimum standards for the energy efficiency and ventilation of new buildings. These standards are designed to make significant improvements to the construction of new homes.

The improvements included in your home

Our homes include a range of energy-efficient features, including triple glazing, electric vehicle chargers*, solar panels* and waste water heat recovery. Each of these features help to reduce the energy required to run your home without compromising on comfort or convenience.

The benefits to you

With all these features in your new home, you'll reap the rewards from the day you move in. Better insulation and sustainable energy sources mean a lower carbon footprint and lower energy bills.





Options availability is subject to build stage of plots and options won't be available if plots have reached a certain build stage. Please contact the Sales Executive for further information.

*Selected plots only

Features you might find in your new home

Your new home will include a variety of energy-efficient features to help you save energy and reduce your carbon footprint, including:

Well-insulated building fabric

Better insulation in your walls and roof and highperformance glazing means your home loses less heat in winter, and it cools down slower in summer, so you'll always enjoy a comfortable temperature.




Energy-generating solar panels

With solar panels, your home can generate its own renewable energy to generate a proportion of your home's electricity requirements.

Appliances

Your home will have modern, energy-efficient appliances that allow you to enjoy all the comforts of home, whilst helping to keep your carbon footprint down.

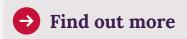






Energy-efficient features

Features	
Waste water heat recovery	✓
Thermal lintel	✓
Triple glazing	✓
Solar panels	✓
Electric car charging point	✓







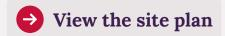
✓ = Standard features *= Options, upgrades and colour choices are available subject to stage of construction † = Where applicable

All of the specification listed is included in our houses as standard. For the specification included in our apartments, please see the separate apartment specification list. Standard specifications are correct at time of going to print, but are subject to change without notice. Please contact the Sales Executive for further information.

12

June 24

Our homes





The Byford

3 BEDROOM HOME, TOTAL 958 sq ft



GROUND FLOOR

Lounge max.

3.98m × 4.24m 13' 1" × 13' 11"

Kitchen/Dining

5.06m × 2.87m 16' 7" × 9' 5"



FIRST FLOOR

Bedroom 1 max.

3.98m × 3.00m 13' 1" × 9' 10"

Bedroom 2

2.82m × 2.57m 9' 3" × 8' 5"

Bedroom 3

2.15m × 3.91m 7' 1" × 12' 10"



Discover more about this home





The Kingdale

3 BEDROOM HOME, TOTAL 1,024 sq ft





GROUND FLOOR

Lounge

3.07 × 5.41m 10' 1" × 17' 9"

Kitchen/Dining max.

3.35m × 5.41m 11' 0" × 17' 9"

FIRST FLOOR

Bedroom 1

3.09m × 4.10m 10' 2" × 13' 6"

Bedroom 2

3.33m × 2.95m 10' 11" × 9' 8"

Bedroom 3

3.41m × 2.37m 11' 2" × 7' 9"



Discover more about this home





The Rosedale

3 BEDROOM HOME, TOTAL 862 sq ft





GROUND FLOOR

Kitchen/Dining max.

4.90m × 3.07m 16' 1" × 10' 1"

Lounge

4.90m × 3.35m 16' 1" × 11' 0"

FIRST FLOOR

Bedroom 1 max.

3.42m × 3.60m 11' 3" × 11' 10"

Bedroom 2 max.

3.50m × 2.33m 11' 6" × 7' 8"

Bedroom 3 min.

2.48m × 1.97m 8'2" × 6'6"



View development



View our current availability

*Plot specific windows. The floor plans depict a typical layout of this house type. For exact plot specification, details of external and internal finishes, dimensions and floor plan differences consult your sales executive. The sq ft/ sq m reflor specific windows. The floor plans depict a typical layout of rish nouse type. For exact plot specification, details of external and internal infinishes, dimensions and notor plan differences consuit yout of rish nouse type. For exact plot specification, details of external and internal infinishes, dimensions and notor plan differences consuit yout of rish nouse type. For exact plot specification, and internal infinishes, dimensions and not plan are not shown to scale. The kitchen layout and furniture positions are for indicative purposes only. The computer generated image is for illustrative purposes only and it is from an imaginary viewpoint within an open space area. Its purpose is to give a feel for the development, not an accurate description of each property. The illustration shows a typical Taylor Wimpey home of this type, but there are, however, variances from site to site. External materials, finishes, landscaping and the position of garages (where provided) may vary throughout the development. Properties may also be built handed (mirror image). Images may include optional upgrades at an additional cost. Please ask for further details. TWE 84349 / December 2024



The Manford

4 BEDROOM HOME, TOTAL 1,368 sq ft



GROUND FLOOR

GKOOND I LOO	11
Lounge 3.88m × 4.74m	12' 9" × 15' 7"
Kitchen/Dining 8.11m × 2.88m	26' 7" × 9' 6"
Study 2.10m × 2.61m	6' 11" × 8' 7"



FIRST FLOOR

Bedroom 1 max. 3.88m × 3.71m	12' 9" × 12' 2"
Bedroom 2 max. 3.09m × 4.02m	10' 2" × 13' 2"
Bedroom 3 max. 3.03m × 3.66m	10' 0" × 12' 0"
	10 0 ~ 12 0



Discover more about this home





The Trusdale

4 BEDROOM HOME, TOTAL 1,226 sq ft



GROUND FLOOR

3.46m × 6.09m 11' 4" × 20' 0"

Kitchen/Dining max.

Lounge

3.58m × 6.09m 11' 9" × 20' 0"



FIRST FLOOR

Bedroom 1 max.

4.91m × 3.68m 16' 1" × 12' 1"

Bedroom 2 max.

3.64m × 2.95m 11' 11" × 9' 8"

Bedroom 3

2.51m × 3.05m 8' 3" × 10' 0"

Bedroom 4 max.

3.54m × 2.25m 11' 7" × 7' 5"



Discover more about this home





The Marford

4 BEDROOM HOME, TOTAL 1,546 sq ft



GROUND FLOOR

Lounge

3.88m × 4.74m 12' 9" × 15' 7"

Kitchen/Family room

8.85m × 3.20m 29' 0" × 10' 6"

Dining room/Study

3.04m × 2.65m 10' 0" × 8' 8"



FIRST FLOOR

Bedroom 1 max.

4.91m × 3.64m 16' 1" × 11' 11"

Bedroom 2 max.

4.00m × 3.33m 13' 1" × 10' 11"

Bedroom 3 max.

3.23m × 4.72m 10' 7" × 15' 6"

Bedroom 4 max.

3.80m × 2.55m 12' 5" × 8' 4"



Discover more about this home





The Waysdale

4 BEDROOM HOME, TOTAL 1,525 sq ft



GROUND FLOOR

Lounge	
4.47m × 4.62m	14' 8" × 15' 2"
Dining 3.05m × 2.81m	10' 0" × 9' 3"
Kitchen 3.50m × 6.82m	11' 6" × 22' 5"



FIRST FLOOR

Bedroom 1 3.50m × 3.77m	11' 6" × 12' 5"
Bedroom 2 max. 2.95m × 4.62m	9' 8" × 15' 2"
Bedroom 3 2.36m × 2.89m	7' 9" × 9' 6"
Bedroom 4 max. 2.78m × 3.54m	9' 2" × 11' 8"







The Garrton

5 BEDROOM HOME, TOTAL 1,803 sq ft







GROUND FLOOR

Lounge

3.34m × 4.74m 11' 0" × 15' 7"

Kitchen/Dining min.

8.34m × 2.83m 27' 4" × 9' 3"

Study

2.73m × 2.31m 9' 0" × 7' 7"

FIRST FLOOR

Bedroom 1

3.34m × 3.98m 11' 0" × 13' 1"

Bedroom 4

2.75m × 3.62m 9' 0" × 11' 11"

Bedroom 5

2.54m × 2.98m 8' 4" × 9' 9"

SECOND FLOOR

Bedroom 2

3.36m × 4.66m 11' 1" × 15' 3"

Bedroom 3

3.63m × 2.84m 11' 11" × 9' 4"



Discover more about this home





The Wayford

5 BEDROOM HOME, TOTAL 1,836 sq ft



GROUND FLOOR

Lounge 4.40m × 6.06m	14' 6" × 19' 11"
Kitchen 5.58m × 3.35m	18' 4" × 11' 0"
Dining 3.39m × 3.06m	11' 1" × 10' 1"
Study 3.39m × 2.34m	11' 1" × 7' 8"



FIRST FLOOR

Bedroom 1 3.39m × 3.37m	11' 1" × 11' 1"
Bedroom 2 max. 2.98m × 3.47m	9' 10" × 11' 5"
Bedroom 3 3.02m × 3.81m	9' 11" × 12' 6"
Bedroom 4 4.10m × 2.39m	13' 5" × 7' 10"
Bedroom 5 3.22m × 2.33m	10' 7" × 7' 8"





Ways to buy

Everyone knows buying a new home is an exciting time. But it can be a stressful one too, which is why our sales executives and customer relations managers are there to help every step of the way, from your initial enquiry right through to opening the front door of your new home for the first time.




First time buyer?

Here's how we can help

Existing home owner?

Here's how we can help



Special Offers are subject to Terms and Conditions, and they cannot be combined with other offers/schemes. Please speak to your sales executive for further details.

Take your next step



Find your dream home on our website.



Book an appointment to view our show homes.



Take a virtual tour of our homes from the comfort of your sofa.

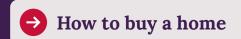


Have your questions answered by calling our sales executives on **01803 897 554.**



Find out how we can get you moving with our buying schemes.











ST MARY VIEW Totnes Road, Collaton St Mary, Devon, TQ4 7PW

CONTACT US ON 01803 897 554

