

Salden Place East Phase 1

MILTON KEYNES, BUCKINGHAMSHIRE

A brand new community with a collection of two, three, four and five bedroom homes in south western Milton Keynes.



Contents

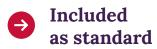


Welcome to Salden Place

















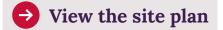






Welcome to Salden Place

Situated in the south western area of Milton Keynes, this development will grow into a brand new community containing energy efficient, modern homes for modern lifestyles.



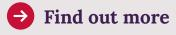
The perfect place to be

Located in ever popular Milton Keynes, Salden Park as a whole will be an excellent new area for families to set up home with brand new future proofed homes, a school, various community facilities, green open spaces and a local centre with retail outlets.

Milton Keynes has recently been given city status and is an excellent draw for those working in the centre and wanting to have access to trains to London within 45 minutes, should they need it. Milton Keynes is also conveniently located on the M1 corridor making it easy to travel further afield. The development also neighbours the quaint village of Newton Longville - a lovely spot for a walk and visit to the charming thatched pub.

Xscape, Milton Keynes







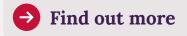
Personalise your home

A new Taylor Wimpey home is a blank canvas, ready for you to put your stamp on even before you move in.

You can choose from a range of high quality options for your kitchen, bedroom and bathroom to suit your taste – and all from the comfort of your sofa. We offer dark and light kitchen units and patterned or plain tiles for your bathroom, so whatever your preferred style we've got you covered.

Using our innovative Options Online tool, you can visualise your new home room-by-room and customise each as you go. You can also choose your options with the help of your Sales Executive if you'd prefer.

Our customers have created some fantastic spaces in their homes and you can get inspiration from their choices by following us on Instagram. You can also check out a host of interior design tips on our website.





Options availability is subject to build stage of plots and options won't be available if plots have reached a certain build stage. Please contact the Sales Executive for further information.

Included as standard

From the external features to the finishing touches, every detail of our homes is designed with our customers in mind.

While you'll have the choice to upgrade some of our standard offerings, all of our houses are fitted with a range of high quality features at no extra cost to you.

You'll find a complete list of all items that come as standard in your house below.



Kitchens

All of our kitchens are fitted with beautiful units and worktops and you can choose your preferred style and colour to create your perfect cooking and entertaining space.

A range of accessories including stylish splashbacks, a stainless steel sink and Zeno Taps, and lighting give your kitchen a clean, contemporary finish. You'll get a modern, energy efficient oven with an integrated hood and extractor fan too.

For those homes with utility rooms units will be fitted to match your chosen kitchen style, complete with a stainless steel sink and Zeno Taps.

Energy efficiency

Designed with the future in mind, each home features triple glazing, air source heat pumps and waste water heat recovery systems. Each plot also comes with an EV car charger for an electric car.





Bathrooms, en suites and shower rooms

Modern white sanitaryware, including toilet, basin and bath with chrome Ideal Standard taps give your main bathroom a clean look. The same sanitaryware is fitted in en suites and shower rooms which also benefit from an Aqualisa shower and glass enclosure.

For a distinct look, we offer a varied range of Porcelanosa ceramic wall tiles for you to choose from to make your bathroom and en suite stand out from the crowd.

Outside

The outside of your home is just as carefully considered as the inside. Your back garden includes a slabbed patio area and your privacy is protected by a garden fence. You'll also have an outside tap included to make watering your plants that bit easier!



All of the specification listed is included in our houses as standard. For the specification included in our apartments, please see the separate apartment specification list. Standard specifications are correct at time of going to print, but are subject to change without notice. Please contact the Sales Executive for further information. † = Where applicable.

Specification of our houses

Kitchens	
Fitted kitchen with a choice of doors	\checkmark
Choice of post formed laminate worktops with matching upstand*	\checkmark
Chrome 1.5 bowl sink and Zeno tap [†] /1 bowl	\checkmark
Electric oven and hob	\checkmark
Integrated extractor fan	\checkmark
Stainless steel splashback above hob	\checkmark
Bathrooms, en suites, utility and cloakrooms	
Chrome taps and fittings	\checkmark
Choice of splashback tiling from selected range*	\checkmark
Modern white sanitaryware	\checkmark
Central heating/hot water system	
Air source heat pump will provide heating and hot water	\checkmark
White thermostatic controlled radiators	\checkmark
Mains pressure hot water system providing plumbing free roof space	\checkmark
Cavity wall insulation	\checkmark
Loft insulation in line with building regulations	\checkmark
Electrical features	
Power points in line with NHBC requirements	\checkmark
TV socket to lounge and bedroom one (if indicated on service layout)	\checkmark
Fibre connection [*]	\checkmark
One double socket in kitchen and two in main bedroom to incorporate USB charging points	\checkmark
Light and power socket to detached garages within curtilage area (site layout dictates)	\checkmark
Security and safety	
Mains operated smoke detectors supplied in line with building regulations	\checkmark

Standard features * = Options, upgrades and colour choices are available subject to stage of construction † = Where applicable
 ** = Speak to your sales executive about an optional pathway ‡ = Ask the sales team for details

All of the specification listed is included in our houses as standard. For the specification included in our apartments, please see the separate apartment specification list. Recent changes in building regulations may affect the energy performance calculation on some new build homes. This means that the addition of a shower over a bath as an upgrade may no longer be available on selected homes. Please speak to our Sales Executive to find out more. Standard specifications are correct at time of going to print, but are subject to change without notice. Please contact the Sales Executive for further information.

Specification of our houses

Plat white finish to ceilings White emulsion to walls White paint to woodwork White internal doors with chrome ironmongery Half height tiling to walls around bath area (only in all main bathrooms) External features Stooth finish buff concrete slabs to pathways and patios Digital terrestrial aerial Address plaque Quiside tap to rear garden Outside tap to rear garden Intercom for apartments Car chargers Photovoltaic solar panels ¹ Triple glazing Diveways finished in tarmac 450x450 paving slabs 12meways finished in tarmac 450x450 paving slabs 12meternet		
Internation Countrys Image: Country State Country Stat	Finishing touches	
White plaint to woodwork ✓ White internal doors with chrome ironmongery ✓ Half height tiling to walls around bath area (only in all main bathrooms) ✓ External features ✓ Smooth finish buff concrete slabs to pathways and patios ✓ Digital terrestrial aerial ✓ Address plaque ✓ Stainless steel down wall light ✓ White join conside rear light ✓ Outside tap to rear garden ✓ External features ✓ Photovoltaic solar panels' ✓ Triple glazing ✓ Presonnel doors and landing zone are standard to homes with a garager" ✓ Association spathes ✓ Association spaths and drives ✓ Diveways finished in tarmac ✓ Association spaths and drives ✓ Itam fencing to rear garden ✓ Association spaths and drives ✓ Diveways finished in tarmac ✓ Association spaths and drives ✓ Itam fencing to rear garden ✓ Association spathese	Flat white finish to ceilings	✓
White internal doors with chrome ironmongery · Half height tiling to walls around bath area (only in all main bathrooms) · External features · Smooth finish buff concrete slabs to pathways and patios · Digital terrestrial aerial · Address plaque · Stainless steel down wall light · Wiring for outside rear light · Outside tap to rear garden · Intercom for apartments · Car chargers · Photovoltaic solar panels' · Priveways finished in tarmac · 450x450 paving slabs · 1.% · Ymeang and in to rear garden · Priveways finished in tarmac · 450x450 paving slabs · 1.% · Ymeang and three rear garden · I.% · Priveways finished in tarmac · 450x450 paving slabs · 1.% · YMEC 10 year warranty ·	White emulsion to walls	~
Haif height tiling to walls around bath area (only in all main bathrooms) · External features · Smooth finish buff concrete slabs to pathways and patios · Digital terrestrial aerial · Address plaque · Stainless steel down wall light · Wiring for outside rear light · Outside tap to rear garden · Intercom for apartments · Car chargers · Photovoltaic solar panels* · Triple glazing · Driveways finished in tarmac · 450x450 paving slabs · 18m fencing to rear garden · 18m fencing to rear garden · Firle glazing · Potovoltaic solar panels* · Priveways finished in tarmac · Asfords paving slabs · 18m fencing to rear garden · 18m fencing to rear garden · 18m fencing to rear garden · 19m fencing to rear garden · 1000000000000000000000000000000000000	White paint to woodwork	\checkmark
External features Smooth finish buff concrete slabs to pathways and patios · Digital terrestrial aerial · Address plaque · Address plaque · Stainless steel down wall light · Wiring for outside rear light · Outside tap to rear garden · Intercom for apartments · Car chargers · Photovoltaic solar panels' · Triple glazing · Personnel doors and landing zone are standard to homes with a garage" · Driveways finished in tarmac · 450x450 paving slabs · 1.8m fencing to rear garden · NBEC 10 year warranty ·	White internal doors with chrome ironmongery	\checkmark
Smooth finish buff concrete slabs to pathways and patios · Digital terrestrial aerial · Address plaque · Stainless steel down wall light · Wiring for outside rear light · Outside tap to rear garden · Intercom for apartments · Car chargers · Photovoltaic solar panels' · Triple glazing · Personnel doors and landing zone are standard to homes with a garager** · Diveways finished in tarmac · 450x450 paving slabs · I.ther Cin garden · HSE 10 year Warranty ·	Half height tiling to walls around bath area (only in all main bathrooms)	\checkmark
Digital terrestrial aerial · Address plaque · Stainless steel down wall light · Wiring for outside rear light · Outside tap to rear garden · Intercom for apartments · Photovoltaic solar panels ¹ · Photovoltaic solar panels ¹ · Prisonnel doors and landing zone are standard to homes with a garage ^{**} · Diveways finished in tarmac · 450x450 paving slabs · 1.% mencing to rear garden · Miring for outside rear garden · Miring for outside rear garden ·	External features	
Address plaque · Address plaque · Stainless steel down wall light · Wiring for outside rear light · Outside tap to rear garden · Intercom for apartments · car chargers · Photovoltaic solar panels¹ · Triple glazing · Personnel doors and landing zone are standard to homes with a garage** · Driveways finished in tarmac · 450x450 paving slabs · 1.8m fencing to rear garden · NHBC 10 year Warranty ·	Smooth finish buff concrete slabs to pathways and patios	~
Rudress pradue Implementation Stainless steel down wall light Implementation Wiring for outside rear light Implementation Outside tap to rear garden Implementation Intercom for apartments Implementation Car chargers Implementation Photovoltaic solar panels* Implementation Triple glazing Implementation Personnel doors and landing zone are standard to homes with a garage** Implementation Gardens, paths and drives Implementation Driveways finished in tarmac Implementation 450x450 paving slabs Implementation 1.8m fencing to rear garden Implementation NHBC 10 year Buildmark policy Implementation	Digital terrestrial aerial	~
Jamies steer own wantight Image: Steer own wantight Wiring for outside rear light Image: Steer own wantight Outside tap to rear garden Image: Steer own wantight Intercom for apartments Image: Steer own wantight Car chargers Image: Steer own wantight Photovoltaic solar panels' Image: Steer own wantight Triple glazing Image: Steer own wantight Personnel doors and landing zone are standard to homes with a garage** Image: Steer own wantight Gardens, paths and drives Image: Steer own wantight Driveways finished in tarmac Image: Steer own wantight 450x450 paving slabs Image: Steer own wantight 1.8m fencing to rear garden Image: Steer own wantight NHBC 10 year warranty Image: Steer own wantight	Address plaque	\checkmark
Winnig for Oddskie rear night Import Outside tap to rear garden Import Intercom for apartments Import Car chargers Import Photovoltaic solar panels' Import Triple glazing Import Personnel doors and landing zone are standard to homes with a garage** Import Cardens, paths and drives Import Driveways finished in tarmac Import 450x450 paving slabs Import 1.8m fencing to rear garden Import NHBC 10 year warranty Import	Stainless steel down wall light	~
Outside tap to rear garden Intercom for apartments Image: Construct apartments <td< td=""><td>Wiring for outside rear light</td><td>\checkmark</td></td<>	Wiring for outside rear light	\checkmark
Intercontrol apartments Import apartments Car chargers Import apartments Photovoltaic solar panels ¹ Import apartments Triple glazing Import apartments Personnel doors and landing zone are standard to homes with a garage ^{**} Import apartments Gardens, paths and drives Import apartments Driveways finished in tarmac Import apartments 450x450 paving slabs Import apartments 1.8m fencing to rear garden Import apartments NHBC 10 year warranty Import apartments	Outside tap to rear garden	\checkmark
Photovoltaic solar panels' · Triple glazing · Personnel doors and landing zone are standard to homes with a garage** · Gardens, paths and drives · Driveways finished in tarmac · 450x450 paving slabs · 1.8m fencing to rear garden · NHBC 10 year warranty ·	Intercom for apartments	\checkmark
Finded outlate solar parters Image: constraint output to the solar parters Personnel doors and landing zone are standard to homes with a garage** Image: constraint output to the solar parters Gardens, paths and drives Image: constraint output to the solar parters Driveways finished in tarmac Image: constraint output to the solar parters 450x450 paving slabs Image: constraint output to the solar parters 1.8m fencing to rear garden Image: constraint output to the solar parters NHBC 10 year warranty Image: constraint output to the solar parters	Car chargers	\checkmark
Imple grazing Imple grazing Personnel doors and landing zone are standard to homes with a garage** Imple grazing Gardens, paths and drives Imple grazing Driveways finished in tarmac Imple grazing 450x450 paving slabs Imple grazing 1.8m fencing to rear garden Imple grazing NHBC 10 year warranty Imple grazing NHBC 10 year Buildmark policy Imple grazing	Photovoltaic solar panels [†]	\checkmark
Gardens, paths and drives Driveways finished in tarmac ✓ 450x450 paving slabs ✓ 1.8m fencing to rear garden ✓ NHBC 10 year warranty ✓ NHBC 10 year Buildmark policy ✓	Triple glazing	\checkmark
Driveways finished in tarmac ✓ 450x450 paving slabs ✓ 1.8m fencing to rear garden ✓ NHBC 10 year warranty ✓	Personnel doors and landing zone are standard to homes with a garage**	\checkmark
450x450 paving slabs 450x450 p	Gardens, paths and drives	
1.8m fencing to rear garden ✓ NHBC 10 year warranty ✓ NHBC 10 year Buildmark policy ✓	Driveways finished in tarmac	~
NHBC 10 year warranty NHBC 10 year Buildmark policy	450x450 paving slabs	~
NHBC 10 year Buildmark policy	1.8m fencing to rear garden	~
	NHBC 10 year warranty	
Taylor Wimpey warranty for 2 years from date of legal completion	NHBC 10 year Buildmark policy	\checkmark
	Taylor Wimpey warranty for 2 years from date of legal completion	\checkmark



Standard features * = Options, upgrades and colour choices are available subject to stage of construction † = Where applicable
 ** = Speak to your sales executive about an optional pathway ‡ = Ask the sales team for details

All of the specification listed is included in our houses as standard. For the specification included in our apartments, please see the separate apartment specification list. Recent changes in building regulations may affect the energy performance calculation on some new build homes. This means that the addition of a shower over a bath as an upgrade may no longer be available on selected homes. Please speak to our Sales Executive to find out more. Standard specifications are correct at time of going to print, but are subject to change without notice. Please contact the Sales Executive for further information.

Our homes





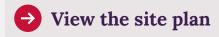














The Aireton

5 BEDROOM HOME, NET 1,645 sq ft



 GROUND FLOOR

 Living room

 3.18m × 3.73m
 10' 5" × 12' 3"

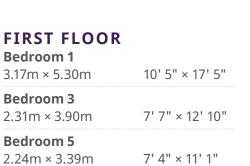
 Kitchen/Dining

 7.83m × 3.52m
 25' 8" × 11' 7"

 Study

 2.43m × 1.80m
 8' 0" × 5' 11"

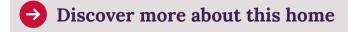






SECOND FLOOR Bedroom 2

10' 6" × 14' 9"
11' 2" × 7' 0"







The Trelton

4 BEDROOM HOME, NET 1,243 sq ft



GROUND FLOOR

Living/Dining	
4.94m × 3.30m	16' 3" × 10' 10"
Kitchen	
2.87m × 3.15m	9' 5" × 10' 4"



FIRST FLOOR Bedroom 1 4.67m × 3.40m

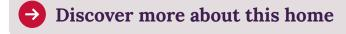
Bedroom 2 2.78m × 3.07m 9' 2" × 10' 1"

15' 4" × 11' 2"



SECOND FLOOR

Bedroom 3	
3.89m × 2.74m	12' 9" × 9' 0"
Bedroom 4	







The Fentdale

4 BEDROOM HOME, NET 1,504 sq ft



GROUND FLOOR Kitchen/Dining 5.37m × 3.18m 17' 8" × 10' 5" **Study** 3.13m × 3.13m 10' 4" × 10' 3"



FIRST FLOOR

 Living room

 5.37m × 3.20m

 17' 8" × 10' 6"

 Bedroom 3

 2.52m × 3.16m

 8' 4" × 10' 5"

 Bedroom 4

 2.71m × 3.16m

 8' 11" × 10' 5"



SECOND FLOOR Bedroom 1

View our current availability

Bedroom I	
3.24m × 3.19m	10' 8" × 10' 6"
Bedroom 2	

View this development



The Tewksdale

4 BEDROOM HOME, NET 1,253 sq ft



 GROUND FLOOR

 Kitchen/Dining

 6.57m × 3.30m
 21' 7" × 10' 10"

 Study

6.57m × 3.24m 21' 7" × 10' 8"



FIRST FLOOR Bedroom 1 3.42m × 3.50m	11' 3" × 11' 6"
Bedroom 2 2.97m × 4.33m	9' 9" × 14' 3"
Bedroom 3 3.53m × 2.12m	11' 7" × 7' 0"
Bedroom 4 3.07m × 3.28m	10' 1" × 10' 9"

View our current availability

Discover more about this home



The Colford

4 BEDROOM HOME, NET 1,252 sq ft



GROUND FLOOR

Living room	
4.33m × 3.42m	14' 2" × 11' 3
Kitchen/Dining	
6.60m × 3.03m	21' 8" × 9' 11

Discover more about this home

7'2" × 7' 5"

6.60m × 3.03m 21' 8" Study

2.18m × 2.26m



FIRST FLOOR Bedroom 1 3.35m × 3.40m 11' 0" × 11' 2" Bedroom 2 3.00m × 3.20m 9' 10" × 10' 6" Bedroom 3 3.16m × 2.36m 10' 4" × 7' 9" Bedroom 4 3.50m × 2.15m 11' 6" × 7' 1"

View our current availability



The Rightford

4 BEDROOM HOME, NET 1,355 sq ft



GROUND FLOOR

3.17m × 4.20m	10' 5" × 13' 9"
Kitchen/Dining 8.28m × 3.28m	27' 2" × 10' 9"
Study 2.78m × 2.12m	9' 2" × 6' 11"



 FIRST FLOOR

 Bedroom 1

 2.99m × 4.72m
 9' 10" × 15' 6"

 Bedroom 2

 3.17m × 4.03m
 10' 5" × 13' 3"

 Bedroom 3

 2.91m × 3.49m
 9' 7" × 11' 5"

 Bedroom 4

 2.99m × 2.27m
 9' 10" × 7' 5"

Discover more about this home

View our current availability



The Plumdale

4 BEDROOM HOME, NET 1,252 sq ft



GROUND FLOOR Living room 6.59m × 3.21m 21' 8" × 10' 6" Kitchen/Dining

interior prining					
6.59m × 3.29m	21'	8"	×	10'	9"



FIRST FLOOR Bedroom 1 3.41m × 3.56m 11' 2" × 11' 8" Bedroom 2 3.01m × 4.30m 9' 10" × 14' 1" Bedroom 3 3.53m × 2.15m 11' 7" × 7' 1" Bedroom 4 3.09m × 2.15m 10' 2" × 7' 1"

→ Discover more about this home

View our current availability



The Waysdale

4 BEDROOM HOME, NET 1,525 sq ft



GROUND FLOOR

 Lounge

 4.48m × 4.64m
 14' 9" × 15' 3"

 Dining

 3.05m × 2.82m
 10' 0" × 9' 3"

 Kitchen/Family

 3.52m × 6.83m
 11' 7" × 22' 6"

View this development



 FIRST FLOOR

 Bedroom 1

 3.52m × 6.10m
 11' 7" × 20' 0"

 Bedroom 2

 2.97m × 4.64m
 9' 9" × 15' 3"

 Bedroom 3

 3.05m × 2.87m
 10' 0" × 9' 5"

 Bedroom 4

 2.78m × 3.55m
 9' 2" × 11' 8"

> View our current availability



The Densdale

3 BEDROOM HOME, NET 1,389 sq ft



GROUND FLOOR Kitchen/Dining 4.96m × 3.29m 16' 3" × 10' 9" Study 2.78m × 3.05m 9' 1" × 10' 0"



 FIRST FLOOR

 Living room

 4.96m × 3.30m
 16' 3" × 10' 10"

 Bedroom 1

 4.96m × 3.06m
 16' 3" × 10' 1"



 SECOND FLOOR

 Bedroom 2

 4.53m × 3.34m

 14' 10" × 11' 0"

 Bedroom 3

 4.53m × 3.10m

 14' 10" × 10' 2"







The Harrton

3 BEDROOM HOME, NET 1,136 sq ft



GROUND FLOOR Kitchen/Living 8.34m × 3.46m 27' 4" × 11' 4"



 FIRST FLOOR

 Bedroom 1

 4.42m × 3.13m

 14' 6" × 10' 3"

 Bedroom 3

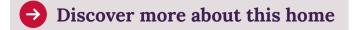
 2.37m × 3.32m

 7' 9" × 10' 11"

SECOND FLOOR Bedroom 2

3.34m × 3.38m

10' 11" × 11' 1"







The Eynsford

3 BEDROOM HOME, NET 964 sq ft



GROUND FLOOR

Living room 4.19m × 3.43m

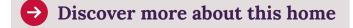
Kitchen/Dining 5.04m × 3.72m

13' 9" × 11' 3" 16' 6" × 12' 2"



FIRST FLOOR

Bedroom 1 4.00m × 4.04m	13' 2" × 13' 3"
Bedroom 2 2.15m × 3.46m	7' 1" × 11' 4"
Bedroom 3 2.80m × 2.91m	9' 2" × 9' 8"



View our current availability



The Beaford

2 BEDROOM HOME, NET (SEMI DETACHED/END TERRACE) 771 sq ft / (MID TERRACE) 768 sq ft



GROUND FLOOR

Living/Dining 3.99m × 4.41m 13' 11" × 14' 4"

Kitchen 3.11m × 2.19m

10' 2" × 7' 18"



FIRST FLOOR Bedroom 1 3.76m × 4.05m 12' 4" × 13' 3" Bedroom 2 2.66m × 4.05m 8' 9" × 13' 3"

➔ Discover more about this home

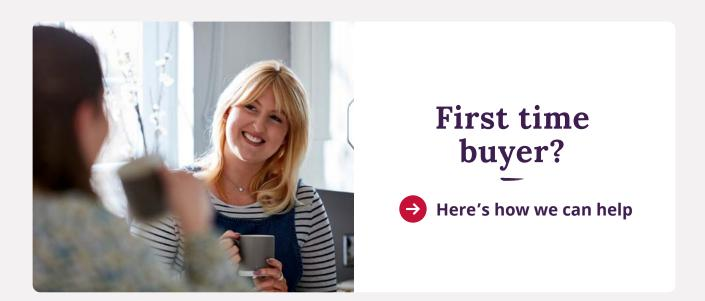
View our current availability

*Plot specific windows. The floor plans depict a typical layout of this house type. For exact plot specification, details of external and internal finishes, dimensions and floor plan differences consult your sales executive. The sq ft/ sq m stated is the net sales area described in the RICS Code of Measurement 6th Edition. It is the area of the building measured to the plaster finish of the perimeter walls at each floor level. The measurement includes internal walls, service boxings and voids over stairs. It excludes internal garages and areas with less than 1.5m headroom. All dimensions are + or - 50mm and floor plans are not shown to scale. The kitchen layout and furniture positions are for indicative purposes only. The computer generated image is for illustrative purposes only and it is from an imaginary viewpoint within an open space area. Its purpose is to give a feel for the development, not an accurate description of each property. The illustration shows a typical Taylor Wimpey home of this type, but there are, however, variances from site to site. External materials, finishes, landscaping and the position of garage (where provided) may vary throughout the development. Properties may also be built handed (mirror image). Images may include optional upgrades at an additional cost. Please ask for further details. TWSM_85640 / December 2024

21




Everyone knows buying a new home is an exciting time. But it can be a stressful one too, which is why our sales executives and customer relations managers are there to help every step of the way, from your initial enquiry right through to opening the front door of your new home for the first time.



Existing home owner?



Here's how we can help



Special Offers are subject to Terms and Conditions, and they cannot be combined with other offers/schemes. Please speak to your sales executive for further details.

Take your next step



Find your dream home on our website.



Book an appointment to view our show homes.



Take a virtual tour of our homes from the comfort of your sofa.

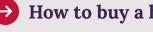


Have your questions answered by calling our sales executives on 01908 891 225.



Find out how we can get you moving with our buying schemes.

Book an appointment



How to buy a home





SALDEN PLACE EAST Buckingham Road, Milton Keynes, MK17 0EG CONTACT US ON 01908 891 225 EMAIL US ON saldenplaceeast@taylorwimpey.com



Taylor Wimpey in their efforts to improve designs reserve the right to alter site plans, floor plans, elevations and specifications without notice. All lifestyle and location imagery used within this brochure is indicative only. Taylor Wimpey houses are sold freehold and apartments are sold leasehold. Please see the development page on our website for further details. For terms and conditions on our schemes and incentives including Help to Buy, Part Exchange and easymover, go to www.taylorwimpey.co.uk/terms. Information is correct at the time of going to print. Please speak to your sales executive for further details.