

Beacon Park Catterall

millerhomes

the place to be[®]

A new home. The start of a whole new chapter for you and your family. And for us, the part of our job where bricks and mortar becomes a place filled with activity and dreams and fun and love. We put a huge amount of care into the houses we build, but the story's not finished until we match them up with the right people. So, once you've chosen a Miller home, we'll do everything we can to make the rest of the process easy, even enjoyable. From the moment you make your decision until you've settled happily in, we'll be there to help.











Living in Catterall 02 Welcome home 06 Floor plans 08 How to find us 44

the place to be[®]

Beacon Park 01

Plot Information Fletcher/ Meyer See Page 08 Wilde See Page 10 **Existing Development** Tolkien See Page 12 **Existing Development** Malory See Page 14 Rolland See Page 16 Esk **Existing Development** See Page 18 Buchan See Page 20 Buchan DA See Page 22 Stevenson B See Page 24 Chadwick See Page 26 Stevenson L.E.A.P See Page 28 PRESTON LANCASTER NEW ROAD Buttermere See Page 30 Attenuation Pond Jura See Page 32 Shakespeare See Page 34 Pumping Affordable Station Housing PHASET The artist's impressions (computer-generated graphics) have been prepared for illustrative purposes and are indicative only. They do not form part of any contract, or constitute a representation or warranty. External appearance may be subject to variation upon completion of

the project. Please note that the site plan is not drawn to scale.



Just a few yards from the A6, Beacon Park offers convenient travel to Preston in the south and Lancaster in the north. Buses between Morecambe, Preston and Lancaster pass through Catterall and Garstang, stopping around 400 yards from the development. Journey time, by bus, to Preston is around 25 minutes, with Lancaster less than 40 minutes away. The A6 also provides easy access to the M55 and the M6.

The Brockholes Arms pub and Italian restaurant is a pleasant 20 minute walk away, beside a local café, Auction Eats, that serves home-cooked food from breakfast onwards, with a take-away service in the evenings. Also nearby, the gym at Fenton Fitness has cardio machines, weights, resistance equipment and a fitness studio. On the northern edge of the village, Garstang Country Hotel and Golf Centre complements its parkland course, driving range and practice zone with excellent bar and dining facilities.













The artist's impressions (computergenerated graphics) have been prepared for illustrative purposes a are indicative only. They do not for part of any contract, or constitute representation or warranty. Extern appearance may be subject to varia

A delightful village set in rural surroundings just two miles from the town centre of Garstang and less than ten from Preston, Catterall blends a vibrant sense of community with the appeal of inspiring, open landscapes. Close to the Forest of Bowland, this attractive neighbourhood of energy efficient three, four and five bedroom homes provides a perfect opportunity to put down roots in the heart of England's beautiful north west.

Welcome to Beacon Park...



Fletcher/Meyer

Overview

Beyond their shared approach to practical, open plan living, each of these homes has its own distinctive character. The ground floor apartment features dual aspect outlooks and french doors, while upstairs the L-shaped layout adds flexibility and dual windows bring an airy appeal to the bedroom.

Fletcher

Living/Dining 3.498m x 3.861m 11'6" x 12'8"

Kitchen

2.292m x 3.705m max 7'6" x 12'2"

Master Bedroom

3.341m max x 4.075m max 11'0" x 13'4"

Bathroom

1.875m max x 2.191m max 6'2" x 7'2"

Meyer Living 4.349m x 3.522m 14'3" x 11'7"

Dining

2.592m x 1.620m 8'6" x 5'4"

Kitchen

2.592m x 2.425m 8'6" x 7'11"

Master Bedroom

3.110m x 3.957m 10'2" x 13'0"

Bathroom

2.490m max x 2.338m max 8'2" x 7'8"

Plots

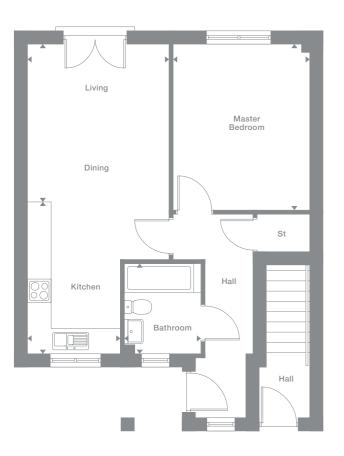
116*, 117*, 118, 119

Floor Space

Fletcher: 546 sq ft Meyer: 564 sq ft



Fletcher - Ground Floor Apt



Meyer - First Floor Apt



Photography represents typical Miller Homes' interiors and exteriors. All plans in this brochure are not drawn to scale and are for illustrative purposes only. Consequently, they do not form part of any contract. Room layouts are provisional and may be subject to alteration. Please refer to the 'Important Notice' section at the back of this brochure for more information.

Beacon Park 08

^{*} Plots are a mirror image of plans shown above

Wilde

Overview

The Wilde presents both comfort and convenience. French doors add both flexibility and a focal point to an L-shaped living and dining room that shares the ground floor with a beautifully planned kitchen.

Ground Floor

Living 4.514m x 3.118m 14'10" x 10'3"

First Floor Master Bedroom 4.514m x 3.212m max 14'10" x 10'6"

Dining

11'6" x 6'7"

Bedroom 2 3.503m x 2.004m 2.365m x 3.322m 7'9" x 10'11"

Kitchen 2.298m x 3.210m 7'6" x 10'6"

Bedroom 3 2.057m x 2.224m 6'9" x 7'4"

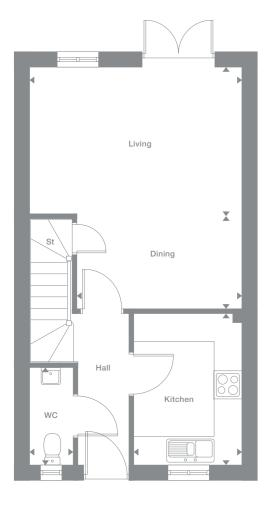
WC 0.943m x 2.060m 31" x 6'9"

Bathroom 2.365m x 1.705m 7'9" x 5'7"

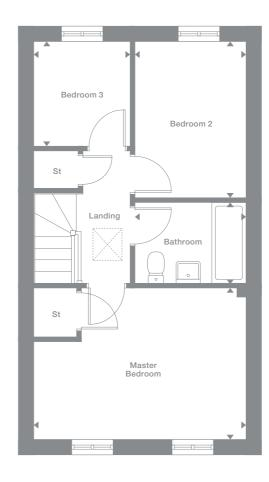
Plots 97, 98* Floor Space 819 sq ft



Ground Floor



First Floor



Photography represents typical Miller Homes' interiors and exteriors. All plans in this brochure are not drawn to scale and are for illustrative purposes only. Consequently, they do not form part of any contract. Room layouts are provisional and may be subject to alteration. Please refer to the 'Important Notice' section at the back of this brochure for more information.

Beacon Park Beacon Park

^{*} Plots are a mirror image of plans shown above

Tolkien

Overview

Entered by a small private vestibule on the first floor, the charming master bedroom of the Tolkien includes a private staircase leading to a dormerwindowed, en-suite retreat that has a timeless, distinctive sense of peaceful seclusion.

Ground Floor

Lounge 3.192m max x 4.272m max 10'6" x 14'0"

Dining 1.816m x 2.536m

5'11" x 8'4"

Kitchen 2.324m x 3.065m 7'7" x 10'1"

WC

0.855m x 1.630m 2'10" x 5'4"

First Floor Bedroom 2 4.140m max x 2.600m max 13'7" x 8'6"

Bedroom 3 2.135m x 2.734m 7'0" x 9'0"

Bathroom 2.135m x 1.910m 7'0" x 6'3"

Second Floor

Master Bedroom 3.192m x 2.869m 1185 HGT. L. 10'6" x 9'5"

En-Suite

2.084m max x 1.827m 1323 HGT. L. 610" x 6'0"

Plots

38, 39, 40*, 41*, 51, 52*, 53*, 81, 82, 83*, 84*, 85*, 86*, 87,

88, 89*,

90*, 91,

92

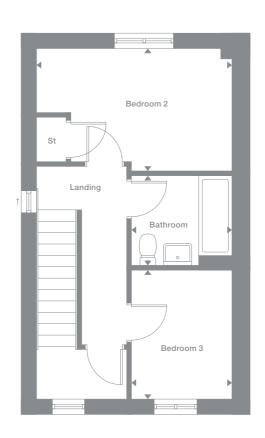
Floor Space 886 sq ft



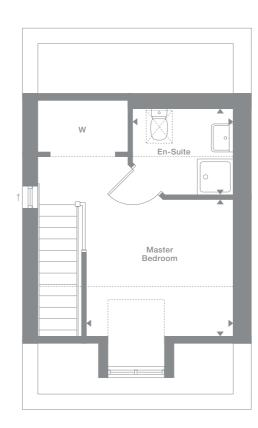
Ground Floor

Kitchen Lounge

First Floor



Second Floor



13

Photography represents typical Miller Homes' interiors and exteriors. All plans in this brochure are not drawn to scale and are for illustrative purposes only. Consequently, they do not form part of any contract. Room layouts are provisional and may be subject to alteration. Please refer to the 'Important Notice' section at the back of this brochure for more information.

^{*} Plots are a mirror image † End terrace only of plans shown above

Malory

Overview

The classic bay window and broad canopy sheltering the entrance give this attractive family home an immediate mark of distinction. French doors bring light and flexibility to the dining area, while the relaxing lounge offers comfort with elegance.

Ground Floor

Lounge 3.850m max x 5.257m max 12'8" x 17'3"

Dining 1.950m x 3.692m 6'5" x 12'1"

Kitchen 1.852m x 3.692m 67" x 127"

WC

2.006m x 1.020m 6'7" x 3'4"

First Floor Master Bedroom 3.850m max x 3.047m 12'8" x 10'0"

En-Suite

2.844m max x 1.117m max 9'4" x 3'8"

Bedroom 2

4.019m x 4.192m max 13'2" x 13'9"

Bedroom 3 2.838m x 3.547m 9'4" x 11'8"

Bathroom

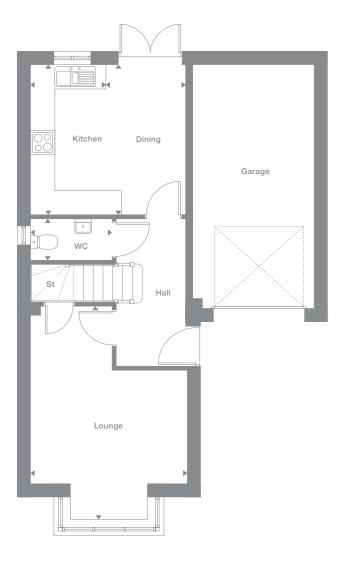
3.010m max x 1.700m max 9'11" x 5'7"

Plots

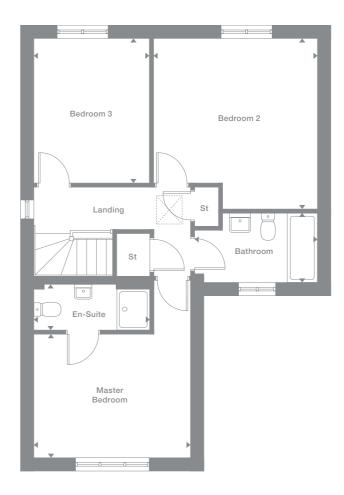
21, 26*, 29*, 37*, 74, 79

Floor Space 1,068 sq ft

Ground Floor



First Floor



Photography represents typical Miller Homes' interiors and exteriors. All plans in this brochure are not drawn to scale and are for illustrative purposes only. Consequently, they do not form part of any contract. Room layouts are provisional and may be subject to alteration. Please refer to the 'Important Notice' section at the back of this brochure for more information.

* Plots are a mirror image of plans shown above

Beacon Park

15

Rolland

Overview

With its dormer window and door canopy, the Rolland has an instant charm that is exemplified by its exciting en-suite master bedroom, a retreat of immense character that is entered via its own private staircase.

Ground Floor Lounge 3.872m max x 3.766m 12'8" x 12'4"

Dining 2.568m x 2.478m

8'5" x 8'2" Kitchen 2.252m x 3.571m

7'5" x 11'9" WC 1.500m x 1.000m 4'11" x 3'3"

5'7" x 6'5"

First Floor

Bedroom 2 2.872m x 3.082m 9'5" x 10'1"

Bedroom 3

2.517m x 2.218m 8'3" x 7'3"

Bedroom 4

2.210m max x 2.218m max 7'3" x 7'3"

Bathroom

1.700m x 1.944m

Second Floor

Master Bedroom 3.872m x 4.152m 1159 HGT. L. 12'8" x 13'7"

En-Suite

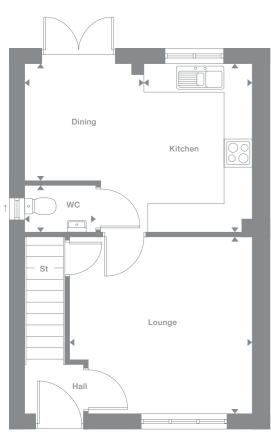
2.316m x 1.623m 1231 HGT. L. 77" x 5'4"

Plots

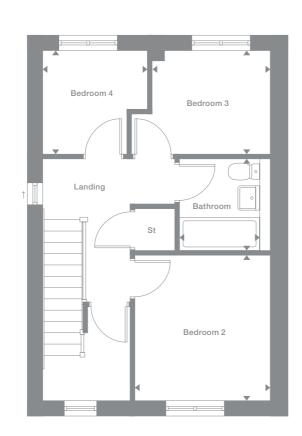
15*, 16, 49, 50*, 64, 65*, 69, 70*, 77, 78*, 136*, 137

Floor Space 1,086 sq ft

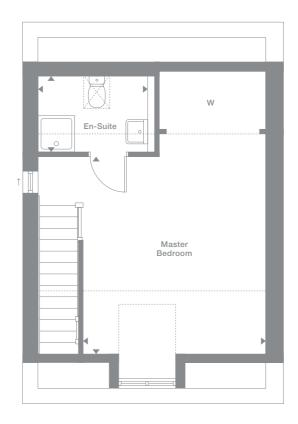
Ground Floor



First Floor



Second Floor



Photography represents typical Miller Homes' interiors and exteriors. All plans in this brochure are not drawn to scale and are for illustrative purposes only. Consequently, they do not form part of any contract. Room layouts are provisional and may be subject to alteration. Please refer to the 'Important Notice' section at the back of this brochure for more information.

^{*} Plots are a mirror image † End terrace only of plans shown above

Esk

Overview

Designed and equipped to make light of the most adventurous cookery, the kitchen and dining room of the Esk is a perfect setting for relaxed entertaining, and complements an impressive living room with a stylish traditional bay window.

Ground Floor

Lounge 3.966m max x 5.231m max 13'0" x 17'2"

Kitchen/Dining 5.429m x 3.614m 17'10" x 11'10"

WC

1.617m max x 1.510m max 5'4" x 4'11"

First Floor

Master Bedroom 3.966m max x 2.678m 13'0" x 8'9"

En-Suite 1.797m x 1.617m 5'11" x 5'4"

Bedroom 2 3.551m x 2.641m

11'8" x 8'8" Bedroom 3 1.785m x 3.671m

5'10" x 12'1" Bedroom 4

2.513m max x 2.569m max 8'3" x 8'5"

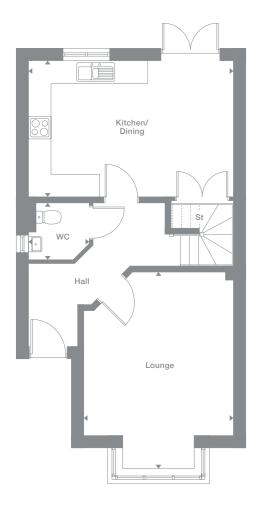
Bathroom

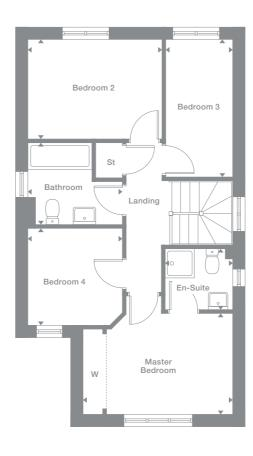
2.513m max x 2.170m max 8'3" x 7'1"

Plots

18, 66*, 73, 75*, 76*, 80 Floor Space 1,105 sq ft

Ground Floor





Photography represents typical Miller Homes' interiors and exteriors. All plans in this brochure are not drawn to scale and are for illustrative purposes only. Consequently, they do not form part of any contract. Room layouts are provisional and may be subject to alteration. Please refer to the 'Important Notice' section at the back of this brochure for more information.

^{*} Plots are a mirror image of plans shown above

Buchan

Overview

Windows at either end bring a beautifully changing natural light to the impressively long kitchen and dining room of the Buchan, while the separate study is perfect for working from home or creating a computer suite.

Ground Floor

Lounge 3.450m x 4.797m

11'4" x 15'9"

En-Suite

Dining

2.763m x 3.320m 9'1" x 10'11"

Kitchen 2.763m x 3.630m 9'1" x 11'11"

WC 1.620m x 0.945m 5'4" x 3'1"

Laundry 1.937m x 1.799m 6'4" x 5'11"

Study 2.323m x 2.060m 7'7" x 6'9"

First Floor

Master Bedroom 3.507m max x 3.793m max 11'6" x 12'5"

2.238m max x 2.044m max 7'4" x 6'8"

Bedroom 2

2.805m max x 3.762m max 9'2" x 12'4"

Bedroom 3 2.519m x 3.095m 8'3" x 10'2"

Bedroom 4 2.411m x 3.064m 7'11" x 10'1"

Bathroom 3.048m max x 1.700m max

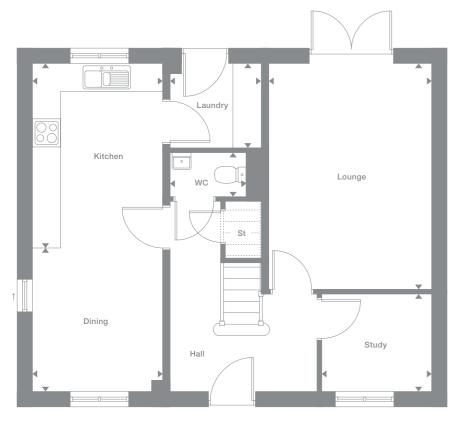
10'0" x 5'7"

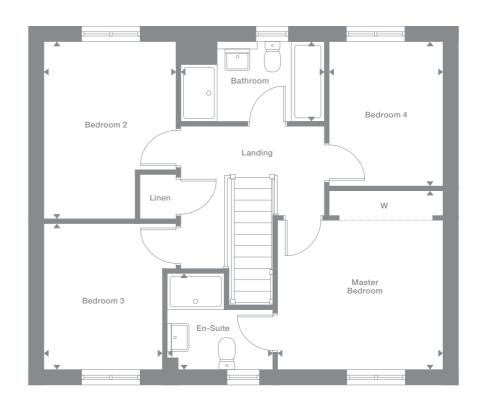
Plots 12, 28

Floor Space 1,264 sq ft



Ground Floor





Photography represents typical Miller Homes' interiors and exteriors. All plans in this brochure are not drawn to scale and are for illustrative purposes only. Consequently, they do not form part of any contract. Room layouts are provisional and may be subject to alteration. Please refer to the 'Important Notice' section at the back of this brochure for more information.

^{*} Plots are a mirror image of plans shown above † Optional surveillance window

Buchan DA

Overview

to detail.

The broad hallway, feature staircase and superb gallery landing set a spacious tone that enhances each room of this immensely comfortable home, while the beautifully equipped bathroom, kitchen and laundry room demonstraté a meticulous attention

Ground Floor

Lounge 3.450m x 4.797m 11'4" x 15'9"

Dining

2.763m x 3.149m 9'1" x 10'4"

Kitchen 2.763m x 3.801m 9'1" x 12'6"

WC 1.620m x 0.945m 5'4" x 3'1"

Laundry 1.937m x 1.799m 6'4" x 5'11"

Study 2.323m x 2.060m 7'7" x 6'9"

First Floor Master Bedroom 3.507m x 3.793m max 11'6" x 12'5"

> En-Suite 2.238m x 2.044m max

7'4" x 6'8" Bedroom 2

2.805m max x 3.762m max 9'2" x 12'4"

Bedroom 3 2.519m x 3.095m 8'3" x 10'2"

Bedroom 4 2.411m x 3.064m 7'11" x 10'1"

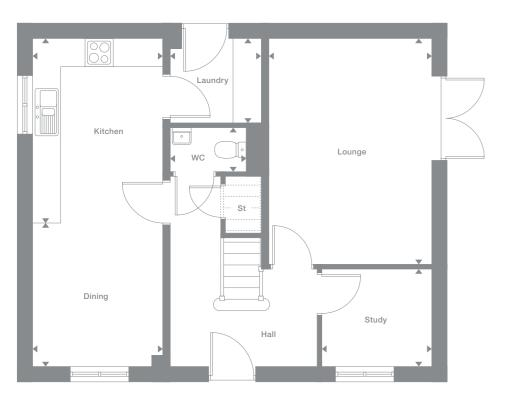
Bathroom 3.048m max x 1.700m max 10'0" x 5'7"

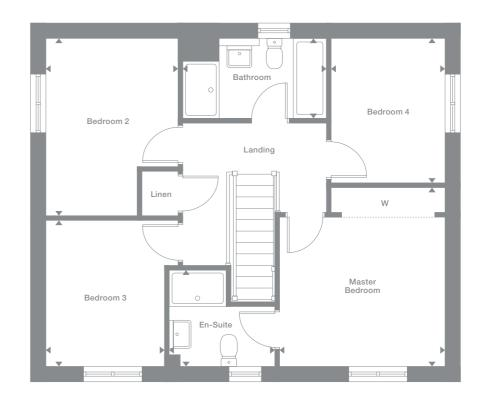
Plots 13*, 17*, 24, 67

Floor Space 1,264 sq ft



Ground Floor





Photography represents typical Miller Homes' interiors and exteriors. All plans in this brochure are not drawn to scale and are for illustrative purposes only. Consequently, they do not form part of any contract. Room layouts are provisional and may be subject to alteration. Please refer to the 'Important Notice' section at the back of this brochure for more information.

^{*} Plots are a mirror image of plans shown above

Stevenson B

Overview

The broad hallway sets the tone of spacious style that distinguishes this prestigious family home. The study and laundry room help to keep work and pleasure separate, leaving the dining/ kitchen free for food and fun.

Ground Floor

Lounge 3.462m x 4.216m 11'4" x 13'10"

Dining

3.517m x 3.036m 11'6" x 10'0"

Kitchen

3.517m x 3.829m 11'6" x 12'7"

WC 0.900m x 1.450m 2'11" x 4'9"

Laundry 2.126m x 1.760m 7'0" x 5'9"

Study 2.469m x 2.556m 87" x 8'5"

First Floor

Master Bedroom 3.574m x 4.352m max 11'9" x 14'3"

En-Suite 2.126m x 1.760m 7'0" x 5'9"

Bedroom 2

3.519m max x 4.266m max 11'7" x 14'0"

Bedroom 3

3.462m max x 2.505m max 11'4" x 8'3"

Bedroom 4 3.514m max x 2.419m max

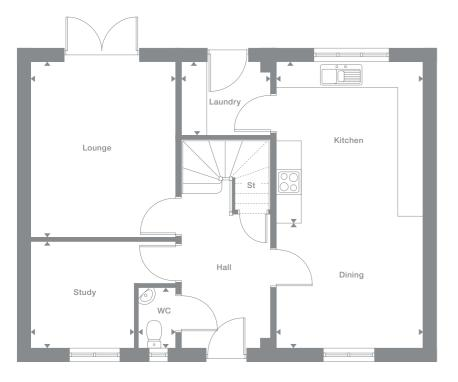
11'6" x 7'11"

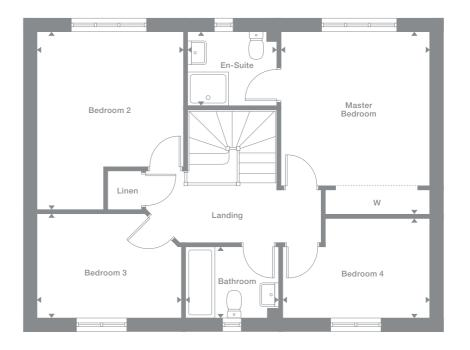
Bathroom 2.243m x 1.700m 7'4" x 5'7"

Plots 61, 63* Floor Space 1,390 sq ft



Ground Floor





Photography represents typical Miller Homes' interiors and exteriors. All plans in this brochure are not drawn to scale and are for illustrative purposes only. Consequently, they do not form part of any contract. Room layouts are provisional and may be subject to alteration. Please refer to the 'Important Notice' section at the back of this brochure for more information.

^{*} Plots are a mirror image of plans shown above

Chadwick

Ground Floor

Laundry

Garage

Overview

With its bay windowed lounge, practical, contemporary kitchen with separate laundry room, and a dining area featuring french doors, this light-filled family home presents a perfect blend of convenience and visual appeal. Upstairs, two of the bedrooms include en-suite showers.

Breakfast/ Family

Hall

WC

Kitchen

Lounge

Lounge

Breakfast/Family

Kitchen

3.030m x 3.060m max

Laundry 1.812m x 1.904m max

3'1" x 6'8"

First Floor

10'9" x 14'7"

Bedroom 2 4.599m max x 3.198m

En-Suite 2

3.109m max x 1.806m max 10'2" x 5'11"

Bedroom 3

10'11" x 9'3"

Bathroom

2.013m x 1.700m

Ground Floor

3.264m x 6.519m max 10'9" x 21'5"

3.713m max x 3.060m max

12'2" x 10'0"

9'11" x 10'0"

5'11" x 6'3"

WC 0.936m x 2.020m

Master Bedroom 3.264m x 4.436m

En-Suite 1

2.275m max x 1.400m max 7'6" x 4'7"

15'1" x 10'6"

3.340m x 2.807m

Bedroom 4

3.109m max x 2.975m 10'2" x 9'9"

Plots

First Floor

14*, 19, 20*, 22*, 25, 62*, 134, 135*

Floor Space

1,407 sq ft



67" x 57"



Photography represents typical Miller Homes' interiors and exteriors. All plans in this brochure are not drawn to scale and are for illustrative purposes only. Consequently, they do not form part of any contract. Room layouts are provisional and may be subject to alteration. Please refer to the 'Important Notice' section at the back of this brochure for more information.

Beacon Park

27

^{*} Plots are a mirror image of plans shown above

Stevenson

Overview Beyond the magnificent hall and the feature staircase, a dining area with garden access and a beautifully equipped kitchen form a natural focus for family life. Several rooms have dual aspect outlooks, accentuating the Stevenson's light,

open ambience.

Ground Floor

Lounge 4.362m max x 4.216m 14'4" x 13'10"

Dining

3.517m x 3.036m 11'6" x 10'0"

Kitchen

Bedroom 2 3.517m x 3.829m 3.519m x 4.266m max 11'6" x 12'7" 11'7" x 14'0"

WC

0.900m x 1.450m 2'11" x 4'9"

Laundry

2.126m x 1.760m 7'0" x 5'9"

Study 2.469m x 2.556m

87" x 8'5"

Bedroom 4 3.514m max x 2.419m max

Bedroom 3

11'4" x 8'3"

3.462m max x 2.505m max

First Floor

En-Suite

7'0" x 5'9"

2.126m x 1.760m

Master Bedroom

3.574m x 4.352m max 11'9" x 14'3"

11'6" x 7'11" Bathroom

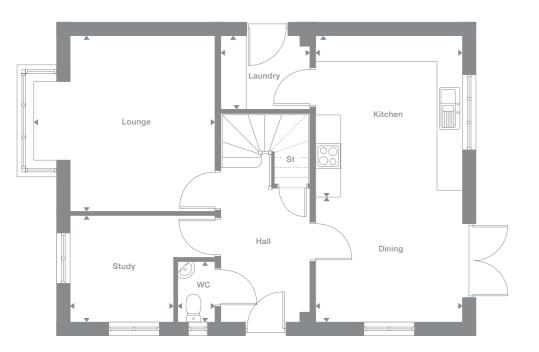
2.243m x 1.700m 7'4" x 5'7"

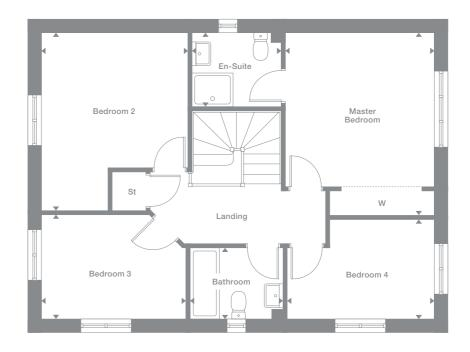
Plots 133*

Floor Space 1,408 sq ft



Ground Floor





Photography represents typical Miller Homes' interiors and exteriors. All plans in this brochure are not drawn to scale and are for illustrative purposes only. Consequently, they do not form part of any contract. Room layouts are provisional and may be subject to alteration. Please refer to the 'Important Notice' section at the back of this brochure for more information.

^{*} Plots are a mirror image of plans shown above

Buttermere

Overview

With its spectacular contemporary kitchen and impressive dining area, perfect for both family meals and formal entertaining, the Buttermere is a prestigious home of uncompromising quality. Three of the five bedrooms include generously sized en-suite showers.

Lounge 3.391m x 5.921m max

Breakfast

4.032m x 2.977m 13'3" x 9'9"

WC

5'6" x 3'0"

Laundry

1.673m x 1.960m 5'6" x 6'5"

First Floor Master Bedroom 2.806m max x 5.184m 9'2" x 17'0"

En-Suite 1

1.857m x 2.002m 61" x 6'7"

Bedroom 2 3.391m x 3.643m

11'2" x 11'11"

En-Suite 2

1.648m max x 2.055m max 5'5" x 6'9"

Bedroom 3

3.201m x 3.053m 10'6" x 10'0"

En-Suite 3

2.388m x 1.210m 7'10" x 4'0"

Bedroom 4

2.556m max x 3.173m max 8'5" x 10'5"

Bedroom 5

3.255m x 2.002m 10'8" x 6'7"

Bathroom

2.088m x 2.002m 610" x 67"

Ground Floor

11'2" x 19'5"

Kitchen

4.882m x 2.977m 16'0" x 9'9"

1.673m x 0.924m

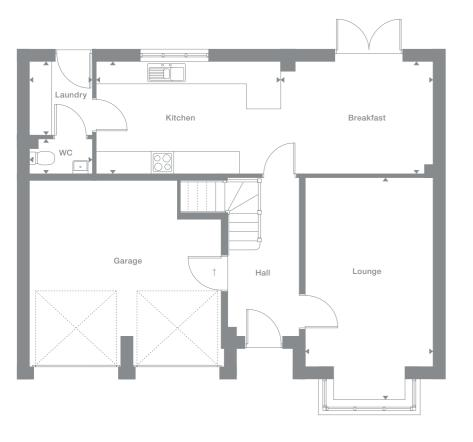
Plots

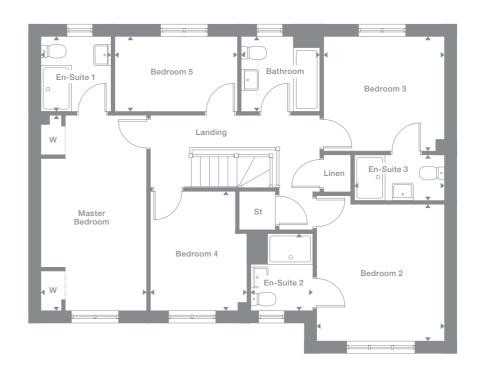
132*

Floor Space 1,509 sq ft



Ground Floor





Photography represents typical Miller Homes' interiors and exteriors. All plans in this brochure are not drawn to scale and are for illustrative purposes only. Consequently, they do not form part of any contract. Room layouts are provisional and may be subject to alteration. Please refer to the 'Important Notice' section at the back of this brochure for more information.

^{*} Plots are a mirror image of plans shown above door option Garage personnel

Jura

Overview

Arranged around a striking L-shaped hall and superb gallery landing, the and dining space complements the superbly-equipped kitchen, and two of the five bedrooms are en-suite.

exceptionally spacious Jura includes a wealth of premium features. A breathtaking family

Lounge 3.580m x 5.499m max 11'9" x 18'0"

Dining 3.149m x 2.850m 10'4" x 9'4"

Kitchen 3.982m x 2.850m 13'1" x 9'4"

Family 3.141m x 2.850m

10'4" x 9'4" WC

0.850m x 1.955m 2'9" x 6'5"

Laundry 2.252m x 1.955m 7'5" x 6'5"

First Floor

Master Bedroom 4.895m max x 4.277m max

En-Suite 1 2.177m x 1.978m 7'2" x 6'6"

En-Suite 2

Bedroom 3

12'2" x 9'7"

Bedroom 5

11'11" x 8'8" Bathroom

2.603m max x 1.870m 8'6" x 6'2"

Ground Floor

16'1" x 14'0"

Bedroom 2 3.064m x 3.576m 10'1" x 11'9"

2.015m max x 1.860m max

67" x 61"

3.713m x 2.911m

Bedroom 4 3.284m x 2.911m max

10'9" x 9'7"

3.639m max x 2.633m max



Floor Space 1,679 sq ft

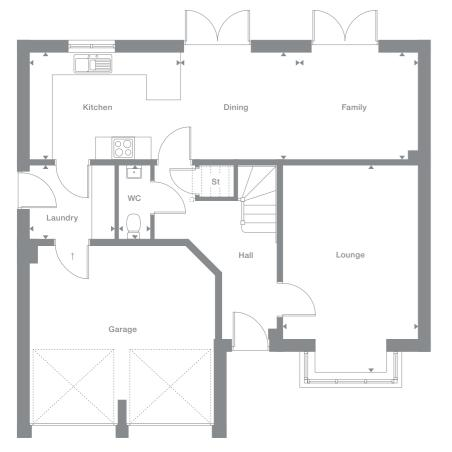


First Floor



Photography represents typical Miller Homes' interiors and exteriors. All plans in this brochure are not drawn to scale and are for illustrative purposes only. Consequently, they do not form part of any contract. Room layouts are provisional and may be subject to alteration. Please refer to the 'Important Notice' section at the back of this brochure for more information.

Ground Floor



32

^{*} Plots are a mirror image of plans shown above door option Garage personnel

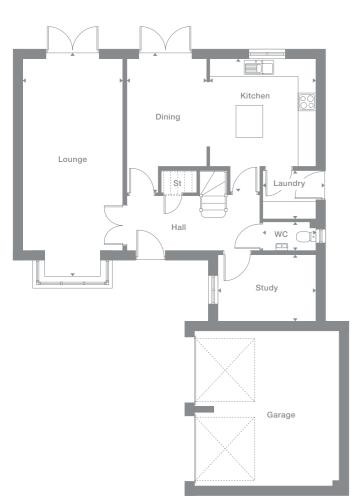
Shakespeare

Overview

An exciting succession of impressive features, from the stylishly divided kitchen and dining room through to the luxurious en-suite master bedroom with its separate dressing area, emphasise the outstanding quality of this superior home.

Ground Floor

34



Ground Floor

Lounge 3.400m x 7.415m max 11'2" x 24'4"

Dining 2.700m x 3.640m

810" x 11111"

Kitchen 3.607m x 3.640m 1170" x 11711"

WC

1.815m x 0.989m 5'11" x 3'3"

Laundry 1.815m x 1.643m 5'11" x 5'5"

Study 3.328m x 2.245m 10'11" x 7'4"

First Floor

Master Bedroom 4.901m max x 4.706m max 161" x 15'5"

En-Suite 1 2.603m max x 2.438m max 8'6" x 8'0"

Dressing1.998m x 2.438m _{max}
6'7" x 8'0"

Bedroom 2 2.900m x 3.697m 9'6" x 12'2"

En-Suite 2 1.700m max x 2.313m max

Bedroom 3 3.400m x 3.215m

57" x 7'7"

11'2" x 10'7" Bedroom 4 3.400m x 3.207m

11'2" x 10'6"

Bedroom 5 3.433m x 2.689m _{max} 11'3" x 8'10"

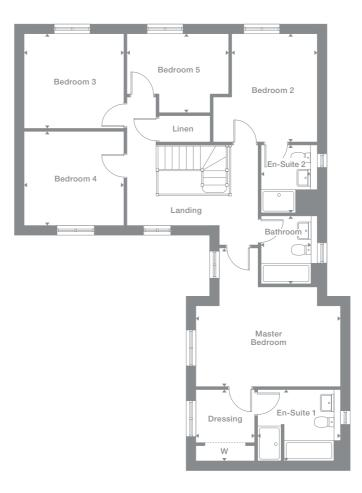
Bathroom 1.700m x 2.306m 57" x 77" **Plots** 23*, 27, 72

Floor Space 1,876 sq ft



35

First Floor



Photography represents typical Miller Homes' interiors and exteriors. All plans in this brochure are not drawn to scale and are for illustrative purposes only. Consequently, they do not form part of any contract. Room layouts are provisional and may be subject to alteration. Please refer to the 'Important Notice' section at the back of this brochure for more information.

* Plots are a mirror image of plans shown above

Beacon Park

Beacon Park

Beacon Park

Beacon Park

The Miller Difference

"Buying a property is one of the most important decisions in life and I am delighted that Miller Homes made it an easy one for me.'

Chris Mackenzie Miller Home Owne

"We are so impressed with the exceptional customer service and quality of our home that we've recommended Miller Homes to a friend."

Helen Moscrop Miller Home Owner

The Miller Difference

We're enormously proud of the homes we've been building for the last 80 years, and throughout that time we've been listening to our customers and learning from them. From insisting on the best workmanship and the highest quality materials right around a showhome our responsibilities to the environment.

During this time we've seen many generations of families enjoy our homes and developments, and we've seen the happy, to just be satisfied, thriving communities they've become.

Trust

For us, the most important people are the customers who choose our homes in which to build their future. Their satisfaction and confidence in us, from our very first meeting onwards, is a key measure of our success.

We're proud of the independent surveys that consistently show our high levels of customer satisfaction. That's the real barometer of our quality and our service.

Helping where we can

We invest everything into your customer journey – it's designed who will give you not just to please you, any help you need in but to exceed your expectations.

Miller customer, we'll listen to you right from the start. From the day you first look through to recognising until long after you've We'll invite you to a moved in, we're here pre-plaster meeting to offer help and support. We've been manager during the doing this a long time construction of your so we have a vast amount of experience you'll get to see, first to draw on.

> We don't want you we want you to be proud of your new home and delighted by the whole experience. We want you to recommend us, too.

Pushing up standards We frequently

win awards for the quality of our homes. For their generous specification, skilful construction, beautiful more homes, we locations, and for the enhance locations with teams that build them. our developments. We are acknowledged Places where people experts in the field. You can see the quality of our product and take pride in and you will notice the quality of our service as we guide you through the many a unique www. different ways of buying your home. It's a customer journey up to date on the build that has taken 80 years to perfect.

We know the importance of workmanship and job satisfaction. We look after our teams, we train and employ the best people and we reward safe and careful practice.

Keeping you involved

First you'll meet your sales adviser choosing and buying your home. Then your site manager. When you become a who will supervise the build of your home and answer your questions along the way.

> with your site new home, where hand, the attention to detail, care and craftsmanship involved.

Wherever practical, we ask you to choose your own kitchen and bathroom including your own tiles, worktops, appliances and other options. Your home becomes personal to you long before we've finished building it.

A Better Place

We don't just create will make friends, enjoy family life their neighbourhoods and surroundings. We even provide mymillerhome.com website to keep you progress of your home and to help you get to know the area, your neighbours and live more sustainably once you've moved in.

For your future

For us, success is building exceptional homes, in sustainable communities. And that's how we've built a business that goes from strength to strength.







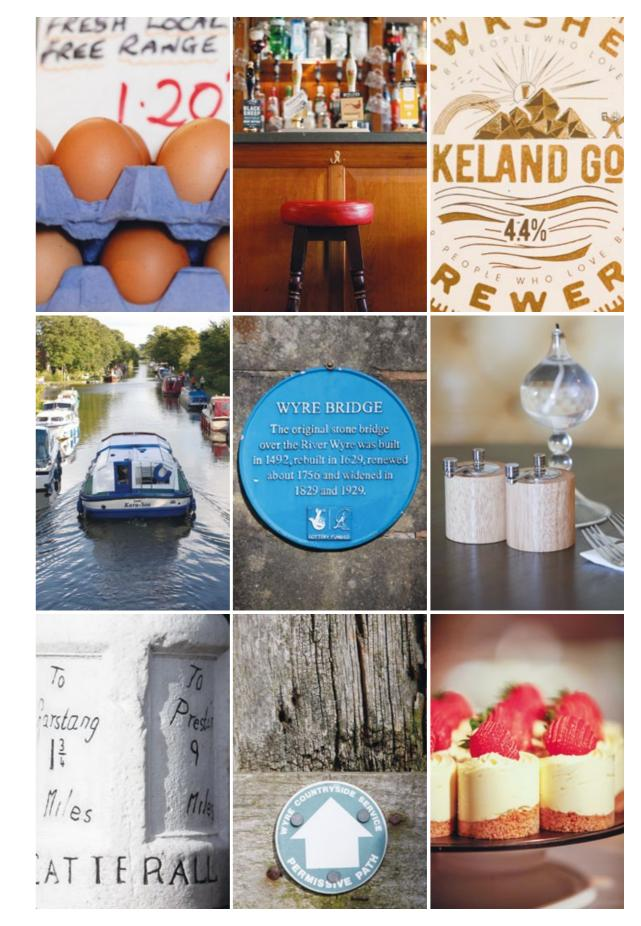
The market town of Garstang presents a wide range of shops and amenities. Sainsbury and Aldi supermarkets contrast with a traditional high street where local butchers, bakers, newsagents, stationers, and specialist shops, many of them in the delightful Market House, are interspersed with high street names, pubs, restaurants, take-aways and services ranging from hairdressers to banks. Garstang's main shopping area is just two miles north of Beacon Park, while the large Barton Garden Centre, which incorporates restaurants and a farm shop, is a mile and a half to the south.

Garstang's amenities include a small swimming pool, library, post office and two GP practices which share the Medical Centre with a convenient pharmacy. There are also three dental surgeries in the town. Catterall is served by St Helen's C of E Primary School, which was assessed by Ofsted as good with some outstanding features. Pupils normally move on to Garstang Community Academy, set in beautiful grounds with open views. Both schools are around a mile from Beacon Park.









The short route between Catterall and Garstang crosses both the River Wyre and the Lancaster Canal, whose picturesque walkways, marinas and pleasure craft bring a special charm to the area. The surrounding countryside is peppered with character-filled villages, pubs and restaurants such as 'Owd Nell's in Bilsborrow, while two miles to the east the Forest of Bowland, an Area of Outstanding Natural Beauty rich in wildlife, supplements endless opportunities for exploring woodlands and fells with a programme of events throughout the year.



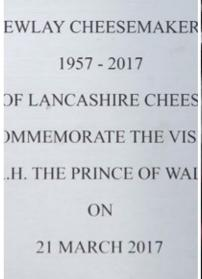














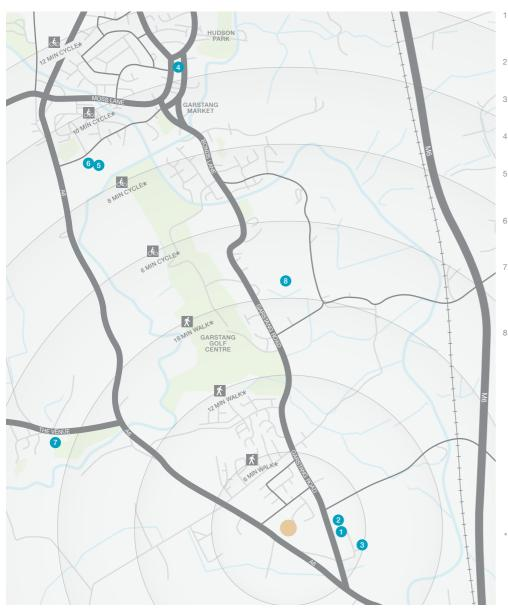








When you leave the car at home and explore the local area by foot or bicycle, you get to know it so much better. And by using local shops and services, you'll help to keep the neighbourhood vibrant and prosperous. Every place has its own personality, and once you move in you'll soon find your favourite walks, and the shops you like best. As a starting point this map shows some of the most useful features and services within a short stroll or bike ride.




- 1 Brockholes Arms House, 113 Garstang Road 01995 640 369
- 2 Auction Eats Auction Mart Yards 01995 640 800
- 3 Fenton Fitness Brockholes Way 01995 640 077
- 4 Garstang Post Office 39 High Street 01995 603 320
- 5 Windsor Surgery Garstang Medical Centre, 01995 603 350
- 6 Kepple Lane Dispensary, Kepple Lane 01995 607 399
- 7 Kirkland and Catterall St Helen's Primary School, The Green Churchtown 01995 603 050
- 8 Garstang Community Academy, Garstang Road 01995 603 226

Barton Grange Garden Centre, Garstang Road 01995 642 900

'Owd Nell's Tavern St Michael's Road 01995 640 010

 Times stated are averages based on approximate distances and would be dependent on the route taken.

Based on: 0.5km = 5 to 7 mins walk 1.0km = 10 to 14 mins walk 1.5km = 15 to 21 mins walk 2.0km = 5 to 8 mins cycl 2.5km = 6 to 10 mins cycl



Development Opening Times: Thursday - Monday 10.30am - 5.30pm 03334 142 935



From the M6

Exit the M6 at junction 32 to join the M55 for Blackpool, then after three quarters of a mile leave the motorway and follow signs for Garstang. Follow the Broughton Bypass through two roundabouts, and at the third take the second exit, joining the A6. Five miles on, after passing through Barton and Bilsborrow and half a mile after passing the turnoff for Garstang via the B64230, at Catterall House on the left, turn right into Joe Lane.


From Blackpool and the West

Leave Blackpool by the Yeadon Way and the M55. Exit the motorway at junction 1 and follow signs for Garstang. Follow the Broughton Bypass through two roundabouts, and at the third take the second exit, joining the A6. Five miles on, after passing through Barton and Bilsborrow and half a mile after passing the turn-off for Garstang via the B64230, at Catterall House on the left, turn right into Joe Lane.

Sat Nav: PR3 0QD

The homes we build are the foundations of sustainable communities that will flourish for generations to come. We work in harmony with the natural environment, protecting and preserving it wherever we can. With our customers, colleagues and partners, we strive to promote better practices and ways of living. We're playing our part in making the world A Better Place.

a better place*







Important Notice:

Although every care has been taken to ensure the accuracy of all the information given, the contents do not form part of any contract, or constitute a representation or warranty, and, as such, should be treated as a guide only. Interested parties should check with the Sales Adviser and confirm all details with their solicitor. The developer reserves the right to amend the specification, as necessary, without prior notice, but to an equal or higher standard. Please note that items specified in literature and showhomes may depict appliances, fittings and decorative finishes that do not form part of the standard specification. The project is a new development which is currently under construction. Measurements provided have not been surveyed on-site. The measurements have been taken from architect's plans, and, as such, may be subject to variation during the course of construction. Not all the units described have been completed at the time of going to print and measurements and dimensions should be checked with the Sales Adviser and confirmed with solicitors.



the place to be

Why Miller Homes?

We've been building homes since 1934, that's three generations of experience. We've learned a lot about people and that's made a big difference to what we do and how we do it.

We're enormously proud of the homes we build, combining traditional craftsmanship with new ideas like low carbon technologies. The big difference is that we don't stop caring once we've finished the building, or when we've sold the house, or even once you've moved in. We're there when you need us, until you're settled, satisfied and inviting your friends round.

material sourced from responsibly managed forests. It's certified by the Forest Stewardship Council, an organisation dedicated to promoting responsible forest management and manufacture of wood products, like paper. It's a small thing, we know, but enough small things make a big difference. Please recycle this brochure and help make that difference.

millerhomes.co.uk

millerhomes