










# Hayes Drive, Halfway, Sheffield, S20

PERFECT FOR INVESTORS! A fantastic opportunity to purchase this one bedroom ground floor flat having parking and private garden to the rear. The property is well positioned for fantastic local amenities and main transport links, also a short walk away from Rother Valley Country Park.

# Asking Price Of £55,000

- CHAIN FREE!!
- ONE BEDROOM
- GROUND FLOOR FLAT
- PARKING
- PRIVATE REAR
  GARDEN



# **Property Description**

PERFECT FOR INVESTORS! A fantastic opportunity to purchase this one bedroom ground floor flat having parking and private garden to the rear. The property is well positioned for fantastic local amenities and main transport links, also a short walk away from Rother Valley Country Park.

#### LOUNGE

8' 7" × 15' 1" (2.62m × 4.62m)

Enter into lounge with neutral decor, laminate flooring and wall mounted electric fire. Two ceiling lights, TV point, telephone point and window. Opening to kitchen and door to bedroom.

#### **KITCHEN**

5' 10" x 8' 5" (1.78m x 2.59m)

Fitted with ample wall and base units, contrasting worktops and tiled splash backs. Stainless steel sink with chrome mixer tap. Integrated electric oven and electric hob. Ceiling light, window and laminate flooring. Door to storage cupboard.



# Hayes Drive, Halfway, Sheffield, S20



### BEDROOM I

8' 8" × 3' 10" (2.65m × 1.19m)

A good sized bedroom with neutral decor and laminate flooring. Ceiling light and sliding shower room.

## SHOWER ROOM

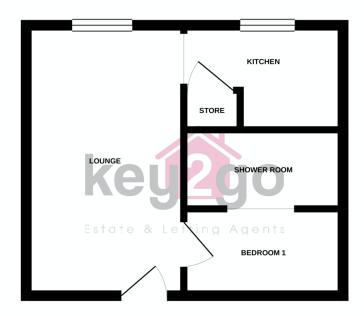
8' 5" × 4' 4" (2.59m × 1.33m)

Comprising of shower cubicle with electric shower, back to the wall vanity unit and WC. Ceiling light, part tiled walls and tile effect flooring.

## PROPERTY DETAILS

- LEASEHOLD
- ELECTRIC HEATING

#### GROUND FLOOR 261 sq.ft. (24.3 sq.m.) approx.



TOTAL FLOOR AREA: 261 sq.ft. (24.3 sq.m.) approx. White every attempt has been made to ensure the accuracy of the floorgain contained here, measurements of doors, windows, norms and any other times are approximate and no responsibility to taken for any error, or the second of the s

#### **Tenure**

Leasehold

## Council Tax Band

Α

# Viewing Arrangements

Strictly by appointment

## **Contact Details**

38a High Street

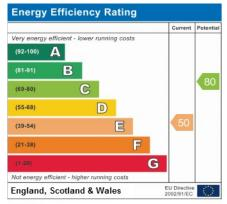
Mosborough

Sheffield

South Yorkshire

S20 5AE

www.key2go.co.uk enquiries@key2go.co.uk 0114 2478819



Address: Hayes Drive, Halfway, S20

Agents Note: Whilst every care has been taken to prepare these sales particulars, they are for guidance purposes only. All measurements are approximate are for general guidance purposes only and whilst every care has been taken to ensure their accuracy, they should not be relied upon and potential buyers are advised to recheck the measurements









naea | propertymark

PROTECTED





