

BROOK FARM MEWS

GREAT CORNARD

Fenn Wright.

Present a beautifully planned collection of **quality new**homes in the town of Great Cornard, near Sudbury, Suffolk.
A Foxearth Developments Ltd Project



Welcome to Brook Farm Mews, a stunning collection of quality new-build homes in a superb setting – moments from the heart of Sudbury and within easy reach of Colchester.

Set in the tranquil location of Great Cornard, a short distance from the historic market town of Sudbury,
Brook Farm Mews is a small enclave of just eight thoughtfully-planned two, three and four bedroom homes.

Finished to an exceptionally high standard and designed from the outset with the focus on traditional charm and character, the variety of house styles on offer will appeal to a wide range of purchasers.

Created with whispers of classic farmstead architecture, these traditionally inspired homes are ideal for busy professionals, growing families, and couples who are looking for a combination of contemporary convenience and individuality. With an attractive pallete of materials including natural slate, weather-boarding, red-brick and complementary render, these are homes that will impress from the very moment you arrive – and for many years to come. Set back from the road on a private landscaped driveway, they all boast a private garden with a patio, allocated off street parking and pleasant low-level planting to the frontages.





PLOTS ONE & TWO

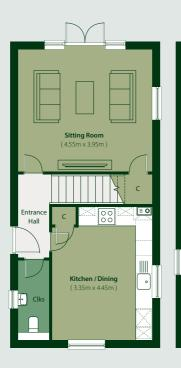
PLOT THREE



Plot 1. Ground Floor.



Plot 1. First Floor.





Plot 2. Ground Floor.

Plot 2. First Floor.

AC Airing Cupboard C Cupboard Clks Cloakroom En/S En-Suite

Any sizes shown are approximate only. The illustrations are computer generated images and are for guidance purposes only. External materials, finishes, landscaping, orientation of sanitaryware, wardrobes and kitchen layouts may vary. Whilst they have been prepared for the assistance of the prospective purchaser, information is preliminary and for guidance purposes only. Please note elevations, room sizes and layouts are from architects drawings and may vary as construction takes effect. All dimensions are approximate, may differ and should not be used for carpet sizes, appliance spaces or items of furniture.



Ground Floor.

First Floor.

AC Airing Cupboard C Cupboard Clks Cloakroom En/S En-Suite

Any sizes shown are approximate only. The illustrations are computer generated images and are for guidance purposes only. External materials, finishes, landscaping, orientation of sanitaryware, wardrobes and kitchen layouts may vary. Whilst they have been prepared for the assistance of the prospective purchaser, information is preliminary and for guidance purposes only. Please note elevations, room sizes and layouts are from architects drawings and may vary as construction takes effect. All dimensions are approximate, may differ and should not be used for carpet sizes, appliance spaces or items of furniture.





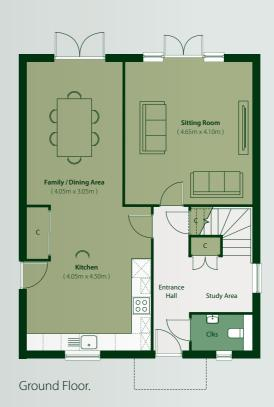
PLOT FOUR

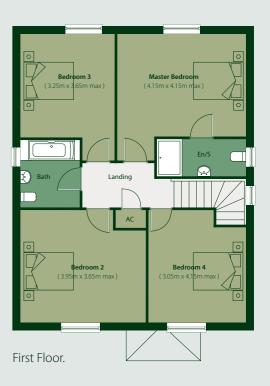


AC Airing Cupboard C Cupboard Clks Cloakroom En/S En-Suite

Any sizes shown are approximate only. The illustrations are computer generated images and are for guidance purposes only. External materials, finishes, landscaping, orientation of sanitaryware, wardrobes and kitchen layouts may vary. Whilst they have been prepared for the assistance of the prospective purchaser, information is preliminary and for guidance purposes only. Please note elevations, room sizes and layouts are from architects drawings and may vary as construction takes effect. All dimensions are approximate, may differ and should not be used for carpet sizes, appliance spaces or items of furniture.

PLOT FIVE





AC Airing Cupboard C Cupboard Clks Cloakroom En/S En-Suite

Any sizes shown are approximate only. The illustrations are computer generated images and are for guidance purposes only. External materials, finishes, landscaping, orientation of sanitaryware, wardrobes and kitchen layouts may vary. Whilst they have been prepared for the assistance of the prospective purchaser, information is preliminary and for guidance purposes only. Please note elevations, room sizes and layouts are from architects drawings and may vary as construction takes effect. All dimensions are approximate, may differ and should not be used for carpet sizes, appliance spaces or items of furniture.



PLOTS SIX, SEVEN AND EIGHT



AC Airing Cupboard C Cupboard Clks Cloakroom En/S En-Suite

Any sizes shown are approximate only. The illustrations are computer generated images and are for guidance purposes only. External materials, finishes, landscaping, orientation of sanitaryware, wardrobes and kitchen layouts may vary. Whilst they have been prepared for the assistance of the prospective purchaser, information is preliminary and for guidance purposes only. Please note elevations, room sizes and layouts are from architects drawings and may vary as construction takes effect. All dimensions are approximate, may differ and should not be used for carpet sizes, appliance spaces or items of furniture.

SPECIFICATION

Please note – any choices are subject to build stage.
 Specification correct as intended at the time of production.

KITCHENS

- Bespoke kitchens designed and manufactured by JC Kitchens
- Choice from our colour range of handle-less doors and carcasses*
- Neff appliances in Plots 1, 2, 3, 4 and 5
- CDA appliances in Plots 6, 7 and 8
- Laminate worktops Plots 1, 2 and 3 with Silgraite white inset sinks
- Granite / Quartz worktops and up-stand in Plots 4 & 5 with stainless steel under-mount sinks
- Laminate worktops Plots 6, 7 and 8
- · Choice from our range of tiled floors*
- Plots 1, 2 and 3 have a ceramic hob, single-oven, chimney hood, integrated fridge / freezer, washing machine and dishwasher
- Plots 4 and 5 have a ceramic hob, double-oven, chimney hood, integrated fridge / freezer, washing machine and dishwasher
- Plots 6 and 8 have a ceramic hob, single-oven and chimney hood,
 space for fridge / freezer, washing machine and dishwasher
- Plot 7 As above, but with no dishwasher space.

BATHROOMS & EN-SUITES

- Contemporary white sanitaryware with chrome fittings
- Choice from our range of tiles to floors, showers and bath areas*
- · Composite shower tray with glass pivot door
- Thermostatic shower valve
- Chrome heated towel rails

HEATING

- Alpha (7 year warranty) Gas fired boiler system and hot water tank
- 2 heating zones
- Plots 3, 6, 7 and 8 are Alpha Combi Systems
- Wall-mounted radiators with thermostatic radiator valves

SERVICES

• Mains electricity, gas, water and drainage

INTERNAL FINISHES

- · Oak Suffolk doors finished in Osmo Oil
- White painted staircase with oak handrails
- · Ceilings flat finished in white
- · Neutral decorated walls
- · White satin paint to all woodwork
- Torus skirting and Ogee architrave
- Floor tiling in kitchens, bathrooms and cloakrooms

ELECTRICAL

- White click faceplates
- BT points to lounge and hall
- Outside lighting front and rear
- · Power and light to loft
- Aerial points in bedrooms
- Double aerial point in the lounge for Sky compatibility
- Downlighters in kitchen and bathrooms
- Whole site has Fibre to the Premises (FTTP)
- Plots 1-5 will have ethernet cabling to the sitting room and master bedroom

SECURITY AND PEACE OF MIND

- PAS 24 'Secure by Design' windows and doors
- Composite multi point locking front door
- · Smoke and heat detector
- Build-Zone 10-year Structural Warranty
- Developer 2-year aftercare

EXTERIOR

- 6ft close-board fencing to garden boundaries
- Indian sandstone paved paths and generous patios
- Cycle storage sheds
- Parking spaces will be Tegula block paving
- Turfed gardens and landscaping to front




Buildzone Warranty for New Homes

Every home within this development is covered by a guarantee for new homes which includes features such as a 10-year structural warranty cover. (www.build-zone.com)

Great Cornard is a well-connected Suffolk town, just two miles from the centre of the historic market town of Sudbury. Close to the River Stour on the stunning Suffolk/Essex border, it is a delightful location which is surrounded on three sides by Sudbury's famous water meadows and rolling hills.

Sudbury is remarkably quaint and is centred around the bustling Market Hill which is home to the twice-weekly market and St Peter's Church. The town is full of charm and period character, boasting a fine selection of beautiful Georgian and Victorian properties, alongside medieval timber-framed buildings that date back hundreds of years. Today, the town has a modern feel and is home to a variety of gastro pubs, wine bars and well-known coffee shops, as well as many wonderful independent eateries and locally owned restaurants. All of this will be within easy reach with a home at Brook Farm Mews, as are a number of high street names you would expect in a town of this size, such as Sainsbury's, Boots and Waitrose.

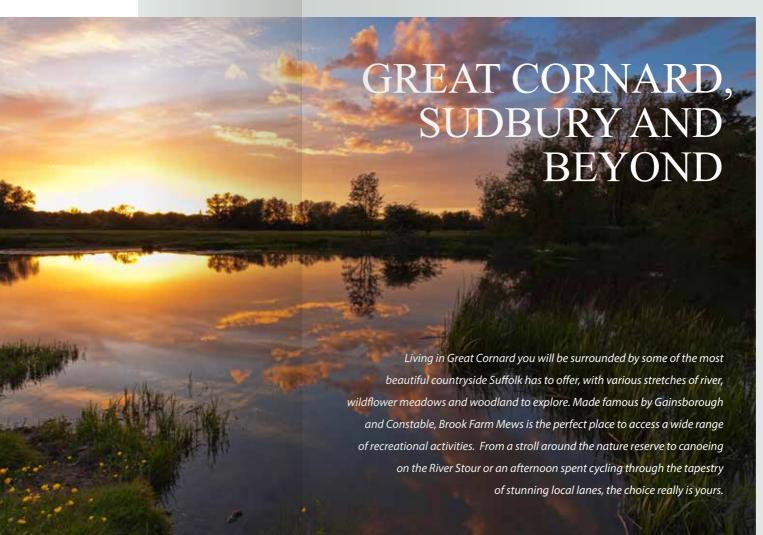
Great Cornard and Sudbury are well served by a number of key roads, with the A131 running south to Braintree and Chelmsford and north to Bury St. Edmunds. To the east, the historic and thriving regional hubs of Colchester and Ipswich can be reached by car in 25-35 minutes and Stansted Airport is approximately 45 minutes away by car.













The area boasts an excellent range of sports clubs and facilities catering for every interest, including golf, football, rugby, cricket, gymnastics, tennis and bowls, as well as a flourishing triathlon club. Sudbury's Kingfisher Leisure Centre is home to a swimming pool, state of the art gym and fitness studios, providing classes suitable for all abilities. Sudbury Sports Centre also has a wide range of facilities, including a multi-purpose sports hall, various pitches and outdoor sports courts, dance and drama studios and even a recording studio.







Brook Farm Mews, Bures Road, Great Cornard, Sudbury, Suffolk. **Please use the SatNav Code CO10 OJQ** (Land adjacent to Brook Farm House)

In a fantastic location for exploring the local surroundings, whether commuting for work by rail, road, or on foot, you could hardly find a more convenient place to call home in this area than Brook Farm Mews.

Central London is also easily accessible by train, with Liverpool Street just
1hour and 15minutes from Sudbury, via Marks Tey.

Surrounding Area.

Co-op Store Sudbury	0.9 Miles
Thomas Gainsborough School	1 Miles
Market Hill (Shops, Restaurants and Banks)	1.5 Miles
Waitrose Store	1.6 Miles
Woodhall Business Park	3 Miles
Tesco Superstore	3.3 Miles

Trains from Sudbury.

Sudbury [SUY]	1.7 miles from Brook Farm Mews
Colchester (North) [COL]	30-minutes
Chelmsford [CHM]	40-minutes
Stratford [SRA]	1hr 10-minutes
London Liverpool Street [LST]	1hr 15-minutes
Canary Wharf [DLR]	1hr 40-minutes

FennWright 01787 327000

Fenn Wright, 26 Market Hill, Sudbury CO10 2EN

Call for information or visit **fennwright.co.uk**



The Help to Buy Equity Loan (2021-2023) is available for First Time Buyers only.

Full Terms and Conditions apply.

Every care has been taken in the preparation of this brochure. The details contained therein are for guidance only and should not be relied upon as exactly describing any of the particular material illustrated or written by any order under the Consumer Protection from Unfair Trading Regulations 2008. This information does not constitute a contract, part of a contract or warranty. Features, internal and external, may vary from time to time and may differ from those shown in the brochure. All times and distances quoted are from www.nationalrail.co.uk and/or google.co.uk and are approximate only. Please Note. Any specifications listed are correct as intended at the time of going to print. All photographs, plans and computer generated images within this brochure are indicative and for illustration purposes only, they therefore may not represent the actual development or area – they are not intended to be taken as an exact interpretation.

Any areas, measurements or distances are approximate only. Any buyer must satisfy him/herself by inspection or otherwise as to the correctness of any information.