# MERLIN GARDENS AT HOPEFIELD GRANGE

BENSON







### MERLIN GARDENS AT HOPEFIELD GRANGE

#### THE BEST OF BOTH WORLDS

With an attractive rural village setting running alongside the River Thames, Benson offers the best of both worlds. An idylic location with road and rail transport links nearby, CALA's impressive development of 3, 4 and 5 bedroom homes offer the epitome of modern family living, some 15 miles from Reading and Oxford.

Generous in space and light, our well-appointed family homes range boast a quality specification and attractive landscaping throughout. Combined with the village amenities, choice of schools and commuter links that Benson enjoys, Hopefield Grange allows you to fully embrace the good life.

















### BUYING NEW IS BETTER WITH CALA

CALA PEACE OF MIND

A 10-year NHBC Buildmark Warranty, 24-hour response service for emergency calls and after-sales service for two years following all purchases.

MOVE CHAIN-FREE

Our 100% Part Exchange' service frees you from being in a chain. For more information and to use our part exchange calculator to see what you could save, visit cala.co.uk/part-exchange

MORE CHOICE

With a selection of kitchens and bathrooms, you can choose the cabinets, tiles and floorings to suit you. Choices are subject to build stage.

A VIBRANT NEW COMMUNITY

Many residents of new developments find that they quickly become part of an inclusive community of like-minded people.

CESS MAINTENANCE

A new build home requires lower maintenance compared to an old house, saving you time and money.

THE BEST OF BOTH

CALA homes balance modern contemporary design with traditional architecture to enhance their characterful surroundings.

ENERGY EFFICIENT

Enjoy reduced gas and electricity bills and a better insulated, more energy efficient home, compared to a Victorian home with some modern updates".

SAFE AS HOUSES

ALL THE MOD CONS

Built with safety in mind, our homes comply with the latest Health and Safety standards, including modern consumer units and ample, well-positioned sockets, multi-point locks and mains powered smoke alarms.

New built-in kitchen appliances covered by manufacturers' warranties and the latest water efficient bathroom fittings. Also a boiler and heating system complete with at least a two year warranty.

FREEDOM TO PERSONALISE

A brand new home is the golden opportunity to make it your own. Its blank canvas can bring out the interior designer in you and give you the freedom to stamp your personality on everything.

ONSUMER CODE FOR HOMEBUILDERS

We comply with the Consumer Code for Homebuilders, giving you peace of mind during

We comply with the Consumer Code for Homebuilders, giving you peace of mind during the purchase process.











#### SERVICE WITH A WIDE RANGE OF SMILES

Premier quality homes deserve a customer service to match. CALA is committed to making your journey to a whole new lifestyle as enjoyable as the destination itself. Supporting you every step of the way, we work hard to ensure a straightforward and smooth-running move. From initial enquiry through to handing over the keys and beyond, we'll help your dream home come true.

Here are just some of the many happy comments we've received from CALA homeowners:



"As soon as we saw the plans for Hopefield Grange, we knew it was the right place for us to raise our family. Everything about the development was ideal for what we were looking for, from the close proximity to the local nursery and school to the open green spaces and playing fields. The house itself was perfect, with plenty of room both indoors and out, and a good sized garden for our son to play in."

ALEX AND KATIE JUPP, PURCHASERS AT HOPEFIELD GRANGE, BENSON

"I think the completion was done in miracle time, everything was overwhelmingly positive and a memorable day as it was around the time of my birthday."

"We had a seamless transition throughout the process, with absolutely no complaints."

"The after purchase service was the most memorable aspect."

PURCHASERS AT BAYSWATER FIELDS, HEADINGTON



# HELP TO BUY SCHEME SECURES DREAM HOME FOR FIRST TIME BUYERS MOVING OUT OF LONDON

Matt comments: "We rented a one-bedroom flat in St Johns Wood near Regents Park for six years, as it was ideal for getting into Central London where we both work. I'm 41 years old and Nikki is 35, and we had reached that point where we wanted to buy our own house, get a dog and enjoy everything the countryside had to offer."

Matt, who works in technology, and Nikki, who works for a retailer, used the Government-backed Help to Buy scheme to purchase their dream home at Aspen Park.

Matt continues: "As first-time buyers, we'd done our research into schemes available to help us onto the property ladder and into our perfect home, and the Help to Buy scheme had always been an option for us. The scheme helped us to budget and understand what we could afford, and it seemed like a no-brainer to take advantage of it. Thanks to the scheme, we've been able to purchase a four-bedroom semi-detached home, offering plenty of space for myself, Nikki and our Labrador, Monty, but also allowing us space to grow."

MATT EVANS AND NIKKI PRICE, PURCHASERS AT ASPEN PARK, HADDENHAM






Andy said: "We were amazed by the spaciousness of the rooms, and the garden was a great size for a new build. We feel really lucky to have found such a lovely house, in a beautiful location, at a cost we could afford."

Carolyn said: "Location was really important to us and we really love the area, so it's great we didn't have to move too far in order to find our dream home. We enjoy shopping, sports, going out for meals, seeing our family and local friends and, most importantly, walking our Irish Setter, Rudi, in the beautiful green open fields in the village."

ANDY THORBURN AND CAROLYN KNOWLES, PURCHASERS AT LONGHORN GARDENS, ASTON CLINTON



SINCE OUR HOPEFIELD GRANGE DEVELOPMENT LAUNCHED IN BENSON IN 2017, WE HAVE SUPPORTED THE VILLAGE AND SURROUNDING AREA IN A NUMBER OF DIFFERENT WAYS, WORKING WITH THE LOCAL RESIDENTS, COMMUNITY GROUPS AND GOOD CAUSES TO PROVIDE SUPPORT WHERE IT IS NEEDED MOST.



### CALA IN THE COMMUNITY

CALA Homes is passionate about playing a key role in the areas in which we build and having a positive impact on local communities. From the significant contributions we make to local facilities and services through planning conditions, to grassroots support for local good causes, we strive to leave a lasting legacy for future generations to come.

#### CALA COMMUNITY BURSARY

Each year, CALA supports hundreds of good causes across the UK through its Community Bursary scheme. The initiative aims to help local groups and charitable organisations by giving them the opportunity to apply for a share of a Bursary pot, with awards being made by local CALA teams.

In 2018, three worthwhile local causes received funds to help them continue the valuable work they do in the local community:

Benson Striders Running Club received £500 to fund a series of after-school coaching sessions for children at Benson Church of England Primary School, developing their running skills and fitness levels.

Friends of Benson Library, which is run entirely by volunteers, was awarded £1,000 to purchase new books.



FRIENDS OF BENSON C OF E PRIMARY
SCHOOL RECEIVED £2,300 TO HELP ENHANCE
THE SCHOOL'S OUTDOOR FOREST AREA
WITH NEW EQUIPMENT, GAMES AND MUSICAL
INSTRUMENTS FOR THE WHOLE SCHOOL
TO ENJOY.

BENSON UNITED FOOTBALL CLUB,
WHICH PROVIDES YOUTH FOOTBALLING
OPPORTUNITIES CHILDREN AGED 16 AND
UNDER, BENEFITTED FROM CALA'S SUPPORT
FOR GRASSROOTS SPORT. THE CLUB RECEIVED
A DONATION OF £500 ENABLING THEM TO
UPDATE THEIR PITCHES WITH THE INSTALLATION
OF BRAND NEW GOAL POSTS.



#### GRASS ROOTS PROJECTS

#### **BENSON COMMUNITY GARDENS**

CALA Homes played a key role in bringing a local resident's vision to life with the creation of Benson Community Gardens, a communal and educational space for children and families. What started out as an allotment plot has grown into a space for the whole community, bringing the wellbeing benefits of gardening to local people and a forum in which mini horticultural events and workshops can be held to educate people and bring them together. CALA was delighted to get involved with the donation of a shed to safely house the group's tools and equipment and has more recently donated funds for plants and seedlings.

#### HOPEFIELD GRANGE COMMUNITY SKATE PARK

CALA has partnered with CANVAS Spaces to deliver a community skate park as part of its Hopefield Grange development in Benson. Designed with all-wheeled sports users and various abilities in mind, the park will include an open bowl/halfpipe, quarter pipe hip, handrail and 'hubba ledge', among other tricks and slopes. There will also be a small social/seating area and soft landscaping for those happier to just watch! The skate park is part of a wider range of community facilities provided by CALA at Hopefield Grange, which will include a brand new community building, sports pitches alongside open space, a nature walk and ecological enhancements.

#### SUPPORTING LOCAL CHARITIES

#### A HELPING HAND FOR SANTA

CALA has been proud supporters of a Secret Santa scheme which sees local companies and individuals donate presents for disadvantaged children. The gifts are distributed by Oxford Social Services, West Berkshire Social Services and Children Heard and Seen, a charity which supports young people affected by parental imprisonment. CALA donated £1,000 to help fill Santa's sack with Christmas presents, bringing some much-needed festive cheer to local children and their families.

THERE'S NOTHING LIKE A FESTIVE EVENT TO BRING A NEW COMMUNITY TOGETHER. CALA CELEBRATED THE OFFICIAL SWITCH-ON OF THE CHRISTMAS LIGHTS AT ITS HOPEFIELD GRANGE DEVELOPMENT WITH MUSIC FROM CAROL QUARTET EUPHONY VOICES AND FREE HOT CHOCOLATE, COOKIES AND MINCE PIES. A CHARITY RAFFLE ALSO RAISED MONEY FOR ASPIRE OXFORD'S CHRISTMAS APPEAL 'NO PLACE LIKE HOME' WHICH HELPED VULNERABLE PEOPLE AT RISK OF HOMELESSNESS AND PROVIDED SUPPORT FOR THOSE SLEEPING ROUGH.



#### BENSON

#### FULL OF RELAXED RIVERSIDE CHARM

Running alongside the River Thames, this thriving Oxfordshire village has a wide choice of amenities. A supermarket, chemist, hairdresser, butcher and greengrocer are only a short walk from Hopefield Grange on the High Street, with the marina and eateries of Benson Waterfront close by too.

More extensive shops, bars and restaurants can be found in Wallingford, Abingdon, Oxford and Reading. The Corn Exchange in Wallingford hosts everything from film and theatre, to music and operatic performances. For a great family day out, you could hire a boat, kayak, paddle board or canoe on the River Thames, and Oxford University Boat Club is also situated on the riverside at Wallingford.

Historic local landmarks include the Georgian mansion of Basildon Park, the medieval ruins of Wallingford Castle, and the Tudor house and gardens of Greys Court in the Chiltern Hills at Rotherfield Greys.

Whether you want to get active or enjoy some rest and relaxation, Abbey Sports

Centre offers extensive leisure facilities and as well as its outstanding championship
golf course, The Oxfordshire Golf Club boasts a luxurious hotel and spa.

Education is just as well-provided for, with a pre-school and C of E primary situated on Oxford Road, complemented by nearby Wallingford School for secondary level. Cranford House School is a non-selective independent day school for girls aged 3 to 16 and boys aged 3 to 11in Moulsford, while Moulsford Preparatory School is a prep day and boarding school for boys aged 4 to 13 years.





Benson
Church of England
Primary School







#### COMMUTE AT YOUR CONVENIENCE

Finding that perfect work and home balance is easy at Hopefield Grange. Cholsey station is under six miles away, from where you can catch a direct mainline train to London Paddington arriving in less than an hour or Oxford in approximately 26 minutes. For other national rail connections, Didcot Parkway provides journey times of 44 minutes to London Paddington and to Oxford in just over 10 minutes.

Or if travelling by car, the A4074 between Reading and Oxford bypasses to the west of Benson and meets the B4009 from Princes Risborough and Watlington, before continuing on towards Abingdon and Oxford. Junction 6 of the M40 is just over eight miles away and for international departures, London Heathrow is a 37-mile drive.

Distances and journey times are approximate and are taken from Google Maps and www.thetrainline.com





### HOPEFIELD GRANGE - MERLIN GARDENS

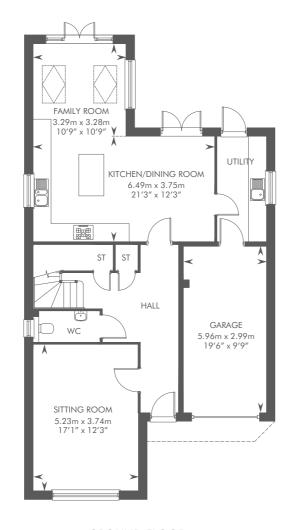


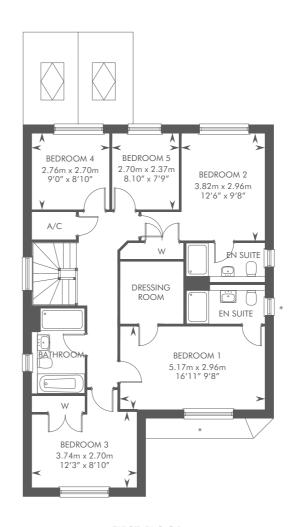




# THE RAMHILL







**GROUND FLOOR** 

FIRST FLOOR

\*Please note, larger window to en suite and window variation to master bedroom in Plots 240 & 241. Please ask your Sales Consultant for further details. ST: Store cupboard. W: Wardrobe. A/C: Airing cupboard. : Velux window.

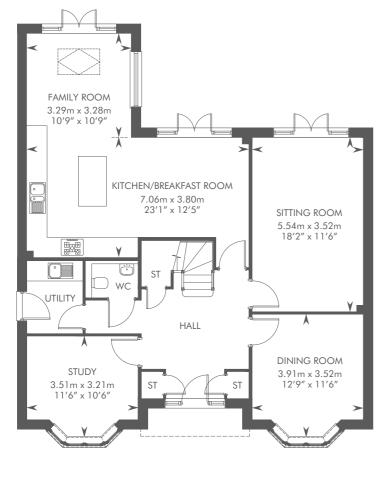


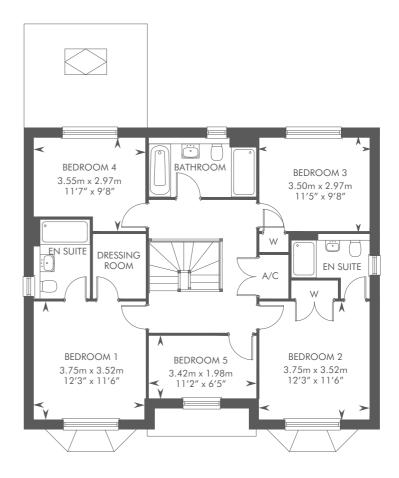




# THE SOLVILLE







GROUND FLOOR FIRST FLOOR

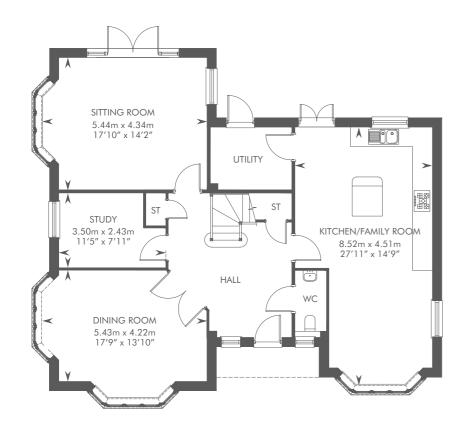
Please ask your Sales Consultant for further details. ST: Store cupboard. W: Wardrobe. A/C: Airing cupboard. 🚫: Velux window.

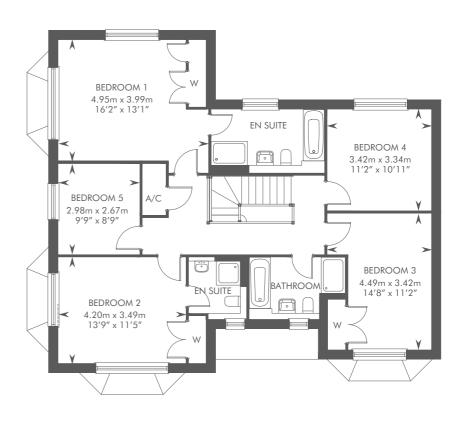




# THE TILHURST







GROUND FLOOR FIRST FLOOR

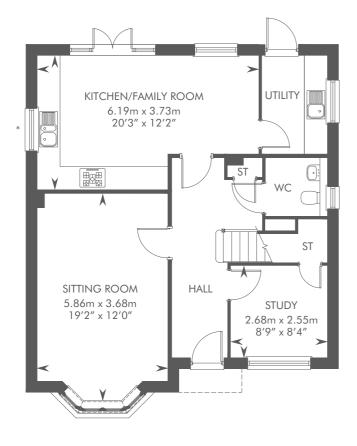
Please ask your Sales Consultant for further details. ST: Store cupboard. A/C: Airing cupboard. W: Wardrobe.

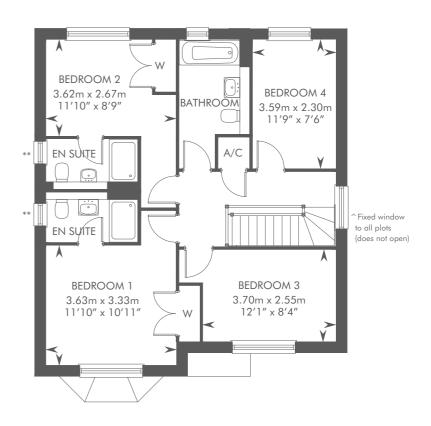




# THE NENHURST







GROUND FLOOR FIRST FLOOR



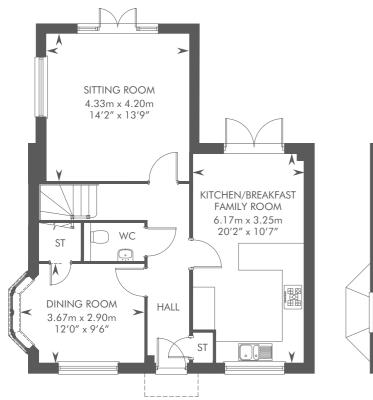
The consumer protection from unfair trading regulations 2008. CALA Homes (Chiltern) Limited operates a policy of continual product development and the specifications outlined in this brochure are indicative only. CALA reserves the right to implement minor changes to the sizes and specifications shown on any plans or drawings in this brochure without warning. Where alterations to the design, construction or materials to be used in the construction of the property would materially alter the internal floor space, appearance or market value of the property, we will ensure that these changes are communicated to potential purchasers. Whilst these particulars are prepared with all due care for the convenience of intending purchasers, the information is intended as a guide. Floor plans, dimensions and specifications are correct at the time of print.

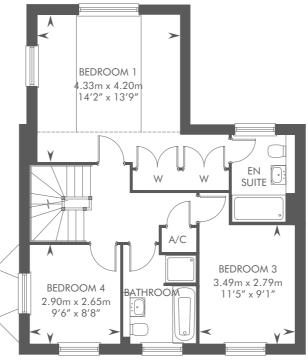
<sup>\*</sup>Please note there is no side window to the kitchen in Plots 15, 18 & 76. \*\*Plots 15, 18 & 76 - this is a fixed window (does not open). ^Fixed window to all plots (does not open). Please ask your Sales Consultant for further details. ST: Store cupboard. W: Wardrobe. A/C: Airing cupboard

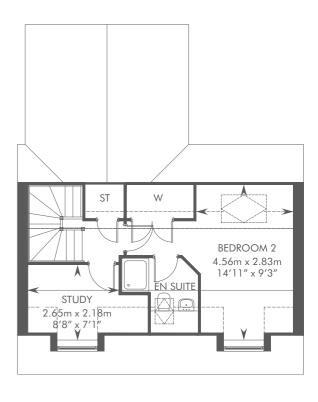


### THE OATVALE









GROUND FLOOR FIRST FLOOR SECOND FLOOR

Solid thin line denotes extent of full height ceiling. Dotted lines denote reduced head height or structure above. Please ask your Sales Consultant for further details. ST: Store cupboard. W: Wardrobe. A/C: Airing cupboard. C: velux window.

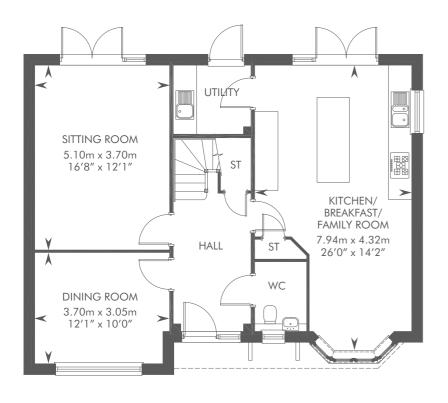


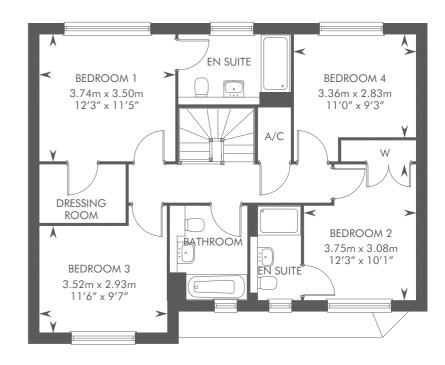




# THE OSMORE







GROUND FLOOR FIRST FLOOR

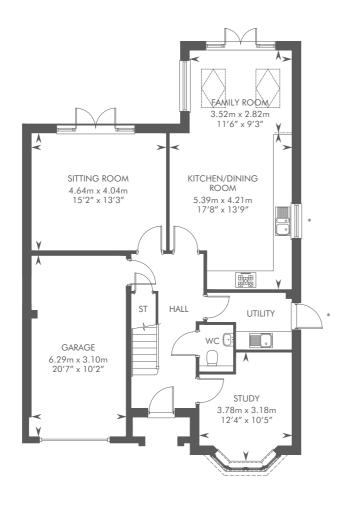
 $Please\ ask\ your\ Sales\ Consultant\ for\ further\ details.\ ST:\ Store\ cupboard.\ W:\ Wardrobe.\ A/C:\ Airing\ cupboard.$ 

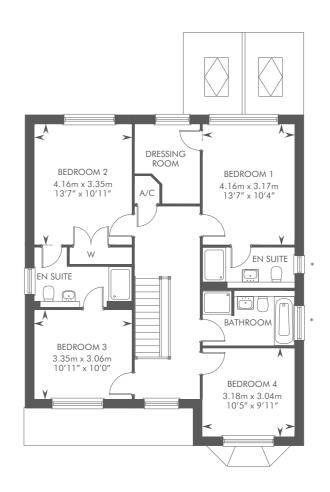




# THE PEBWORTH







GROUND FLOOR FIRST FLOOR

\*Plots 237 & 238 - this is a fixed window (does not open). No door to utility.

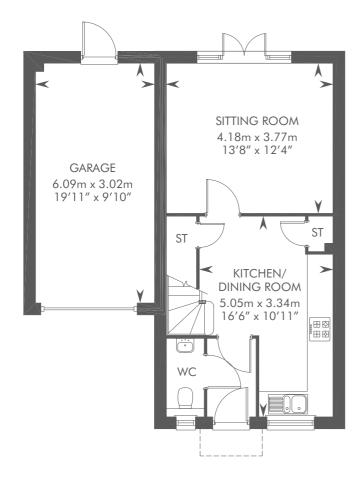
Please ask your Sales Consultant for further details. ST: Store cupboard. W: Wardrobe. 💢: Velux window. A/C: Airing cupboard.

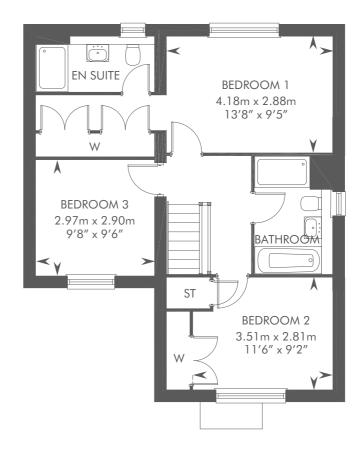




### THE HORNFORD







GROUND FLOOR FIRST FLOOR

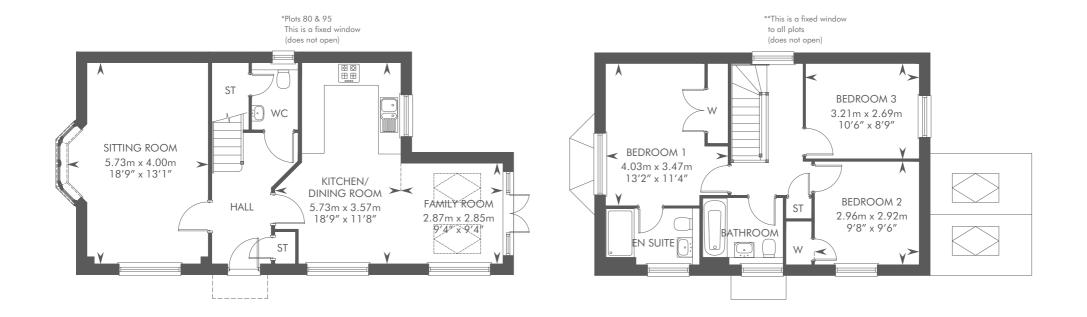
Please ask your Sales Consultant for further details. ST: Store cupboard. W: Wardrobe.





### THE KISWICK





GROUND FLOOR FIRST FLOOR

\*Plots 80 & 95 This is a fixed window (does not open). \*\*This is a fixed window to all plots (does not open).

Please note, plots 1, 4, 14, 16, 25, 30, 50, 56, 95, 109, 137 & 154 meet Category 2/M4 (2) of Part M Building Regulations 2010.

This means the homes are designed so that they can be adapted to the changing needs of those living in them for years to come. Please check variations and dimensions of M4(2) plots with Sales Consultant. Please ask your Sales Consultant for further details. ST: Store cupboard. W: Wardrobe. St. Velux window.

The consumer protection from unfair trading regulations 2008. CALA Homes (Chiltern) Limited operates a policy of continual product development and the specifications outlined in this brochure are indicative only. CALA reserves the right to implement minor changes to the sizes and specifications shown on any plans or drawings in this brochure without warning. Where alterations to the design, construction or materials to be used in the construction of the property would materially alter the internal floor space, appearance or market value of the property, we will ensure that these changes are communicated to potential purchasers. Whilst these particulars are prepared with all due care for the convenience of intending purchasers, the information is intended as a guide. Floor plans, dimensions and specifications are correct at the time of print.





# MERLIN GARDENS AT HOPEFIELD GRANGE

BENSON

SPECIFICATION







# DESIRABLE IN EVERY DETAIL

The finishing touches, unexpected flourishes and innovative features. Designer kitchens with desirable technology built-in, for showing off your culinary flair. Sleek family bathrooms and en suites with quality specification sanitaryware, for indulging in some well-deserved pampering.

With every home comfort considered for energy efficient and low maintenance living, each aspect of your home is beautifully designed and built to an exacting standard; because when you look for premium quality, it's the little things that make all the difference.

BISTRO SPECIFICATION
The Kiswick & The Hornford

### CLASSIC SPECIFICATION

The Nenhurst, The Oatvale, The Osmore, The Pebworth, The Ramhill, The Solville & The Tilhurst

Bistro	Classic	KITCHEN'
V	~	Professionally designed kitchen with quality units and laminate work surfaces
	~	Kitchen island to Osmore, Ramhill, Solville and Tilhurst only
V	V	1½ bowl inset stainless steel sink with single drainer and chrome mixer tap with swivel spout
	1	Bosch built-in double oven
	~	Bosch 5 burner gas hob with wok burner and extractor
	V	Fully integrated Bosch appliances, comprising fridge freezer, dishwasher and washer/dryer (where no utility room)
V		Indesit built-in single oven
~		Indesit 4 burner gas hob and extractor
~		Fully integrated Indesit appliances, comprising fridge freezer, dishwasher and washer/dryer (where no utility room)
V	~	Amtico flooring

Bistro	Classic	UTILITY^ (EXCLUDING THE OATVALE)					
	~	Space for two appliances					
	~	Laminate work surfaces					
	~	Stainless steel, single bowl sink with drainer and chrome mixer tap					
	~	Amtico flooring					
Bistro	Classic	FAMILY BATHROOM, EN SUITES AND CLOAKROOM					
~	~	Roca sanitaryware					
<b>~</b>	v	Roca sanitaryware  Vanity unit to family bathroom and master en suite					
v 	v v	Vanity unit to family bathroom and master					
v v	v v	Vanity unit to family bathroom and master en suite  Thermostatic shower and full height tiling to					
\( \times \)	v v	Vanity unit to family bathroom and master en suite  Thermostatic shower and full height tiling to shower cubicles  Full height tiling around bath with thermostatically controlled shower and glass shower door where applicable (except when there is a separate shower cubicle in the					
\ \ \ \ \ \ \ \ \ \ \ \ \ \ \ \ \ \ \	<ul><li></li><li></li><li></li><li></li><li></li><li></li><!--</th--><th>Vanity unit to family bathroom and master en suite  Thermostatic shower and full height tiling to shower cubicles  Full height tiling around bath with thermostatically controlled shower and glass shower door where applicable (except when there is a separate shower cubicle in the same room)</th></ul>	Vanity unit to family bathroom and master en suite  Thermostatic shower and full height tiling to shower cubicles  Full height tiling around bath with thermostatically controlled shower and glass shower door where applicable (except when there is a separate shower cubicle in the same room)					

Bistro	Classic	MEDIA AND COMMUNICATIONS
~	V	TV/FM/DAB sockets to kitchen/breakfast/ family room^, sitting room, study and all bedrooms
~	V	Sky and Freeview television distribution system with a TV socket following purchase and installation of suitable equipment
~	V	Infrastructure for BT Fibre and other providers throughout homes with additional Hyperoptic connection for immediate broadband access
~	V	Telephone sockets to sitting room, kitchen and study, where applicable, or smallest bedroom

Bistro	Classic	HEATING, LIGHTING AND INTERNAL FINISHES	Bistro	Classic	ENVIRONMENTAL DETAILS	Bistro	Classic	SECURITY AND EXTERNAL DETAILS
V	/	Solid ground floor for a warmer, quieter home and engineered timber joists to upper floors  Traditional gas fired boiler and central heating  Provision for electric fire following purchase and installation of suitable equipment		~	Energy efficient and thermostatically controlled gas central heating and A-rated boiler to minimise gas usage	V	~	Outside lights to front, rear^ and side^ doors
						V	V	Dusk-to-dawn sensor lights outside front door
~	~			~	Smart meters installed to record your energy use and automatically send out meter readings	~	V	Multi-point locking system to front door
~	~					~	~	Spur fitted for wireless alarm
	~	Walk-in dressing room to bedroom 1 to Osmore, Pebworth, Ramhill and Solville only	~	~	Double glazed PVCu windows providing a high level of thermal insulation and reduced heat loss	~	~	Dusk-to-dawn sensor bollard lighting to parking and footpath areas
V	~	Built-in wardrobes (please see floor plans for details)	~	~	A+ rated and B-rated kitchen appliances to reduce water and energy use <sup>†</sup>	~	~	Spur fitted for electric garage door opener with the purchase and installation of additional equipment
		Recessed downlights to kitchen/breakfast room, family room^, family bathroom,	V	V	Dual flush mechanism to toilets to reduce water use		V	Outside electrical point to rear patio
		cloakroom and en suites. Pendant lighting to other rooms.		~	High levels of insulation within roof spaces and external cavity walls to limit heat loss in the winter and reduce heat gain in the summer	~	~	Outside water tap
~	V	Amtico flooring to kitchen/breakfast room, utility to the family bathroom, en suites				~	V	Landscaped front garden
		and cloakroom	~	~	Dusk-to-dawn sensors to primary external lighting to reduce electricity usage			
			~	~	Low energy lighting to all homes††			
					Significant amounts of recycling of waste			

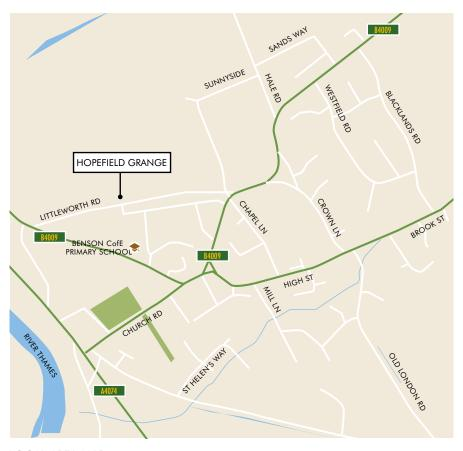
materials and packaging during the construction of each home to reduce the

environmental impact of the development

## PERFECTLY LOCATED

HOPEFIELD GRANGE, LITTLEWORTH ROAD, BENSON, OXFORDSHIRE, OX10 6LY





REGIONAL MAP

LOCAL AREA MAP

### SUPERBLY CONNECTED



### ON FOOT

- Convenience Store 0.2 miles
- High Street 0.2 miles
- Benson Tennis Club 0.2 miles
- Benson CofE Primary School 0.2 miles
- The Three Horseshoes Pub 0.2 miles
- Crown Inn Pub 0.3 miles
- Benson Waterfront, Café and Marina 0.4 miles



### BY CAR

- Waitrose 3.2 miles
- Wallingford Market 3.2 miles
- Wallingford Secondary School 3.7 miles
- The Springs Golf Club 3.9 miles
- Abbey Sports Centre 4.6 miles
- Cholsey Train Station 5.5 miles
- Moulsford Boys Prep School 6.3 miles
- Cranford House Mixed Independent School - 6.5 miles
- J6 M40 8.4 miles
- Didcot Parkway Train Station 9.3 miles
- Vue Cinema, Oxford 9.3 miles
- Westgate Shopping Centre, Oxford 11.9 miles
- The Oxfordshire Golf Club, Hotel and Spa - 12 miles
- The Covered Market, Oxford 13.4 miles
- The Oracle Shopping Centre, Reading 15.7 miles
- J16 M25 33 miles
- London Heathrow Airport 37 miles
- London Luton Airport 56.5 miles



- Oxford 26 minutes
- London Paddington 57 minutes
- Birmingham 1 hour 33 minutes



- Oxford 12 minutes
- London Paddington 44 minutes
- Bristol 48 minutes











# CALA HOMES

CALA Homes' primary goals are to deliver design excellence in everything we do and ensure a first class customer experience for everyone who buys one of our homes.

To achieve this, we focus on investing in our most important asset – our people – and running an effective and sustainable business that makes a positive contribution in the areas where we operate.

CALA is built on the foundation values of passion, quality, delivery and respect.



ASPIRATIONAL HOMES



FIRST CLASS CUSTOMER SERVICE



QUALITY DESIGN AND BUILD

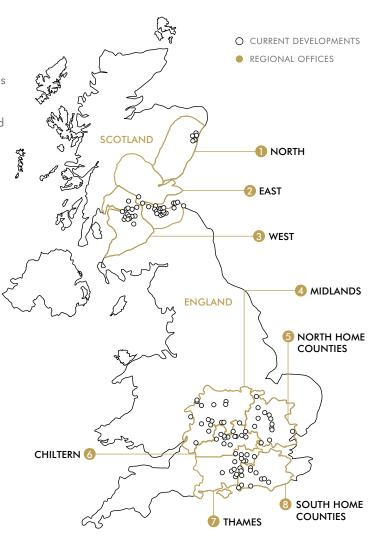


INVESTMENT IN OUR PEOPLE



POSITIVE LEGACY CALA builds aspirational homes in desirable areas across the South East of England, the Midlands and Scotland. Properties range from starter homes to spacious family properties and we also work with local authorities and registered social landlords to provide much-needed affordable housing.

Building a strong, sustainable business that provides opportunities for our people and a positive legacy for future generations will remain at the heart of the CALA way.





### SUSTAINABILITY THE CALA WAY

CALA has a rich heritage originally dating back to 1875. We started building homes in the 1970s and, for over 40 years, have been creating high quality, sustainable new homes and communities. However it is not just what we do, but the way we do it that matters to CALA.

Thinking sustainably is at the heart of everything we do; from identifying the right sites, through creating a safe, healthy and fulfilling working environment, to taking a sensitive approach to development and delivering communities that meet local requirements.



### LAND

Buying the right sites in sustainable locations that meet the needs of homeowners and are part of local communities.



#### COMMUNITY CONSULTATION

A collaborative approach to ensure the right design solution for the local area and valuable investment in affordable housing, local facilities and infrastructure.



### ENVIRONMENT

A respectful approach to development, minimising the impact on natural resources and biodiversity and creating energy efficient homes.



#### DESIG1

Homes that meet the needs of customers and future generations and take inspiration from the local vernacular to enhance the areas in which we build.



### PEOPLE

Creating an
empowering and
inclusive culture that
puts the wellbeing of
our people, partners,
customers and local
communities at the
heart of our business.



### **CUSTOMERS**

Delivering a first class customer experience from the first enquiry through to after-sales support.

CALA HOMES (CHILTERN) LTD
GEMINI HOUSE
MERCURY PARK
WOOBURN GREEN
BUCKINGHAMSHIRE
HP10 0HH
T: 01628 552 300

CALA.CO.UK

