

**29 North Albert Street, Fleetwood** 

Lancashire, FY7 6AJ

MID TERRACED HOUSE ARRANGE AS 5 FLATS

ALL CURRENTLY OCCUPIED

INCOME OF £27,747 PER ANNUM


ELECTRIC HEATING

GUIDE PRICE; £180,000

EPC Rating '66'








#### **Property Description**


### FOR SALE BY ONLINE AUCTION- TERMS AND CONDITIONS APPLY

Substantial mid terraced house arrange as 5 self contained apartments. All units are currently occupied with their own separate utilities and are generating an approx income of £24,747 per annum. The property is located in a popular location close to the sea front, transport links and convenient for both Blackpool and Cleveleys.











COMMUNAL HALLWAY Access to rear yard.

#### FLAT 1

Lounge/Kitchen/Bedroom 22'1 x 12'6 Shower room 10'1 x 4'7 Currently achieving £374 PCM

#### FLAT 2

Open plan lounge/kitchen 17'5 x 9'11 Bedroom 11'11 x 9'11 Shower room 7'9 x 5'4 Currently achieving £368.33 pcm

#### FLAT 3

Open plan lounge/kitchen 14'10 x 9'11 Bedroom 12'2 x 9'11 Shower room Currently achieving £370 pcm

#### FLAT 4


Open plan Lounge/Kitchen 19'2 x 10'8
Bedroom 1 10'8 x 7'8
Bedroom 2 7'10 x 6'0
Shower room 6'0 x 5'0
Currently achieving £449.97 pcm


#### FLAT 5

Open plan Lounge/Kitchen 20'5 x 10'0
Bedroom 1 11'4 x 6'8
Bedroom 2 10'0 x 6'5
Shower room 6'8 x 5'7
Currently achieving: £500 PCM









## Energy performance certificate (EPC) FLAT 1 20 NORTH ALBERT STREET FLEERWOOD PY7 6AJ Property type Ground-floor flat Total floor area 29 square metres

#### Rules on letting this property

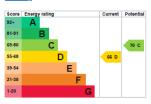
Properties can be let if they have an energy rating from A to E.

You can read guidance for landlords on the regulations and exemptions (https://www.gov.uk/quidance/domestic-private-rented-property-minimum-energy-efficiency-standard-landlord-guidance).

#### Energy rating and score

This property's current energy rating is D. It has the potential to be C.

See how to improve this property's energy efficiency.



The graph shows this property's current and potential energy rating.

Properties get a rating from A (best) to G (worst) and a score. The better the rating and score, the lower your energy bills are likely to be.

For properties in England and Wales:

the average energy rating is D the average energy score is 60



#### Rules on letting this property

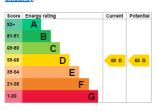
Properties can be let if they have an energy rating from A to E.

You can read guidance for landlords on the regulations and exemptions (https://www.gov.uk/guidance/domestic-private-rented-property-minimum-energy-efficiency-standard-landlord-guidance).

#### Energy rating and score

This property's current energy rating is D. It has the potential to be D.

See how to improve this property's energy efficiency.



The graph shows this property's current and potential energy rating.

Properties get a rating from A (best) to G (worst) and a score. The better the rating and score, the lower your energy bills are likely to be.

For properties in England and Wales:

the average energy rating is D the average energy score is 60



#### Rules on letting this property

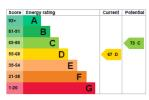
Properties can be let if they have an energy rating from A to E.

You can read guidance for landlords on the regulations and exemptions 
(https://www.gov.uk/guidance/domestic-private-rented-property-minimum-energy-efficiency-standard-landlordquidance).

#### Energy rating and score

This property's current energy rating is D. It has the potential to be C.

See how to improve this property's energy efficiency.



The graph shows this property's current and potential energy rating.

Properties get a rating from A (best) to G (worst) and a score. The better the rating and score, the lower your energy bills are likely to be.

For properties in England and Wales:

the average energy rating is D the average energy score is 60



#### Rules on letting this property


Properties can be let if they have an energy rating from A to E.

You can read guidance for landlords on the regulations and exemptions (https://www.gov.uk/guidance/domestic-private-rented-property-minimum-energy-efficiency-standard-landlord-guidance).

#### Energy rating and score

This property's current energy rating is D. It has the potential to be D.

See how to improve this property's energy efficiency.



The graph shows this property's current and potential energy rating.

Properties get a rating from A (best) to G (worst) and a score. The better the rating and score, the lower your energy bills are likely to be.

For properties in England and Wales:

the average energy rating is D the average energy score is 60

# Energy performance certificate (EPC) Flat 5 29 North Albert Street FLEETWOOD FY7 6AJ Property type Top-floor flat Total floor area Total floor area Total street Total floor area Total floor area

#### Rules on letting this property

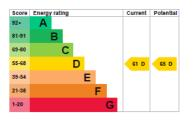
Properties can be let if they have an energy rating from A to E.

You can read guidance for landlords on the regulations and exemptions (https://www.gov.uk/guidance/domestic-private-rented-property-minimum-energy-efficiency-standard-landlord-guidance).

#### Energy rating and score

This property's current energy rating is D. It has the potential to be  $\ensuremath{\mathsf{D}}.$ 

See how to improve this property's energy efficiency.



The graph shows this property's current and potential energy rating.

Properties get a rating from A (best) to G (worst) and a score. The better the rating and score, the lower your energy bills are likely to be.

For properties in England and Wales:

the average energy rating is D the average energy score is 60