

6A Crescent Drive, Maidenhead, Berkshire, SL6 6AQ

6A Crescent Drive, Maidenhead, Berkshire, SL6 6AQ


Guide Price £1,000,000 Freehold

An opportunity to acquire this stunning four-bedroom detached family home, occupying a cul-de-sac position within less than 0.5 Miles of the town centre and mainline railway station (Paddington/Elizabeth Line). The property has been extended and extensively refurbished recently by the present owners to a high level of finish and specification, featuring a hub of the house McEvoy & Rowley Kitchen/Dining/Family and two generous reception rooms and an internal inspection is most strongly recommended. NO ONWARD CHAIN EPC Rating - C

ENTRANCE HALL *CLOAKROOM *LIVING ROOM *LARGE OPEN PLAN KITCHEN/DINING/FAMILY ROOM *TV ROOM *UTILITY ROOM *STUDY AREA *MASTER BEDROOM WITH VAULTED CEILING AND EN-SUITE BATHROOM *THREE FURTHER BEDROOMS *FAMILY SHOWER ROOM *DELIGHTFUL ENCLOSED LOW MAINTENANCE REAR GARDEN *DRIVEWAY PARKING *CONVENIENT FOR TOWN CENTRE AND MAINLINE RAILWAY STATION *EPC RATING C *COUNCIL TAX BAND F

Directions: SAT NAV - SL6 6AQ























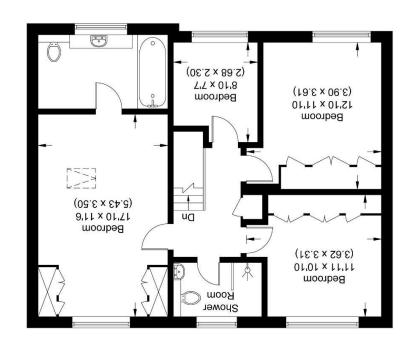


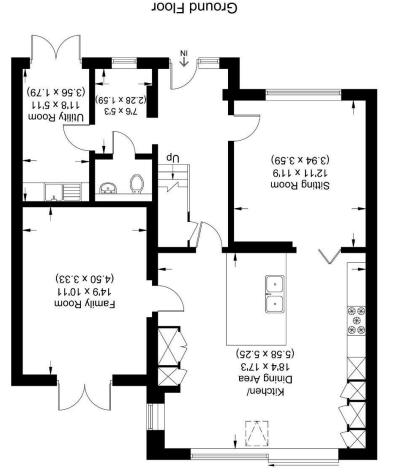




Crescent Drive

Approximate Gross Internal Area 152.03 sq m / 1636.43 sq ft





First Floor

measurements are approximate, not to scale. Illustration for identification purposes only,



Tel: 01628 674234 Fax: 01628 785432 39-41 High Street, Maidenhead, Berkshire SL6 11F

Email: property@braxtons.co.uk





PROTECTED

Jaea | bropertymark



The UK's number one property website



OnTheMarket

