IH

Poulton-le-Fylde

目前

FFI



ive the luxury lifestyle

1.111

4 dillar

OTT







Luxury living is about having it all

If you dream about living in a beautiful new home, with a stylish and modern interior in a desirable location, it can all be yours at Moorfield Park.

Moorfield Park is approximately 5 miles (8 km) from Blackpool town centre, 16 miles to Preston City Centre and 20 miles to the Historic City of Lancaster. Rail links from the award-winning train station to Blackpool and Preston and frequent bus routes to the larger towns and villages of the Fylde make Poulton a very accessible location. This exciting development is close to the historic market town of Poulton-le-Fylde. Conveniently located just off Garstang Road East, Moorfield Park offers a superb range of 3, 4 and 5 bedroom semi-detached and detached homes. All built to traditionally high standards and designed with modern living in mind. The light and airy interiors offer plenty of space to work, play and relax in style.

Perfecting every last detail

Each and every Jones home is highly designed and specified throughout.

You'll find a contemporary kitchen with integrated appliances, and modern bathrooms with Aqualisa showers, low profile shower trays and a choice of stunning Porcelanosa tiles.

Many more quality fixtures and fittings that you wouldn't expect are also included as standard. From the LED downlights to the polished chrome door handles, we consider every last detail to be important. And it's not just the interior of your new home that we're committed to getting just right. We've given equal care and attention to the landscaping around Moorfield Park to help preserve and improve the natural environment.













1. Vicarage Park

- 2. St Chads Church
- 3. Poulton-le-Fylde Train Station
- 4. Golden Ball Public House
- 5. Church Street Shops



Jones Homes, building quality homes

The picturesque market town of Poulton-le-Fylde has so much to offer. Whilst the history of the landmark St Chad's Church can be traced back to 1094AD Poulton-le-Fylde is now a charming and bustling town with a host of local amenities. From a thriving café culture, boutiques and a monthly traditional farmer's market to a popular golf club, spa and flourishing night-time economy.

For families the area has a choice of several "outstanding" primary schools and the local comprehensive has an "outstanding" rating from OFSTED and has won Secondary School of the Year for two consecutive years in the local education awards. It is little surprise that Poulton-le-Fylde ranked in the top five places to live in the UK in a 2015 study of post codes carried out on behalf of Royal Mail.







Homes built with pride

With over 55 years' experience building individual houses in locations as desirable as Poulton-le-Fylde, you can trust Jones Homes to create your perfect new home.

All our homes are built on the same values, and as one of the leading builders of quality new homes, we take great pride in our exceptional standards of design, construction and specification. From the quality of our materials to the well-considered layouts, every new development is the best it can possibly be. This is just one of the reasons we're consistently recognised in industry awards. But the real proof of our success is the fact that so many families choose to stay and move up with us over the years.

Phase 1

- The Birch 3 bedroom semi-detached home
- The Huxley A 3 bedroom detached home
- The Baycliffe A 3 bedroom detached home
 - The Davenham 4 bedroom detached home
 - **The Hollin** 4 bedroom detached home
- **The Hollin B** 4 bedroom detached home
- The Banbury 4 bedroom detached home
- The Bayswater 4 bedroom detached home
- The Latchford 5 bedroom detached home
- The Stratton 5 bedroom detached home



*Plots 5-16 are Affordable Homes - Ask Sales Advisor for details. These details are prepared for the guidance of prospective purchasers and do not form part of any contract. Furthermore Jones Homes reserve the right to vary details from time to time as may be necessary.

Phase 2

The Langley 2 & Langley 3 2 & 3 bedroom semi-detached home

- The Birch 3 bedroom semi-detached home
- The Huxley A 3 bedroom detached home

The Huxley A Aspect 3 bedroom detached home

The Baycliffe A 3 bedroom detached home

The Davenham 4 bedroom detached home

The Hollin B 4 bedroom detached home

The Banbury 4 bedroom detached home

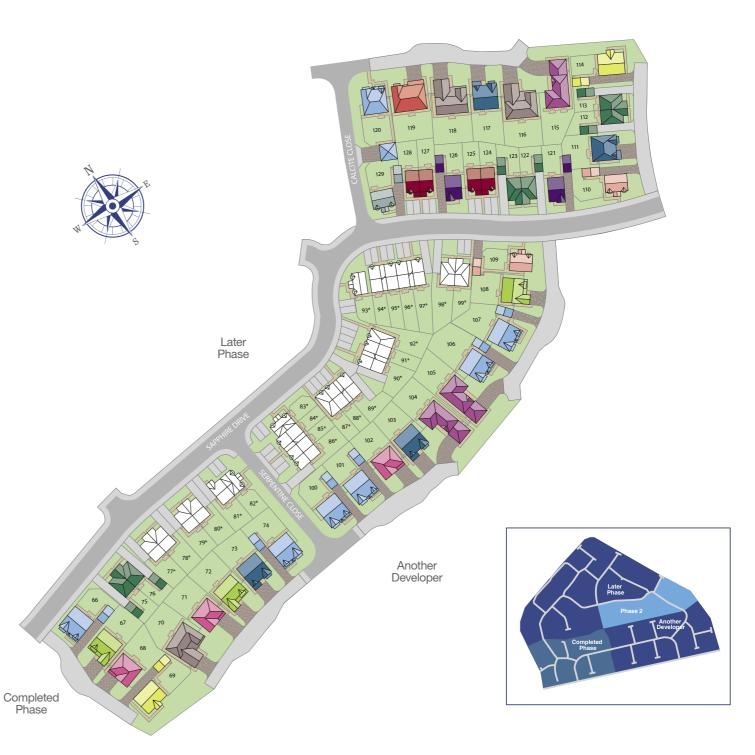
The Sherwood 4 bedroom detached home

The Bayswater 4 bedroom detached home

The Fairmont 4 bedroom detached home

The Latchford 5 bedroom detached home

The Stratton 5 bedroom detached home



Specification

General	Detached	Semi detached
White double glazed PVCu windows with low 'E' glazing, with easy clean hinges and featured glazing **	•	•
Smooth plastered ceiling throughout in white	۰	٠
White gloss painted 2 panel doors with polished chrome furniture	٠	
White gloss painted 6 panel doors with polished chrome furniture		•
White gloss architrave and skirting	٠	•
Choice of 3 paint colours for internal walls	٠	٠
Aluminium double glazed bi-fold doors for garden access	٠	
White PVCu double glazed French doors from kitchen		•
TV point to living room, family room, study* and all bedrooms	٠	
TV point to living room, bedroom 1 and 2		•
Telephone points to kitchen, hall cupboard, study* and bedroom 1	•	
Telephone points to living room and bedroom 1		•
Decorative screwless polished chrome light switches	•	
Decorative screwless polished chrome power points	•	
Oak handrail with newel post with lacquered finish and oak spindles	•	
Oak handrail with newel post with lacquered finish and white gloss painted spindles		•
Energy efficient condensing boiler positioned in the garage or utility	•	
Energy efficient condensing boiler positioned in kitchen		•
Gas point to living room	•	
Thermostatic controlled radiator valves*	•	•
Energy saving insulation to wall cavity and roof space	•	•
Insulated coloured composite front door** with white internal face and polished chrome furniture	•	•
Downlight/coach light to porch*	•	•
Colour co-ordinating garage door**	•	
Wired burglar alarm system	•	•
Mains powered smoke detectors	•	•
Polished chrome push doorbell to front door	•	•
NHBC buildmark cover	•	•
Power and light to garage*	•	٠

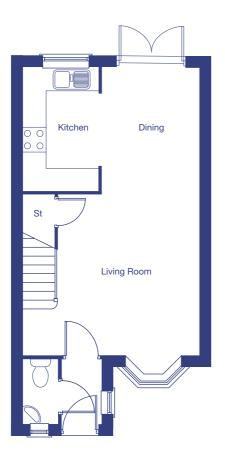
Kitchen	Detached	Semi detached
Choice of Symphony fitted kitchen with a choice of square edge laminate worktops, upstands and stainless steel splashback	•	٠
Reginox 11/2 bowl stainless steel sink with single drainer	۰	
Reginox single bowl stainless steel sink with single drainer		•
Fully integrated NEFF dishwasher, fridge freezer, single oven with built in microwave oven, hob and cooker hood	٠	
Fully integrated BOSCH, single oven, hob, cooker hood, fridge freezer and dishwasher		•
Plumbing and power for washing machine	٠	•
LED downlighters in white	•	•
LED light bar lighting to kitchen wall units	•	•
Bathroom / En Suite		
Modern white bathroom suite with Villeroy and Boch sanitaryware with chrome fittings and Hansgrohe taps	•	
Modern white bathroom suite with Twyford sanitaryware with chrome fittings and Hansgrohe taps		•
Aqualisa dream shower cubicle to bathroom and en suites*	•	
Aqualisa over bath thermostatic shower		•
Illuminated bathroom cabinet and shaver point*	•	
Vanity unit with choice of work top to en suite basin***	•	
Mirror to recess behind basin to en suite with shaver point*	•	
Heated ladder style towel rail in white"		•
Heated chrome ladder towel rail to bathroom and en suite*	•	
Roper Rhodes polished chrome toilet roll holder	•	•
Fully tiled walls (with feature wall) and floors in a choice of tiles from Porcelanosa *	•	
Fully tiled walls (with feature wall) in a choice of tiles from Porcelanosa*		•
LED downlighters in white	•	•
External		
Turfed rear garden with paved patio and landscaped front garden	•	•
Elevational treatment and finish as individual plot drawings**	•	•
Cold water tap to garage/adjacent to utility door	٠	
Fluorescent light to garage	•	
1800mm feather edged boundary fencing to rear garden	•	٠
Block paved driveway*	•	
Tarmac driveway		٠
All plots wired to receive fibre optic broadband (Providers subscription required)	٠	•

*Where applicable **As per street scene ***Davenham, Banbury and Bayswater only.

Where a choice is stated, it will be from our standard range and will be subject to the build stage of your chosen plot. These details are prepared for the guidance of prospective purchasers and do not form part of any contract. Furthermore Jones Homes reserve the right to vary details from time to time as may be necessary. Internal photography may show upgraded specification. Ask Sales Advisor for details. JHL5801/April 2021.

The Langley 2 – 2 bedroom semi-detached home





Bedroom 2 Bathroom Bathroom Bedroom 1

Ground Floor

Kitchen Dining Living Room 1.88m x 3.14m6'2" x 10'4"2.43m x 3.23m8'0" x 10'7"3.57m x 4.08m11'8" x 13'5"

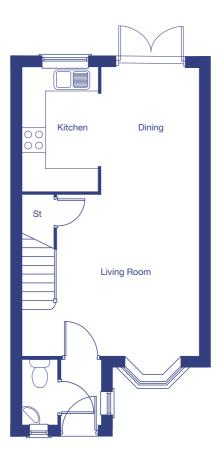
First Floor

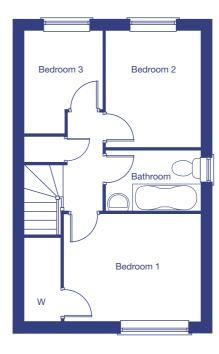
Bedroom 1 Bedroom 2 3.42m x 2.70m 2.50m x 4.40m

11'3" x 8'10" 8'2" x 14'5"

The Langley 3 – 3 bedroom semi-detached home







Kitchen Dining Living Room 3.14m x 1.88m10'4" x 6'2"3.23m x 2.43m10'7" x 8'0"4.08m x 3.57m13'5" x 11'8"

First Floor

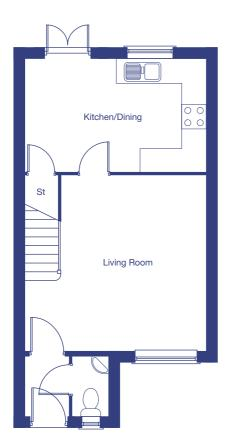
Bedroom 1 Bedroom 2 Bedroom 3 3.42m x 2.70m 4.40m x 2.50m 2.55m x 1.93m 11'3" x 8'10"

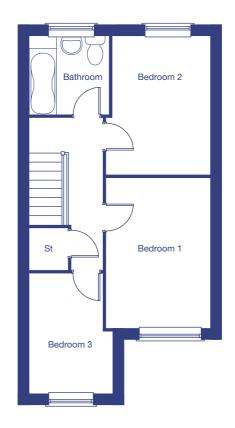
14'5" x 8'2"

8'4" x 6'4"

The Birch – 3 bedroom semi-detached home







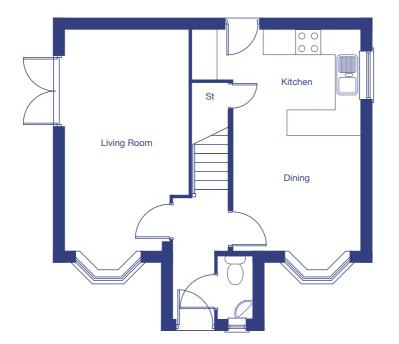
Living Room Kitchen/Dining 4.59m x 4.47m15'1" x 14'8"4.59m x 2.87m15'1" x 9'5"

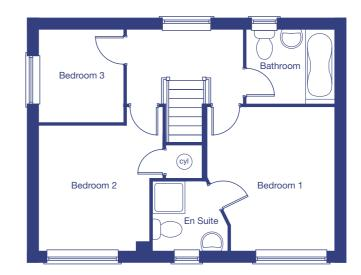
First Floor

Bedroom 1	3.83m x 2.65m	12'7" x 8'8"
Bedroom 2	3.52m x 2.65m	11'7" x 8'8"
Bedroom 3	3.02m x 20.9m	9'11" x 6'10"

The Huxley Aspect A – 3 bedroom detached home







Living Room	
Kitchen/Dining	

5.45mt x 3.05m17'11"t x 10'0"5.45mt x 4.17m17'11"t x 13'8"

First Floor

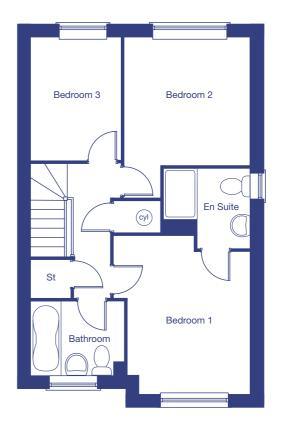
Bedroom 1	3.55m x 3.14m	11'8" x 10'4"
Bedroom 2	3.09m x 2.72m	10'2" x 8'11"
Bedroom 3	2.27m x 2.08m	7'5" x 6'10"

†·Plus bay

The Baycliffe A – 3 bedroom detached home







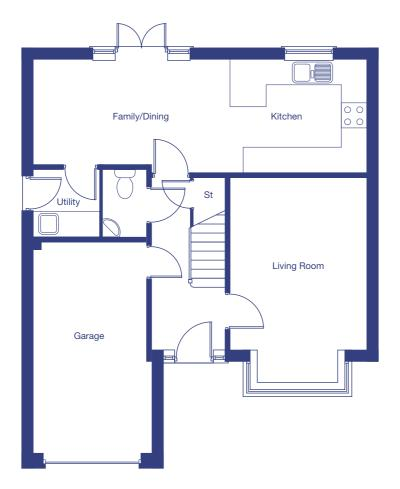
Living Room	4.84m x 2.95m	15'10" x 9'8"
Kitchen/Dining	5.27m x 3.51m	17'3" x 11'6"
Detached Single Garage	4.58m x 2.72m	15'0" x 8'11"

First Floor

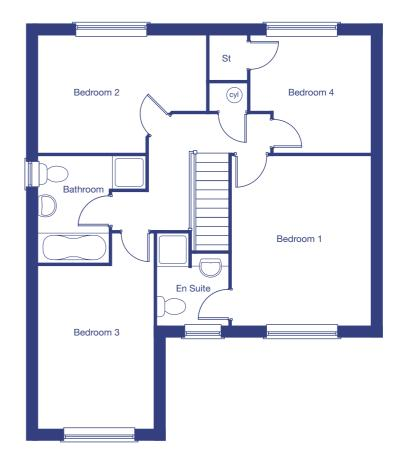
Bedroom 1	3.73m x 3.28m	11'0" x 9'8"
Bedroom 2	3.07m x 3.02m	10'1" x 9'11"
Bedroom 3	2.91m x 2.15m	9'6" x 7'1"

The Davenham – 4 bedroom detached home





Living Room Kitchen/Family/Dining Garage 5.00m x 3.34m16'5" x 10'11"8.17m x 2.75m26'1" x 9'0"5.21m x 2.86m17'1" x 9'5"

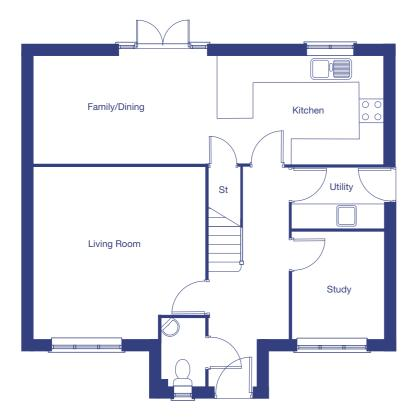


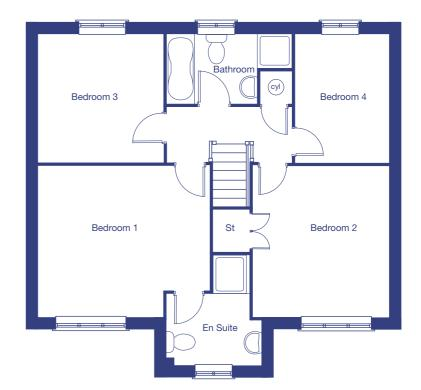
First Floor

Bedroom 1	4.18m x 3.41m	13'9" x 11'2"
Bedroom 2	4.12m x 2.87m	13'6" x 9'5"
Bedroom 3	3.99m x 2.80m	13'1" x 9'2"
Bedroom 4	2.95m x 2.87m	9'8" x 9'5"

The Hollin – 4 bedroom detached home







Living Room	4.26m x 4.24m	14'0" x 13'11"
Kitchen/Family/Dining	8.71m x 2.64m	28'7" x 8'8"
Study	2.68m x 2.27m	8'9" x 7'5"
Detached Single Garage	5.64m x 2.62m	18'6" x 8'7"

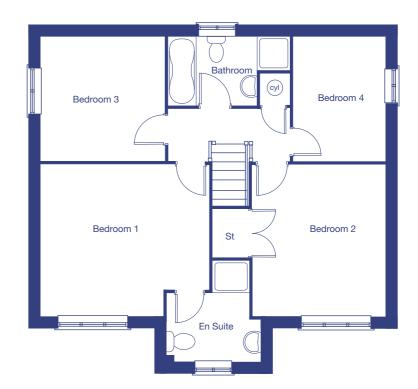
First Floor

Bedroom 1	4.26m x 3.79m	14'0" x 12'5"
Bedroom 2	3.79m x 3.37m	12'5" x 11'1"
Bedroom 3	3.16m x 3.10m	10'4" x 10'2"
Bedroom 4	3.16m x 2.30m	10'4" x 7'6"

The Hollin B – 4 bedroom detached home







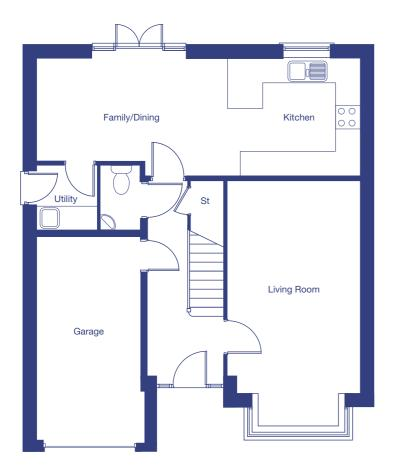
Living Room	4.26m x 4.24m	14'0" x 13'11"
Kitchen/Family/Dining	8.71m x 2.64m	28'7" x 8'8"
Study	2.68m x 2.27m	8'9" x 7'5"
Detached Single Garage	5.64m x 2.62m	18'6" x 8'7"

First Floor

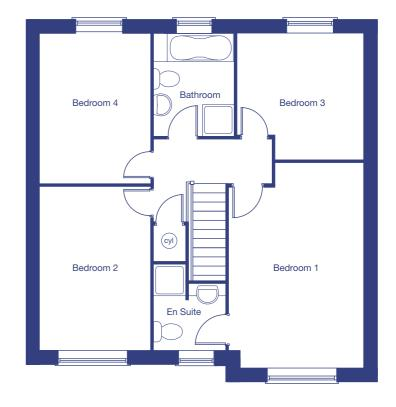
Bedroom 1	4.26m x 3.79m	14'0" x 12'5"
Bedroom 2	3.79m x 3.37m	12'5" x 11'1"
Bedroom 3	3.16m x 3.10m	10'4" x 10'2"
Bedroom 4	3.16m x 2.30m	10'4" x 7'6"

The Banbury – 4 bedroom detached home





Living Room Kitchen/Family/Dining Garage 6.15m x 3.34m20'2" x 10'11"8.20m x 2.94m26'11" x 9'8"5.27m x 2.67m17'3" x 8'9"

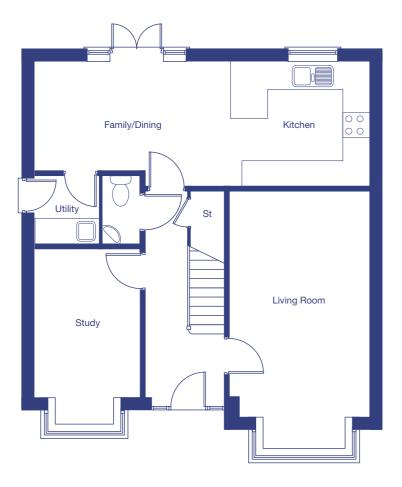


First Floor

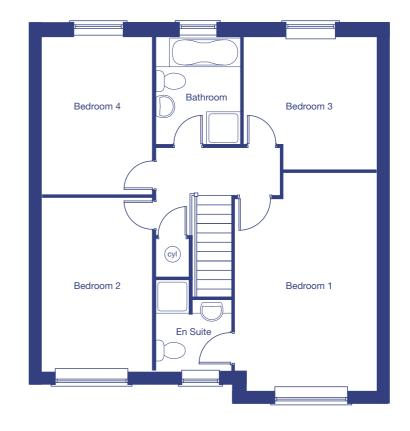
Bedroom 1	5.21m x 3.41m	17'1" x 11'2"
Bedroom 2	4.16m x 2.79m	13'8" x 9'2"
Bedroom 3	3.20m x 3.19m	10'6" x 10'5"
Bedroom 4	3.80m x 2.79m	12'6" x 9'2"

The Bayswater – 4 bedroom detached home





Living Room	6.15m x 3.34m	20'2" x 10'11"
Kitchen/Family/Dining	8.05m x 2.94m	26'5" x 9'8"
Study	4.16m x 5.51m	13'8" x 8'3"
Detached Single Garage	3.05m x 6.07m	10'0" x 19'11"
Detached Double Garage	6.07m x 6.07m	19'11" x 19'11"

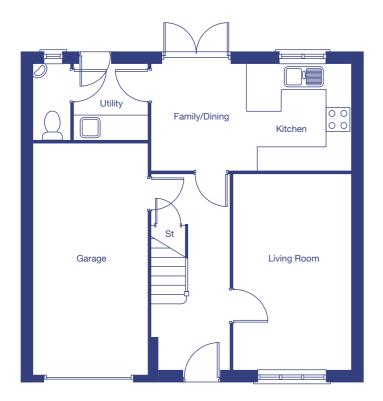


First Floor

Bedroom 1	5.21m x 3.41m	17'1" x 11'2"
Bedroom 2	4.16m x 2.64m	13'8" x 8'8"
Bedroom 3	3.21m x 3.19m	10'6" x 10'5"
Bedroom 4	3.80m x 2.64m	12'6" x 8'8"

The Fairmont – 4 bedroom detached home





Bedroom 4 Bedroom 3 Bedroom 2 Bedroom 2 Bedroom 1

Ground Floor

Living Room	5.03m x 2.94m	16'6" x 9'8"
Kitchen/Family/Dining	5.11m x 2.74m	16'9" x 9'0"
Garage	6.00m x 3.00m	19'8" x 9'10"

First Floor

Bedroom 1	5.11m x 3.22m	16'9" x 10'7"
Bedroom 2	3.77m x 3.05m	12'5" x 10'0"
Bedroom 3	3.53m x 3.15m	12'5" x 10'0"
Bedroom 4	3.26m x 2.42m	10'8" x 7'11"

The Sherwood – 4 bedroom detached home







iving Room	5.76m x 3.71m	18'11" x 12'2"
Kitchen/Family/Dining	10.82m x 4.02m	35'6" x 13'2"
Double Garage	5.98m x 5.41m	19'7" x 17'9"

First Floor

0"
7"
п
0"
)

The Latchford – 5 bedroom detached home







Living Room
Kitchen/Family/Dining
Double Garage

5.68m x 3.54m18'8" x 11'7"11.11m x 3.74m36'6" x 12'3"5.51m x 5.38m18'1" x 17'8"

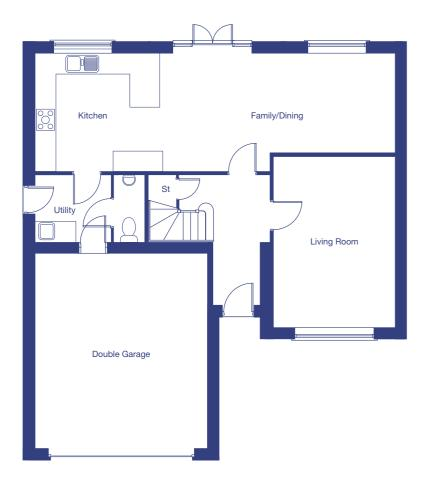
First Floor

Bedroom 1	5.75m x 3.54m	18'10" x 11'7"
Bedroom 2	4.02m x 3.53m	13'2" x 11'7"
Bedroom 3	4.02m x 3.79m	13'2" x 12'5"
Bedroom 4	3.26m x 2.99m	10'8" x 9'10"
Bedroom 5	2.99m x 2.86m	9'10" x 9'5"

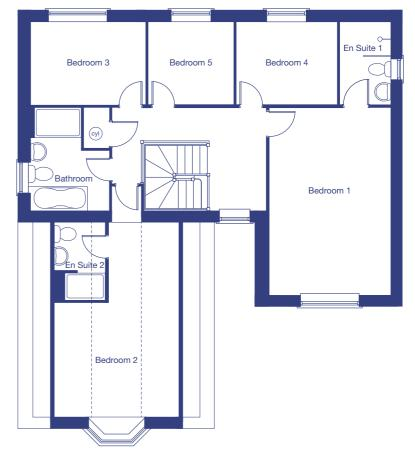


The Stratton – 5 bedroom detached home





Living Room Kitchen/Family/Dining Double Garage 5.10m x 3.63m16'9" x 11'11"10.82m x 3.53m35'6" x 11'7"5.89m x 5.20m19'4" x 17'1"



First Floor

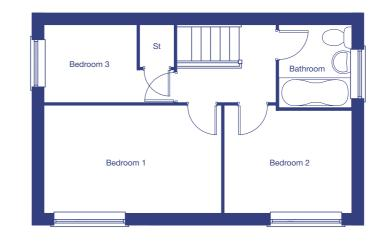
Bedroom 1	4.99m x 3.63m	16'4" x 11'11"
Bedroom 2	5.23m x 3.58m	17'2" x 11'9"
Bedroom 3	3.29m x 2.48m	10'9" x 8'2"
Bedroom 4	3.03m x 2.48m	9'11" x 8'2"
Bedroom 5	2.56m x 2.48m	8'5" x 8'2"

--- Restricted ceiling height

The Thornton – 3 bedroom mews home







Living Room	4.45m ⁺ x 4.08m	14'7"† x 13'5"
Kitchen	3.14m x 1.98m	10'4" x 6'6"
Dining	3.14m x 2.38m ⁺	10'4" x 7'10"†

First Floor

Bedroom 1	4.21m x 2.55m	13'10" x 8'4"
Bedroom 2	3.01m x 2.55m	9'10" x 8'4"
Bedroom 3	3.08m x 1.81m	10'1" x 5'11"

†·Plus bay

Buying a Jones home is easier than you think

It's time to take a closer look at Moorfield Park. Just call 01253 728760 to book an appointment to view or visit jones-homes.co.uk for more information. Once you've decided which house is perfect for you, you're ready to buy your new home.

Reserve your new home
As soon as you complete a reservation
form and pay the reservation fee, we will take your new home off the market. This secures your property for a fixed period of time.

Apply for a mortgage

An independent financial advisor can help you decide which mortgage is right for you. It is important to do this as soon as possible and we will be happy to assist with this.

3 Appoint a solicitor Your solicitor will hand

Your solicitor will handle the legal side of your house purchase, managing everything from Local Authority searches, exchange of contracts and legal completion. Ask family and friends for a recommendation or speak to one of our sales advisors.

Personalise your new home

- By choosing from a wide variety of kitchen units and wall tiles, together with a range of optional extras you may wish to purchase and incorporate. (Subject to build stage).
- Exchange and complete

Your solicitor will advise you once all necessary searches and enquiries have been made and your contract is ready for your signature prior to exchange. When you exchange, you will pay the agreed deposit and then we're all legally bound to complete the sale. Following build completion you will be required, prior to legal completion of the transaction, to transfer the balance of the monies to us.

Move in

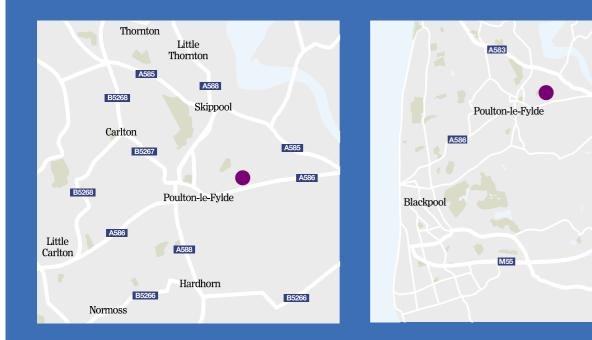
Following legal completion you can collect your keys from the sales advisor and site manager who will accompany you to your new home. CONSUMER CODE FOR HOME BUILDERS

```
www.consumercode.co.uk
```

Moorfield Park Off Garstang Road East, Poulton-le-Fylde, Lancashire, FY6 7SY

A585

M55



Regional Office: Newfield House, 5 Fleet Street, Lytham St Annes, Lancashire FY8 2DQ Telephone: 01253 728760

jones-homes.co.uk

Details correct at time of going to print. Images representative only. Internal photography may show upgraded specification. Ask Sales Advisor for details. JHL5801/April 2021.

