

#ITSALLHERE







WING THAT BEST LIE



Comprising 38 brand new studio, one, two and three bedroom apartments, each uniquely infused with natural textures and an unwavering attention to detail, Empire One offers homes built for personality, individuality and comfort, carefully balancing an urban style with a smart use of space. The perfect home for the eclectic Wembley Park.

38 BRAND NEW STUDIO, ONE, TWO& THREE BEDROOM APARTMENTS

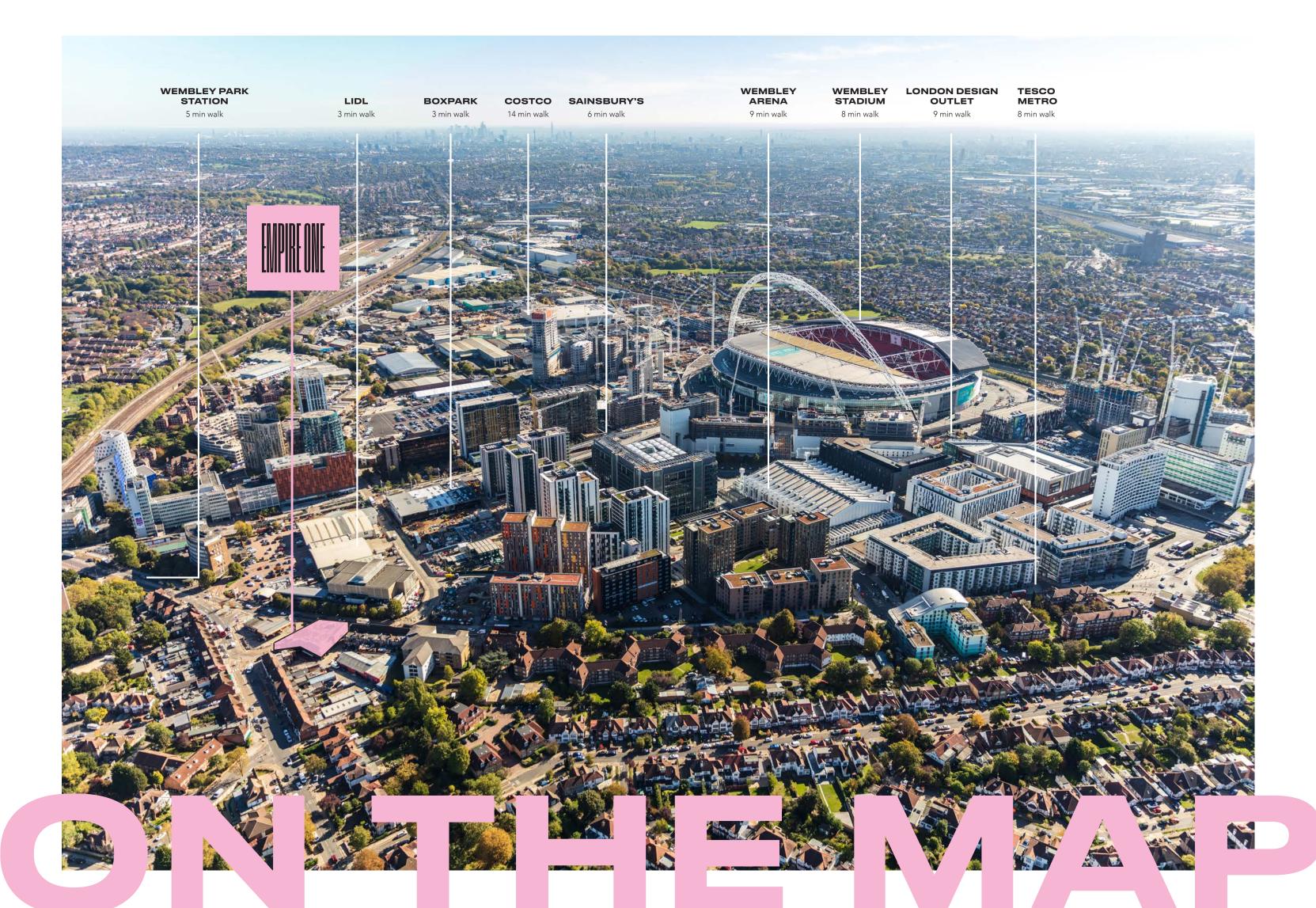


AT THE TOP OF EMPIRE ONE SITS THE COMMUNAL ROOF TERRACE, OFFERING PERSPECTIVES OF LONDON'S CLASSIC PERFECT SKYLINE. FOR ENJOYING LONG SUMMER EVENINGS WITH FRIENDS OR A MORNING MEDITATION.



At the top of Empire One sits the communal roof terrace, offering perspectives of London's classic skyline. Shielded by a glazed balustrade that extends around the rooftop's perimeter, the terrace is a welcoming and relaxing environment, perfect for enjoying long summer evenings with friends or a morning meditation.









VIBRANT, ECLECTIC AND CULTURALLY DIVERSE,



Vibrant, eclectic and culturally diverse, Wembley is one of London's most vivacious and distinct neighbourhoods and the meeting place of an unparalleled shopping selection, a wealth of food and drink spots, plentiful nature, world class sport events and internationally renowned concerts.

Whether it's grabbing a bite to eat at Boxpark, watching a match at Wembley Stadium or enjoying the still waters of the Welsh Harp, this evolving corner of the Capital gets more exciting day by day.

HERE TO THERE AND BACK AGAIN



Less than a 5 minute walk from Empire One, Wembley Park station is well serviced by the Jubilee and Metropolitan lines, and with Wembley Central and Wembley Stadium also just a short walk away, the bustle of London is reachable in less than 15 minutes.

JOURNEY TIMES

BY CAR

M1 Motorway 10 mins
Heathrow Airport 44 mins
Luton Airport 45 mins
Gatwick Airport 1h 18 mins

BY BUS

Welsh Harp 15 mins
Wembley Central 20 mins
Neasden Temple 24 mins
Brent Cross 24 mins

BY FOOT

Lidl 3 mins BoxPark 3 mins Wembley Park Station 5 mins Sainsbury's Local 6 mins Wembley Stadium 8 mins Tesco Metro 8 mins London Design Outlet 9 mins Costco Wembley 14 mins

* I imes are approximate, taken from Google Maps. Tube times are based on a departure from Wembley Park Station (Jubilee & Metropolitan), a minute walk from Empire One.

Jubilee

Stanmore

10 mins

Queensbury

5 mins

Kingsbury

4 mins

WEMBLEY PARK 🔾 WEMB

West Hampstead

10 mins

Bond Street

19 mins

London Bridge

28 mins

Canary Wharf

35 mins

Stratford

46 mins

Northwood

21 mins

Watford

10 mins

Harrow-on-the-Hill

8 mins

WEMBLEY PARK

Baker Street

12 mins

King's Cross St Pancras

21 mins

Moorgate

28 mins

Liverpool St

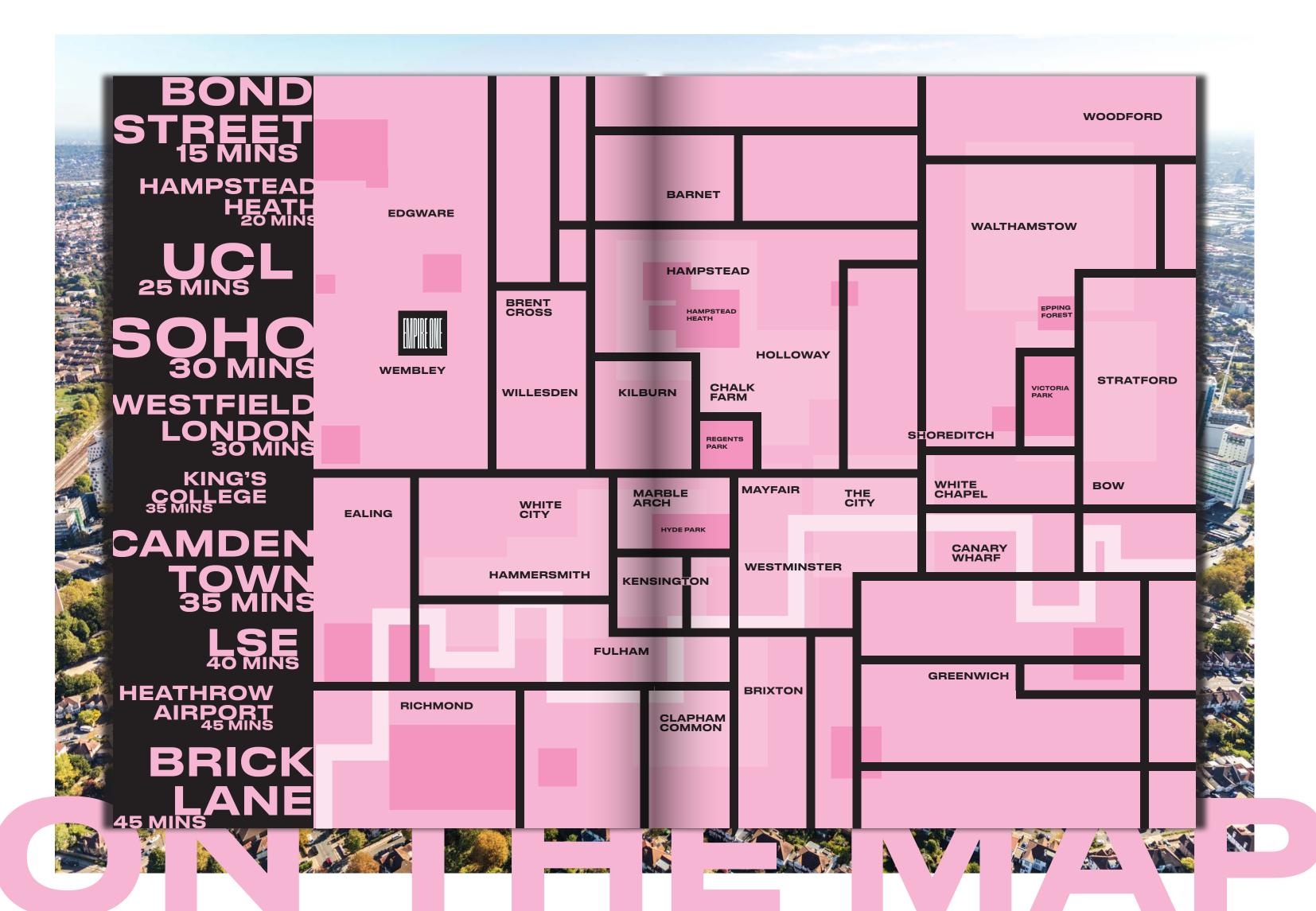
32 mins

Aldgate

34 mins

Metropolitan









BOXPARK

Over twenty different food and drink options under one roof 3 min walk





PASTA REMOLI

Authentic Handmade Pasta 5 min walk



BREAD AHEAD

5 min walk


























LONDON DESIGNER OUTLET

A world-class destination for designer shopping, boutique eating and drinking including names such as Calvin Klein, Nike, Converse, Adidas, Guess, Kurt Geiger, PUMA, Lindt, GAP and Superdry 9 min walk





THE GYM

Fully equipped, low-cost gym 7 min walk



WELSH HARF


Learn to sail, wind surf or canoe with one of the many clubs on the Harp 28 min walk

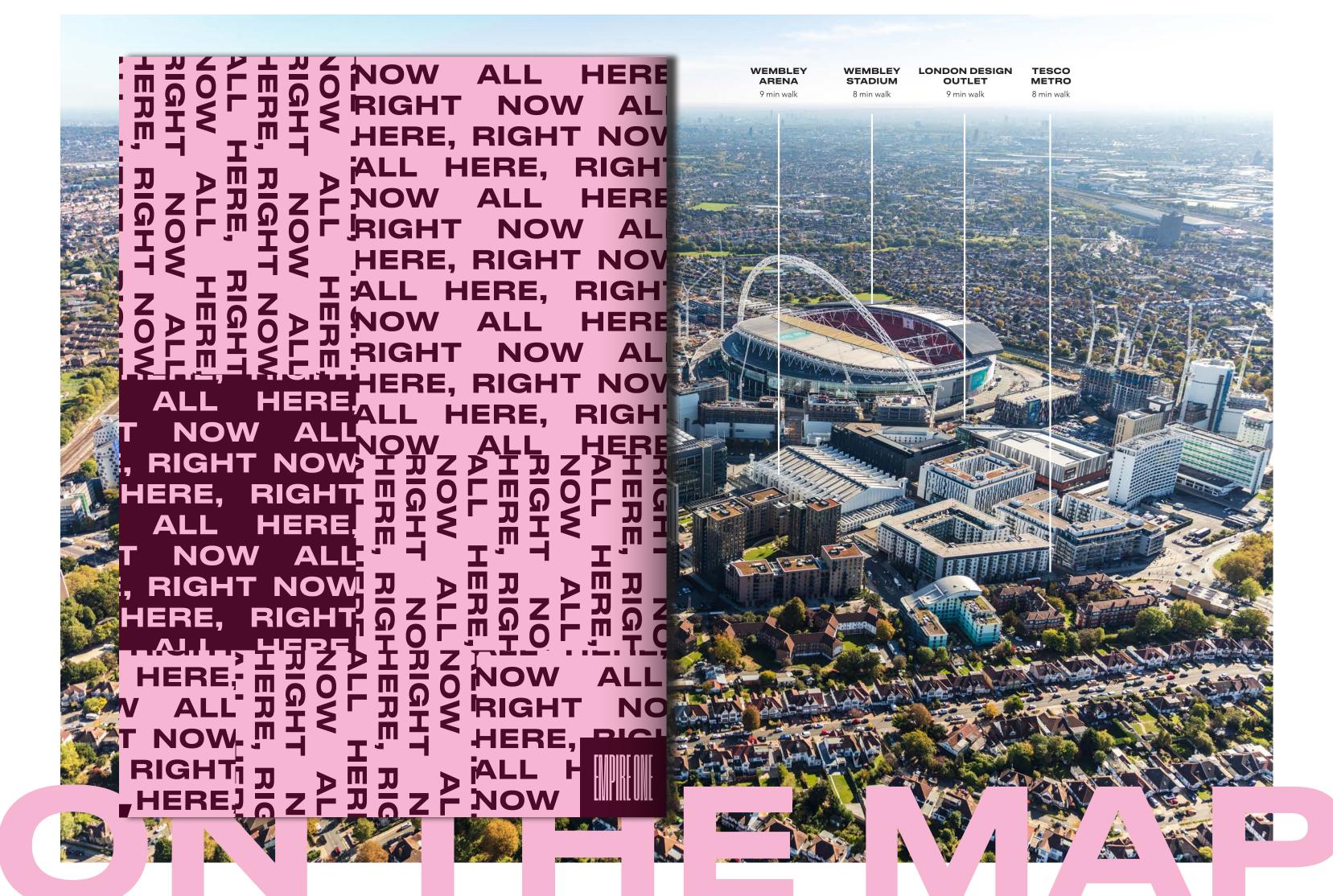


PHESSUP,


STRETCH,

PUSH DOW





ROOM FOR THE BOSS
ROOM FOR THE BOSS
ROOM FOR THE BOSS

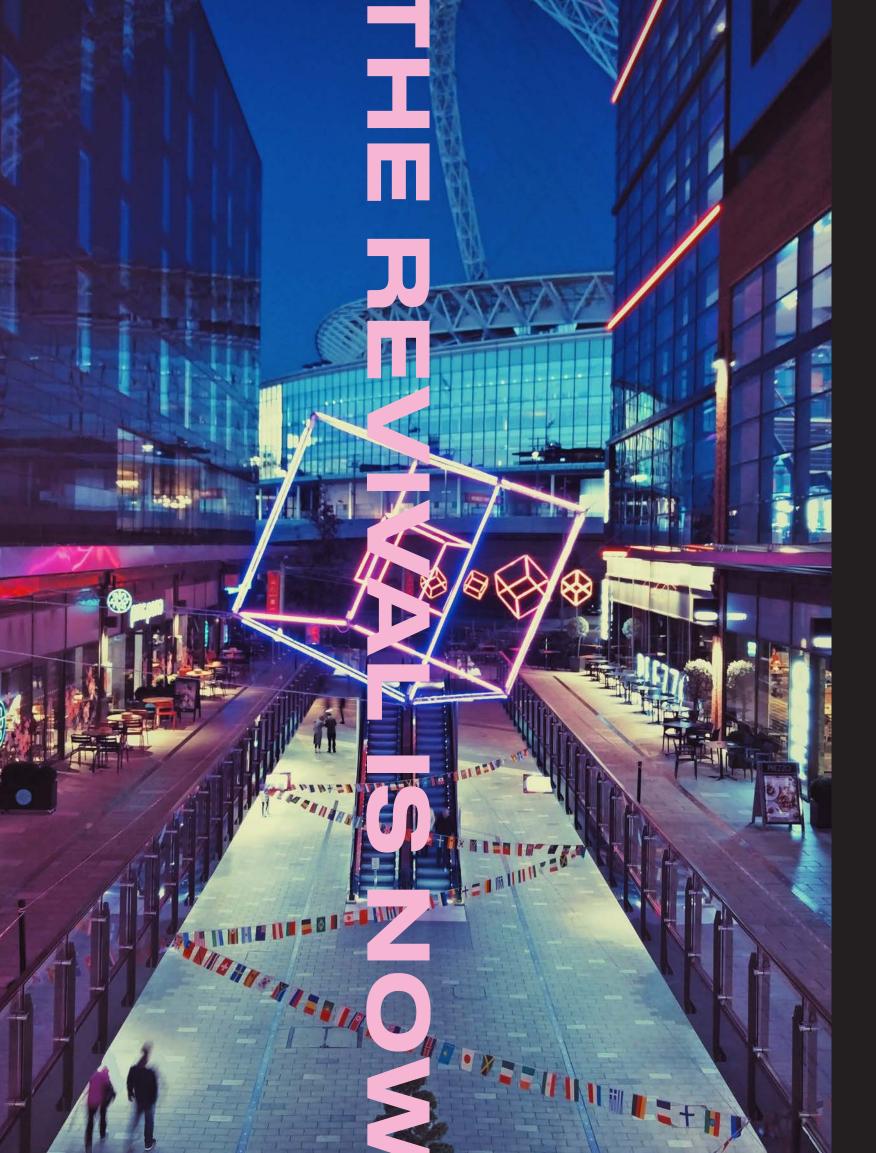


9





BEWIVAL NOWTHEREVIVA IS NOW T REVIVAL IS NOW THEREVIVALI NOWTHE BEVIVAL ISNOWTHE REVIVALISINO THEREVIVALISNO



The continued investment in innovation and invention in the last decade has seen Wembley Park transform itself into London's newest creative home, with endless new and exciting opportunities. The Wembley Park Masterplan is one of the country's largest regeneration projects, securing over £1.7 billion of investment, promising the delivery of over 7,500 new homes and 8,000 new jobs by 2027.

LONDON'S BOROUGH OF CULTURE 2020

15 YEARS OF DELIVERY
£2.5BN + OF INVESTMENT
3.5M SQ FT + OF CONSTRUCTION
7 ACRES OF NEW PARKLAND
7,500 NEW HOMES
10,000 NEW JOBS
1,690 PARKING SPACES
150 TREES PLANTED

YOU LIVE, YOU LOGGERA

EARLY

The Little Learners Nursery - 🏌 14 mins walk
United Reformed Church, East Lane, Wembley HA9 7NN

Bright Horizons Nursery - ★ 17 mins walk 95 Hirst Cres, Wembley HA9 7HH

PRIMARY

Chalkhill Primary School - 13 mins walk Barnhill Rd, Wembley HA9 9YP

Elsey Primary School - 🛧 20 mins walk Tokyngton Ave, Wembley HA9 6HT

SECONDARY

Michaela Community School - 1/2 5 mins walk North End Road, Wembley HA9 0UU

Ark Academy - 1 6 mins walk

Bridge Rd, Wembley HA9 9JP

Lycée International de Londres - 🏃 12 mins walk 54 Forty Ln, Wembley HA9 9LY

FURTHER

University Campus of Football Business - 🏌 11 mins walk Stadium, Wembley Park, Wembley HA9 0WS

London School of Science & Technology - 🕏 20 mins walk 401-403 High Rd, London, Wembley HA9 7AB



SPECIFICATION

Apartment Interiors

- Enhanced security flat entrance door PAS 24 compliant, with 3D Grey finish
- Moulded internal doors painted smooth white
- Engineered oak flooring throughout living spaces, halls and some bedrooms
- Walls painted in contemporary colours
- Joinery with eggshell finish
- Stainless steel switches and sockets
- Built-in wardrobes
- Double glazed windows and balcony doors

Kitchen

- Super matt dark grey handless kitchen units
- Undercabinet lighting to kitchen wall units
- Silestone white Quartz worktop
- White Quartz splashback
- Stainless steel kitchen sink with polished chrome mixer tap
- Fully integrated Bosch appliances:
- Integrated electric oven
- Integrated fridge freezer
- Washer dryer
- Induction hob
- Extractor
- Integrated Bosch dishwasher to flats on 3rd and 4th floors

Shower Room / Bathroom

- Saloni tiled floors and walls with feature Saloni textured wall tiles
- Luxury stone resin basins
- White wall-hung Starck wc with chrome fittings
- Stainless steel flat panel heated electric towel rail
- Chrome wall mounted shower fittings
- Glass shower screen
- Shaver socket
- Underfloor heating in bathrooms / shower rooms to flats on 3rd and 4th floors

Communal Areas

- Enhanced security front door PAS 24 compliant
- Anti-fishing letter boxes in main lobby
- High-quality ware resilient carpet
- Anti-slip nosings to stairs
- Smoke detection, ventilation system and fire alarm system
- Emergency lighting
- Lift servicing all floors
- Secure bike store
- Secure bin store
- Communal roof terrace

Electrics

- Colour video entryphone system
- Data / Telephone / TV / USB points
- Smoke detection and sounder
- LED energy efficient downlights and pendants within all areas / rooms

Heating

- Electric heating and electric hot water cylinders with MVHR system to Ground, 1st and 2nd floor apartments
- Radiator space heating and comfort cooling air-source heat pumps and MVHR system to 3rd and 4th floor apartments

General

- Flat sprinkler system
- 10 year structural warranty

CAMROSE

LONDON



About the Developer

At CAMROSE we see and build differently. Fusing decades of property development experience with an ever-innovative outlook, our passion is to deliver distinct, modern and well-built living spaces which change the way people experience home.

Every space we build tells its own story and offers its own feeling, driven by both our appetite for individuality and dynamically shaping environments. With each new project, we apply a fresh understanding of the places where we build and the people that live there, crafting beautiful and inspiring living spaces with their own unique personality.

#ITSALLHERE

Design by **WEARECAPRI.COM**

These particulars are intended only as a guide and are not to be taken as forming any part of a resulting contract, nor to be relied upon as statements or representations of fact. Whilst every care has been taken in their preparation for accuracy, this cannot be guaranteed and precise details may vary. All information and elements within are indicative, not to scale and for guidance only, including: descriptions, travel times, photographs, layouts, illustrative maps, plans, measurements and dimensions. Images of the property are computer generated and some elements portrayed are subject to planning.

