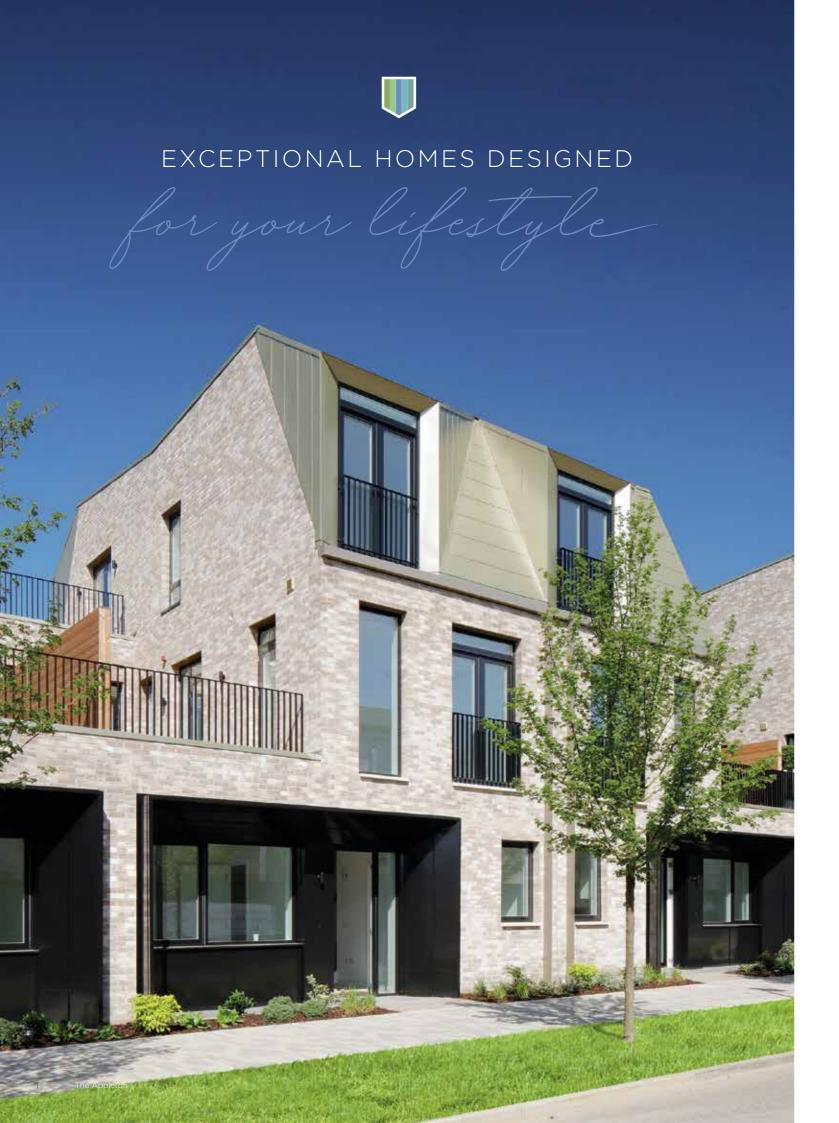


ATHENA

Anew way of life



ATHENA OFFERS AN
EXCEPTIONAL LIFESTYLE,
WITH A BEAUTIFUL
COLLECTION OF
CONTEMPORARY HOMES
SUPERBLY LOCATED IN THE
HEART OF KNIGHTS PARK.






Attractive tree-lined streets welcome you to this flourishing community, while the striking architecture, high quality materials and carefully crafted features make a stunning first impression.

The 3 and 4 bedroom homes come in a versatile mix of styles and layouts, all with their own private outdoor space – perfect for unwinding outside or socialising with friends and neighbours. Cleverly designed and highly energy efficient, they offer the best in modern living in a convivial and welcoming neighbourhood.












SUPERB QUALITY

in every detail





KITCHEN

- Matt finish kitchen units with soft close to doors and drawers
- Quartz worktops and matching upstands
- Siemens induction hob with glass splashback where applicable
- Siemens integrated single oven
- Siemens integrated combi oven/microwave
- Siemens integrated warming drawer
- Bosch integrated fridge and freezer (or fridge/freezer dependent on layout)
- Integrated wine cooler
- Bosch integrated dishwasher
- Cooker hood integrated or ceiling hood as applicable
- Blanco stainless steel undermounted sink with contemporary Blanco mixer tap
- LED feature lighting to wall units

UTILITY ROOM

- Units and worktops to complement kitchen
- Blanco stainless steel undermounted sink with Blanco mixer tap
- Bosch washing machine and condenser dryer (or washer/ dryer if no utility)

MASTER EN-SUITE

- Duravit sanitary ware
- Hansgrohe taps and showers
- Mirrored cabinet with LED lighting* and matching vanity tops
- Low profile shower tray with glass shower screen
- Recessed shower shelf
- Bath with panel to match vanity tops and LED lighting where shown on plans
- Large format wall and floor tiles
- Heated chrome towel rails

BATHROOM AND SECONDARY EN-SUITES

- Duravit sanitary ware
- Hansgrohe taps and showers
- Bath with shower over and glass screen to bathroom (or separate shower enclosure dependent on layout)
- Low profile shower tray with glass shower screen to en-suites
- Wood effect vanity tops
- Framed mirror* with matching bath panel to bathroom, both featuring discreet LED lighting
- Large format wall and floor tiles
- Heated chrome towel rails

DECORATIVE FINISHES

- Contemporary white painted timber staircase
- White painted flush internal doors with contemporary brushed stainless steel ironmongery
- Built in wardrobe with fully lined interior and LED light recessed into shelf to master and second bedrooms where shown on floor plans
- Square cut skirting and architrave painted white
- Walls painted in white emulsion
- Smooth ceilings in white emulsion

FLOOR FINISHES

- Engineered wood flooring to ground floor and first floor living rooms
- Carpet to stairs, landings and bedrooms
- Large format tiles to bathroom and en-suites

3

^{*}Excludes secondary en-suites and where layouts allow. Kitchen and Utility room designs and layouts vary; please speak to our Sales Executives for further information.







DOORS AND WINDOWS

- Aluminium clad or glazed front door with multipoint locking system
- High efficiency triple glazed aluminium/timber composite windows and doors, finished white inside
- Roof lights, where shown on floor plans are finished white internally and grey externally
- Electrically controlled sectional garage door where applicable

HEATING AND WATER

- Underfloor heating throughout
- Heated chrome towel rails to bathroom and en-suites
- Heating and hot water via district heating, metered to each property
- Mechanical ventilation and heat recovery

ELECTRICAL

- Downlights to selected locations including kitchen, bathroom, en-suites, WC and utility room
- Pendant fittings to selected locations including entrance hall, living room and all bedrooms
- LED feature lighting to wall units in kitchen
- Brushed stainless steel electrical switches and sockets throughout, some sockets with integrated USB port
- Shaver sockets to bathroom and en-suites
- TV, BT and data points to selected locations
- Wiring for customer's own connection to super-fast broadband, up to 100MB**
- Pre-wired for customer's own SkyQ connection
- External lighting to front and rear of property

- Light and power to garages where applicable
- Hard-wired smoke and heat detectors
- Spur for customer's own installation of security alarm panel
- Solar photovoltaic panels

EXTERNAL FINISHES

- Landscaping to front garden where applicable
- Turf and paved patio to rear garden or paved courtyard garden
- Paving or decking to balconies and terraces
- Timber or brick divisional and boundary fencing
- External tap and power socket

WARRANTY

• 10 year NHBC warranty

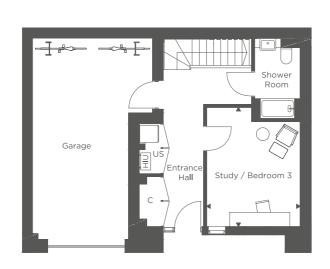
Facilities shared between the homes at Knights Park and the wider Eddington neighbourhood, such as cycling and foot paths, landscaping, street lighting, waste and recycling facilities, swales and attenuation ponds, any non-adopted private roads, plus the energy centre and any treatment plants, will all be looked after and maintained by a dedicated estate management company. An estate charge will be payable by every homeowner for these services.

We are unable to accommodate any individual changes, additions or amendments to the specification, layout or plans to any individual home. Please note that it may not be possible to obtain the products as referred to in the specification; in such cases a similar alternative will be provided. Hill reserve the right to make these changes as required.

 $^{{\}tt **Broadband\,speed\,information\,provided\,by\,BT/Virgin}.$



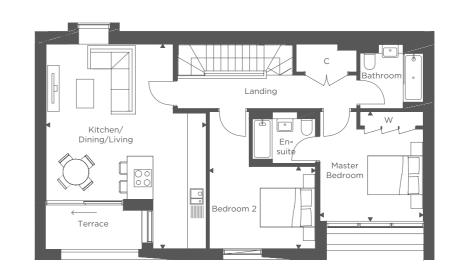
3 BEDROOM TERRACE PLOTS 35*, 36 & 37

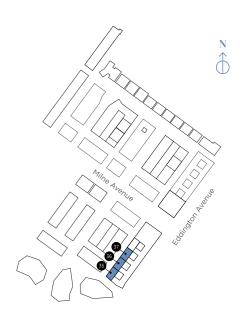




Study/Bedroom 3	3.25m x 4.15m	10'8" x 13'7"





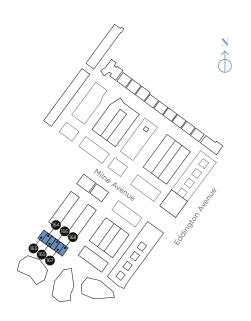


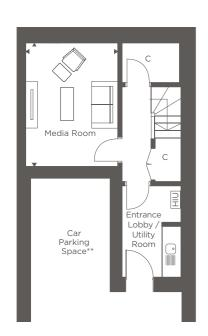
TOC		OOR)
73 1	Γ	\circ	

Kitchen/Dining/Living	5.55m x 7.10m	18'3" x 23'4"
Master Bedroom	3.65m x 3.80m	12'0" x 12'6"
Bedroom 2	3.65m x 2.85m	12'0" x 9'4"

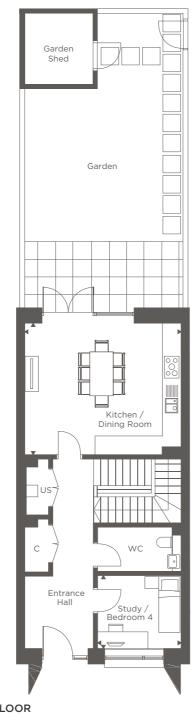


4 BEDROOM TERRACE PLOTS 163*, 164, 165, 166, 167 & 168*





LOWER GROUND FLOOR		
Media Room	3.15m x 4.20m	10'4" x 13'9



GROUND FLOOR Kitchen/Dining Room 4.50m x 5.35m 14'9" x 17'7" Study/Bedroom 4 2.50m x 2.85m 8'2" x 9'4"





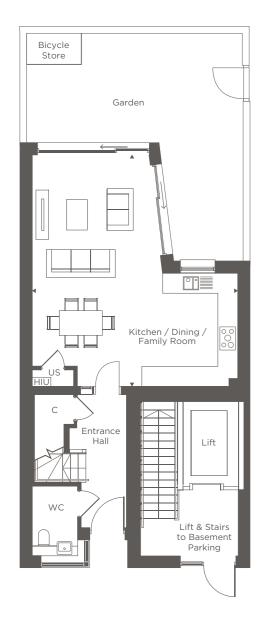
FIRST FLOOR		
Living Room	4.15m x 5.35m	13'7" x 17'7"
Bedroom 3	3.20m x 4.50m	10'6" x 14'9"

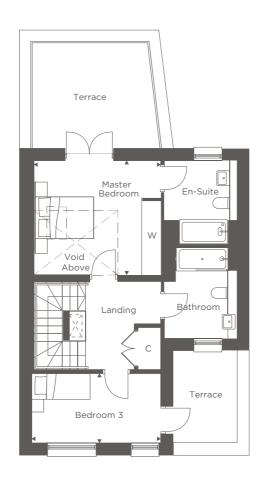


SECOND FLOOR		
Master Bedroom	3.55m x 3.80m	11'8" x 12'6"
Bedroom 2	3.45m x 3.55m	11'4" x 11'8"



3 BEDROOM END OF TERRACE PLOTS 169 & 175[†]





GROUND FLOOR

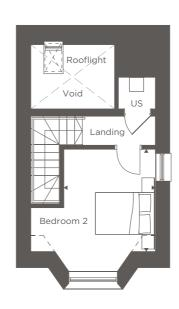
Kitchen/Dining/Family Room 6.65m x 7.50m 21'10" x 24'7"

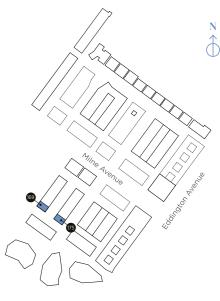
IRST FLOOR	
1aster Bedroom	3.65m x 4.15m

12'0" x 13'7"

2.25m x 4.15m 7'5" x 13'7"







SECOND FLOOR

D = alue = u= 0	2.05 7.70	0'0" 10'10"
Bedroom 2	2.95m x 3.30m	98 X 10 10

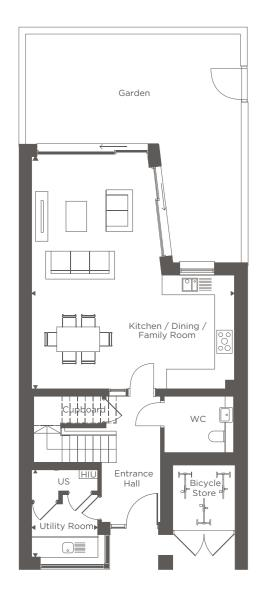
† Denotes handed to floorplan shown. Window variations apply to some plots - see Sales Consultant for details.

Bedroom 3

US = Utilities Store HIU = Heat Interface Unit W = Wardrobe C = Cupboard Z = Rooflight ----- = Reduced ceiling height



3 BEDROOM TERRACE PLOTS 170, 171, 172, 173, 174*, 176⁺, 177⁺, 178⁺, 179⁺ & 180^{*}



Kitchen/Dining/Family Room 6.55m x 7.50m 21'6" x 24'7"

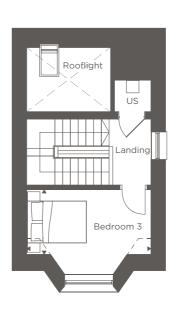


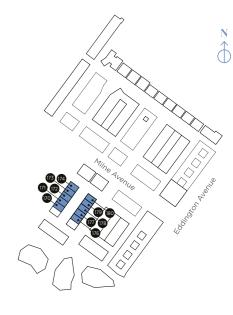
Terrace
rendec
Master Bedroom En-Suite
W U
Bathroom
Landing
Terrace
Bedroom 2

FIRST	FLOOR	

Master Bedroom	3.65m x 4.40m	12'0" x 14'5"
Bedroom 2	2.80m x 4.15m	9'2" x 13'7"







SECOND FLOOR

Bedroom 3	2.10m x 4.00m	6'11" x 13'1"

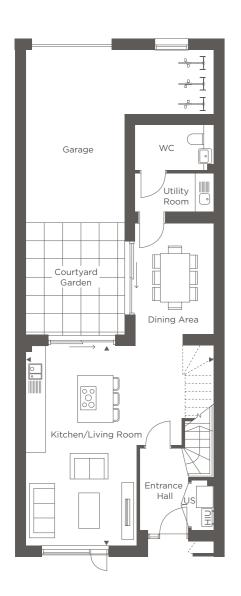
* Denotes end of terrace house. † Denotes handed to floorplan shown. Window variations apply to some plots - see Sales Consultant for details.

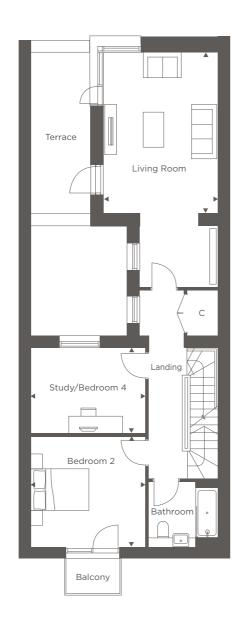
US = Utilities Store HIU = Heat Interface Unit W = Wardrobe C = Cupboard Z = Rooflight ----- = Reduced ceiling height

GROUND FLOOR



4 BEDROOM TERRACE PLOTS 200*, 201, 202, 203 & 204





GROUND FLOOR

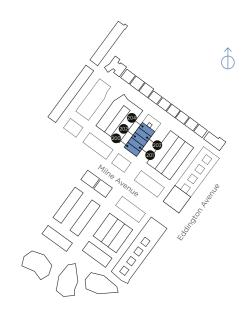
Kitchen/Living Room	6.30m x 6.70m	20'7" x 22'0"
Dining Area	2.60m x 3.70m	8'5" x 12'1"

FIRST FLOOR

Living Room	3.80m x 5.40m	12'5" x 17'7"
Study/Bedroom 4	2.90m x 3.90m	9'5" x 12'8"
Bedroom 2	3.70m x 3.90m	12'1" x 12'8"





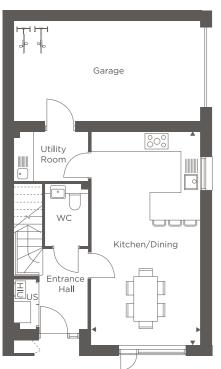


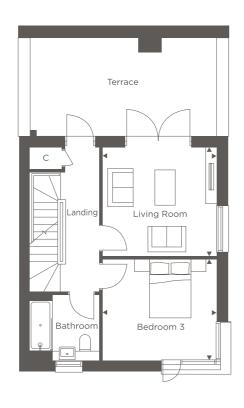
SECOND FLOOR

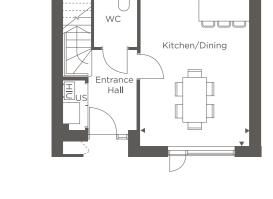
Master Bedroom	3.50m x 5.10m	11'5" x 16'7"
Bedroom 3	3.10m x 3.90m	10'2" x 12'8"



3 BEDROOM END OF TERRACE PLOT 205



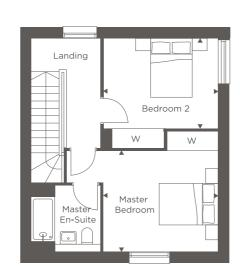


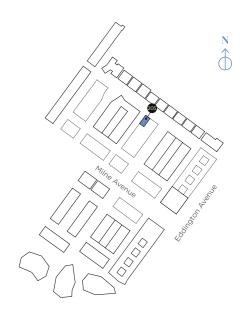


GROUND FLOOR		
Kitchen/Dining	3.50m x 7.20m	11'5" x 23'6"

FIRST FLOOR		
Living Room	3.70m x 3.80m	12'1" x 12'5"
Bedroom 3	3.40m x 3.80m	11'2" x 12'5"



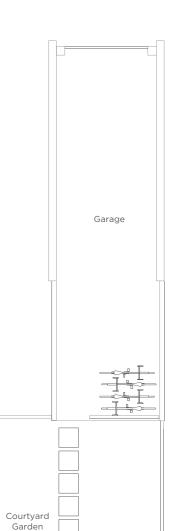




SECOND FLOOR

Master Bedroom	3.40m x 3.80m	11'2" x 12'5"
Bedroom 2	3.00m x 3.80m	9'8" x 12'5"

US = Utilities Store HIU = Heat Interface Unit W = Wardrobe C = Cupboard





4 BEDROOM TERRACE PLOTS 44, 45, 46, 47, 48, 49*, 62, 63,64 & 65*



Kitchen/Dining/Living 3.70m x 10.90m 12'1" x 35'10"

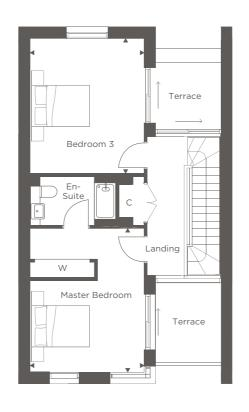


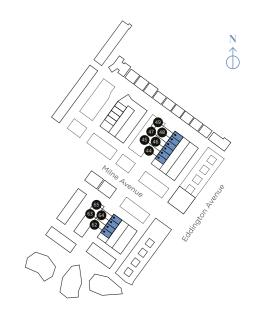
FIRST FLOOR

Bedroom 2	3.70m x 5.40m	12'1" x 17'9"
Bedroom 4	2.90m x 6.20m	9'6" x 20'4"
Study	2.20m x 2.35m	7'3" x 7'9"

* Denotes end of terrace house. Window variations apply to some plots - see Sales Consultant for details.







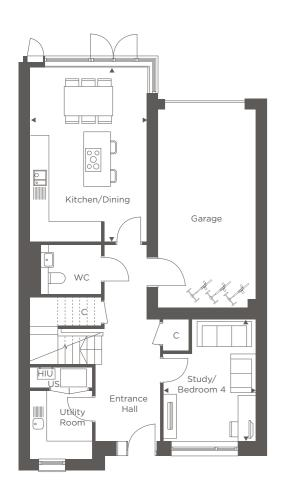
SECOND FLOOR

Master Bedroom	3.70m x 4.70m	12'1" x 15'5'
Bedroom 3	3.70m x 4.40m	12'1" x 14'5'





4 BEDROOM TERRACE 53*, 55, 57*+ & 59+

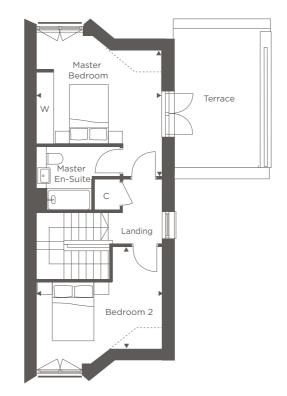


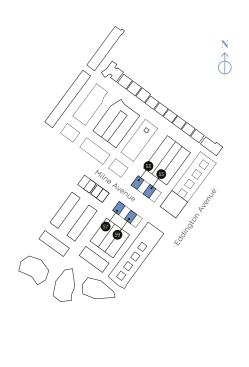


GROUND FLOOR		
Kitchen/Dining	3.95m x 5.85m	13'0" x 19'2"
Study/Bedroom 4	3.15m x 4.10m	10'4" x 13'4"

FIRST FLOOR		
Living Room	4.60m x 7.65m	15'1" x 25'1"
Bedroom 3	3.00m x 4.40m	9'8" x 14'4"







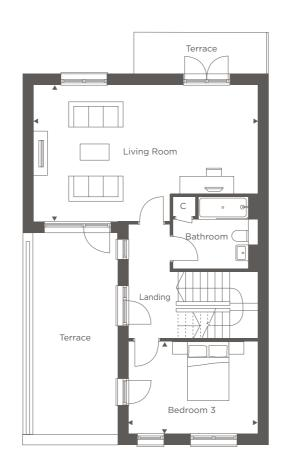
SECOND	
SECOND	FLOOR

	4"
Bedroom 2 3.55m x 4.20m 11'6" x 13'9	9"



4 BEDROOM TERRACE 54, 56*, 58† & 60*†

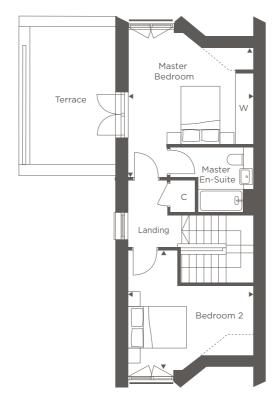


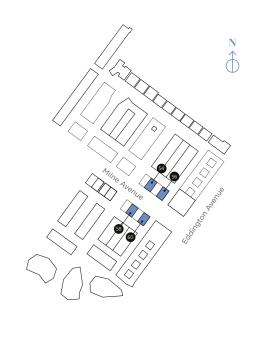


GROUND FLOOR		
Kitchen/Dining	3.95m x 5.85m	13'0" x 19'2"
Study/Bedroom 4	3.15m x 4.10m	10'4" x 13'4"

FIRST FLOOR		
Living Room	4.60m x 7.65m	15'1" x 25'1"
Bedroom 3	3.00m x 4.40m	9'8" x 14'4"



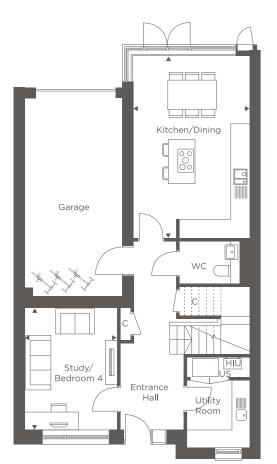


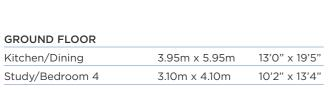


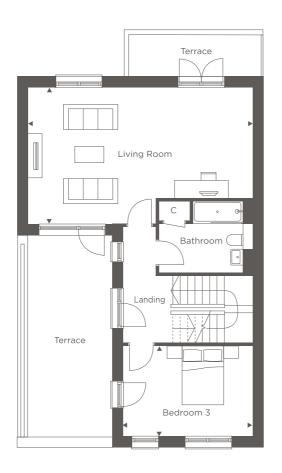
Master Bedroom	4.30m x 5.05m	14'1" x 16'5"
Bedroom 2	4.20m x 4.30m	13'9" x 14'1"



4 BEDROOM TERRACE 181* & 183



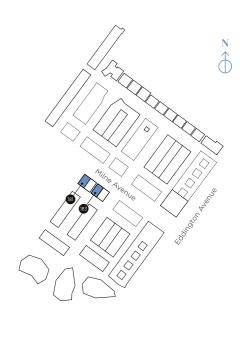




FIRST FLOOR		
Living Room	4.60m x 7.60m	15'1" x 24'9"
Bedroom 3	3.00m x 4.40m	9'8" x 14'4"







|--|

Master Bedroom	3.90m x 4.20m	12'8" x 13'8"
Bedroom 2	3.00m x 4.20m	9'8" x 13'8"



4 BEDROOM TERRACE PLOTS 182 & 184*

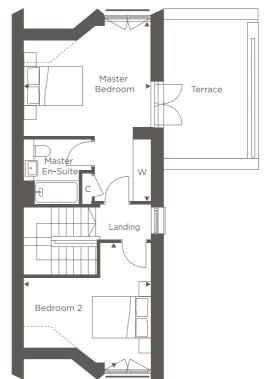


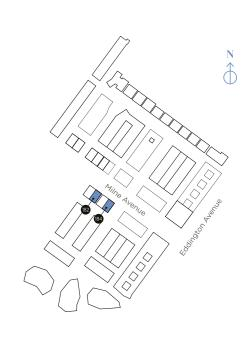


GROUND FLOOR		
Kitchen/Dining	3.95m x 5.95m	13'0" x 19'5"
Study/Bedroom 4	3.10m x 4.10m	10'2" x 13'4"

FIRST FLOOR		
Living Room	4.60m x 7.60m	15'1" x 24'9"
Bedroom 3	3.00m x 4.40m	9'8" x 14'4"





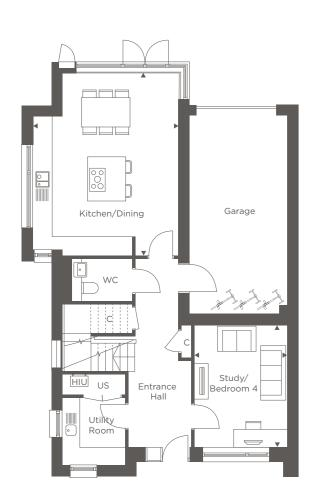


SECOND	FLOOR

Master Bedroom	4.20m x 6.00m	13'8" x 19'7"
Bedroom 2	4.20m x 4.20m	13'8" x 13'8"



4 BEDROOM SEMI-DETACHED 185





GROUND FLOOR		
Kitchen/Dining	4.95m x 6.20m	16'2" x 19'7"
Study/Bedroom 4	3.15m x 4.10m	10'4" x 13'4"

FIRST FLOOR		
Living Room	4.60m x 7.65m	15'1" x 25'1"
Bedroom 3	3.00m x 4.40m	9'8" x 14'4"







SECOND	FLOOR
SECOND	LOOK

Master Bedroom	4.20m x 5.45m	13'9" x 17'8"
Bedroom 2	3.55m x 4.20m	11'6" x 13'9"

US = Utilities Store HIU = Heat Interface Unit W = Wardrobe C = Cupboard = Reduced ceiling height

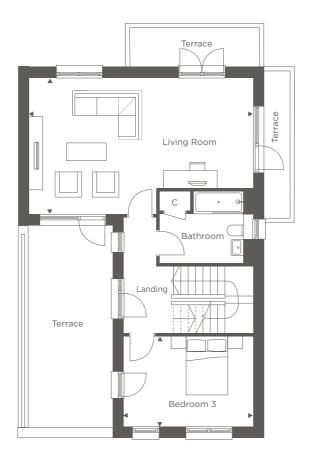
29



4 BEDROOM SEMI-DETACHED 186



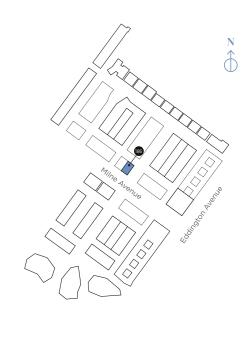
SROUND FLOOR		
Kitchen/Dining	4.95m x 6.20m	16'2" x 19'7"
Study/Bedroom 4	3.15m x 4.10m	10'4" x 13'4"



4.60m x 7.65m	15'1" x 25'1"
3.00m x 4.40m	9'8" x 14'4"







SECOND	FLOOR
SECOND	LOOK

Master Bedroom	4.20m x 6.25m	13'9" x 20'5"
Bedroom 2	4.20m x 4.25m	13'9" x 13'9"

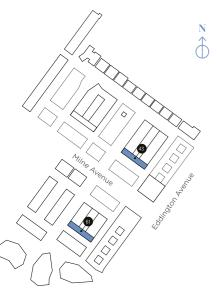
US = Utilities Store | HIU = Heat Interface Unit | W = Wardrobe | C = Cupboard | = Reduced ceiling height

31

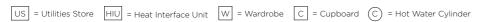


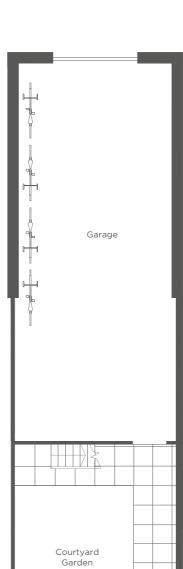
4 BEDROOM END OF TERRACE PLOTS 43 & 61

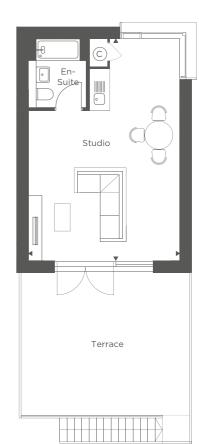




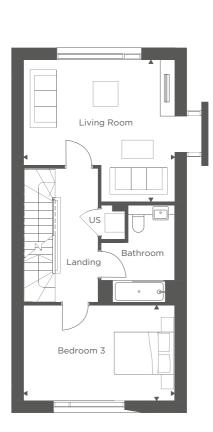
GROUND FLOOR		
Kitchen/Dining	4.85m x 5.00m	15'11" x 16'5"
Study/Bedroom 4	2.45m x 3.90m	8'0" x 12'10"
FIRST FLOOR		
Living Room	4.50m x 4.85m	14'9" x 15'11"
Bedroom 3	3.00m x 4.85m	9'10" x 15'11"
Studio	4.85m x 7.10m	15'11'' x 23'4"
SECOND FLOOR		
Master Bedroom	3.35m x 4.85m	11'0" x 15'11"
Bedroom 2	3.00m x 4.85m	9'10" x 15'11"

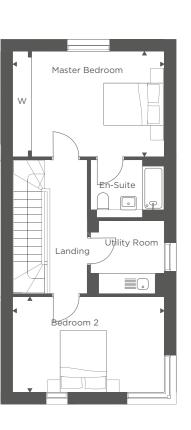






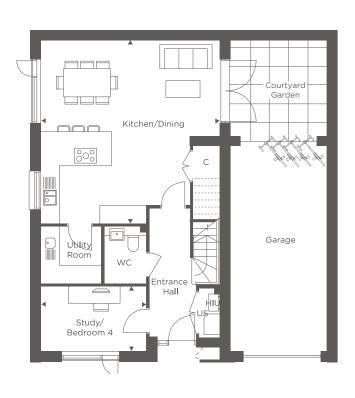


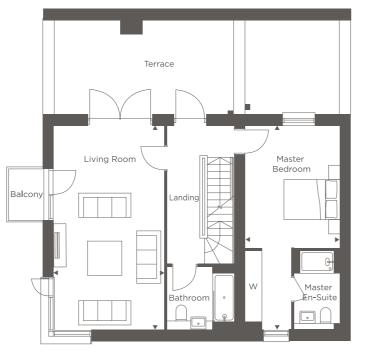






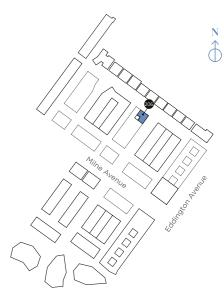
4 BEDROOM END OF TERRACE PLOT 206











GROUND FLOOR

Kitchen/Dining	6.40m x 6.30m	21'0" x 20'7"
Study/Bedroom 4	2.20m x 3.70m	7'2" x 12'1"

FIRST FLOOR

Living	7.20m x 3.90m	23'6" x 12'8"
Master Bedroom	7.20m x 3.30m	23'6" x 10'8"

SECOND FLOOR

Bedroom 2	3.80m x 3.90m	12'5" x 12'8"
Bedroom 3	3.30m x 3.90m	10'8" x 12'8"

US = Utilities Store HIU = Heat Interface Unit W = Wardrobe C = Cupboard



