

CHARACTER DETACHED BUNGALOW

independent estate agents


THREE BEDROOMS

- **LOG BURNER**
- **WOODLAND VIEWS**

58A Woodmancote, Dursley, GL11 4AQ


Asking Price Of £425,000

EPC Rating '59'





Kendi, 58A Woodmancote, Dursley, GL11 4AQ



Property Description

POSITION

Frowens are pleased to bring to the market this extremely well presented extended detached three bedroomed bungalow. Village location. Delightful views. Large rooms. Big garage plus lots of on drive parking. Quality fittings. Lots of extras.

RECESSED PORCH

Double glazed front door and side screen.

SPACIOUS ENTRANCE HALL

Store cupboard, radiator, luxury vinyl plank flooring, trap access (loft ladder) to large part boarded loft room, stairs to first floor, doors to:-

LOUNGE

11' 11" x 10' 2" (3.63m x 3.1m) Multi fuel stove in feature fireplace surround, Double glazed window to front, radiator. Intagra $\,$


DININGROOM

11' 3" x 11' (3.43m x 3.35m) Vaulted ceiling with











'Velux' style roof window, double glazed patio doors to rear, luxury vinyl plank flooring; radiator, open entrance to:-

FULLY FITTED KITCHEN

13' 6" x 10' 4 MAX" (4.11m x 3.15m) Excellent rage of fitted base units, wall cupboards and worktops incorporating:- twin Belfast sink (mixer tap), 'Rangemaster' cooker with five ring hob, electric griddle, two double electric ovens and grill, extractor hood, dishwasher, microwave; free standing fridge/freezer; breakfast bar with cupboard under and granite worktop; double glazed window to rear; luxury vinyl plank flooring; kick strip heater; double glazed door to:-

REAR PORCH/UTILITY

Double glazed external door and side screen, Valliant Eco condensing central heating boiler, pluming for washing machine.

BATHROOM

Villeroy & Boch bath with 'Mira sport' electric shower over, was hbasin with cupboard under, W.C. suite, led lighting, led demister mirror with shaver point, large chrome towel radiator, extractor fan, double glazed window (obscure) to rear, extensive wall tiling, luxury vinyl plank flooring.

BEDROOM 2

12' x 11' (3.66m x 3.35m) Double glazed window to front, radiator.

BEDROOM 3

10' x 7' (3.05m x 2.13m) Double glazed window to rear, radiator, open fronted wardrobe cupboard under stairs.

MASTER BEDROOM

16' x 10' 6" (4.88m x 3.2m) Large double glazed dormer window to front, two radiators, open fronted wardrobe storage area with 'Vellux' style window; air conditioning unit, door to:-

EN-SUITE SHOWER ROOM

Concealed cistern with back to wall pan, push button rainfall shower, electric and centrally heated towel rail, natural stone mosaic floor with under floor heating, led lighting, extractor system, round led demister mirror, 'Velux' style roof window.

GARAGE

24' 6" x 10' 7" (7.47m x 3.23m) Remote control electric roller shutter door to front, double glazed patio style doors to rear, ring main circuit and two way lighting led and fluorescent lighting.









PARKING


Extra large block paved driveway provides parking for numerous vehicles.

OUTSIDE

To the rear of the property is a private garden mainly laid to lawns, gravelled seating area, covered area (10' x 8'), flower beds and established shrubs. 2 x 1 gang outdoor sockets, outside taps.

AGENTS NOTE

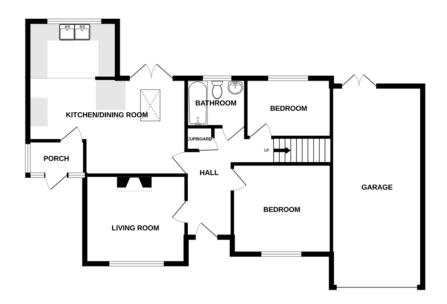
We are informed by the vendors that there is planning approval for further extensions to utility and front porch areas.







GROUND FLOOR 88.7 sq.m. (954 sq.ft.) approx. 1ST FLOOR 22.5 sq.m. (242 sq.ft.) approx.





58A WOODMANCOTE DURSLEY GL11 4AQ.

TOTAL FLOOR AREA: 111.1 sq.m. (1196 sq.ft.) approx.

Whilst every attempt has been made to ensure the accuracy of the floorpian contained here, measurements of doors, windows, crooms and any other tenss are approximate and not responsibility in staken for any error, omission or mis-statement. This plan is for illustrative purposes only and should be used as such by any prospective purchaser. The services, systems and appliances shown have not been tested and no guarantee as to their operability or efficiency can be given.

Made with Metopoix c2023

			Current	Potentia
Very energy efficient	- lower running o	osts		
(92-100) A				
(81-91) B				
(69-80)	C			77
(55-68)	D		59	
(39-54)	[5	3		
(21-38)		F		
(1-20)		G		