

The Derwent • Plot 422



- Contemporary 4-bedroom detached home
- Choice of internal layouts and finishes
- Quiet countryside location with excellent transport links
- High-quality kitchen fixtures and fittings as standard with; integrated oven, hob, extractor fan, fridge/freezer, dishwasher and combined washer/dryer
- Vent Axia Mechanical Ventilation Heat Recovery (MVHR) system

- Mitsubishi air source heat pump
- Downstairs W.C
- Optional utility room or study
- Jack and Jill ensuite to master and second bedrooms
- Family bathroom
- Parking for 2 cars
- Turfed garden with paved patio area
- 10-year structural warranty

Please note: Computer generated images are for illustrative purposes and are designed to provide a visual guide of our new home designs. Actual surroundings may differ to the images.



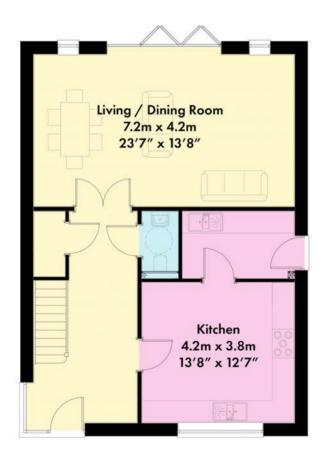


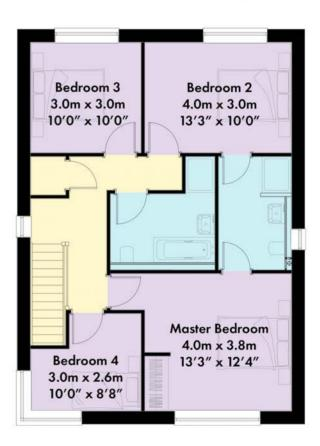
The Derwent • Option A

Four Bedroom Detached Home

Approx gross internal area 1610 sq ft / 149.6 sq m

PLOT 422





Ground Floor

First Floor

Please note: Kitchen layout is subject to final kitchen design. Computer generated images are for illustrative purposes and are designed to provide a visual guide of our new home designs. Actual surroundings may differ to the images.

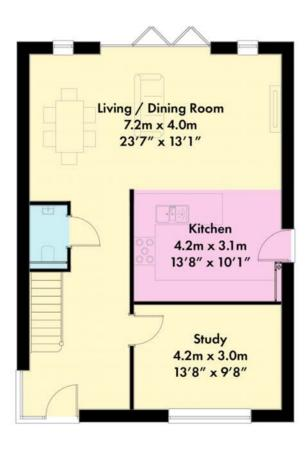
New-build homes built with quality as standard, by people you can trust.

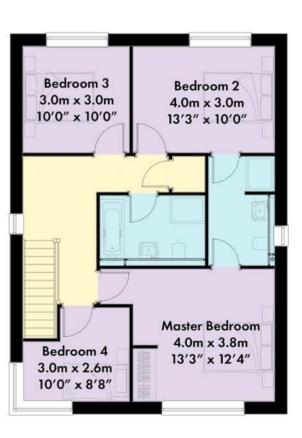
The Derwent • Option B

Four Bedroom Detached Home

Approx gross internal area 1610 sq ft / 149.6 sq m

PLOT 422





Ground Floor

First Floor

Please note: Kitchen layout is subject to final kitchen design. Computer generated images are for illustrative purposes and are designed to provide a visual guide of our new home designs. Actual surroundings may differ to the images.

New-build homes built with quality as standard, by people you can trust.



The Derwent

Four Bedroom Detached Home

Approx gross internal area 1610 sq ft / 149.6 sq m

PLOT 422



Kitchen



Living Room



Master Bedroom

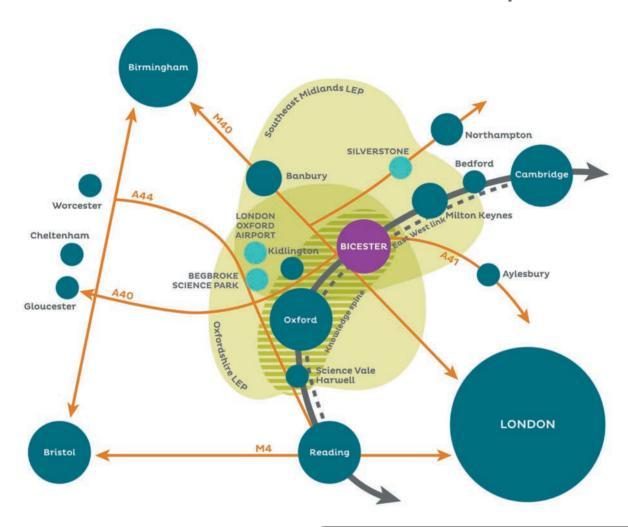


Family Bathroom

Please note: Kitchen layout is subject to final kitchen design. Computer generated images are for illustrative purposes and are designed to provide a visual guide of our new home designs. Actual surroundings may differ to the images.



An unbeatable location with excellent transport links.



CONNECTIVITY/TRANSPORT

- Local Park and Ride routes direct to Bicester and Oxford.
- Travel to London by train in under an hour.
- Travel to Oxford by train or bus.
- Improvement plans for roads to reduce town centre congestion and residential areas.

• Junction 9 M40 - 3.3 miles / 5 mins
• Oxford - 15 miles / 25 mins
• Birmingham - 1 hr 6 mins
Bus
• Bicester - 5 mins
• Oxford - 40 mins
• Oxford Parkway - 8 mins
• Oxford - 15 mins
• London Marylebone - 47 mins
• Birmingham - 1 hr 6 mins