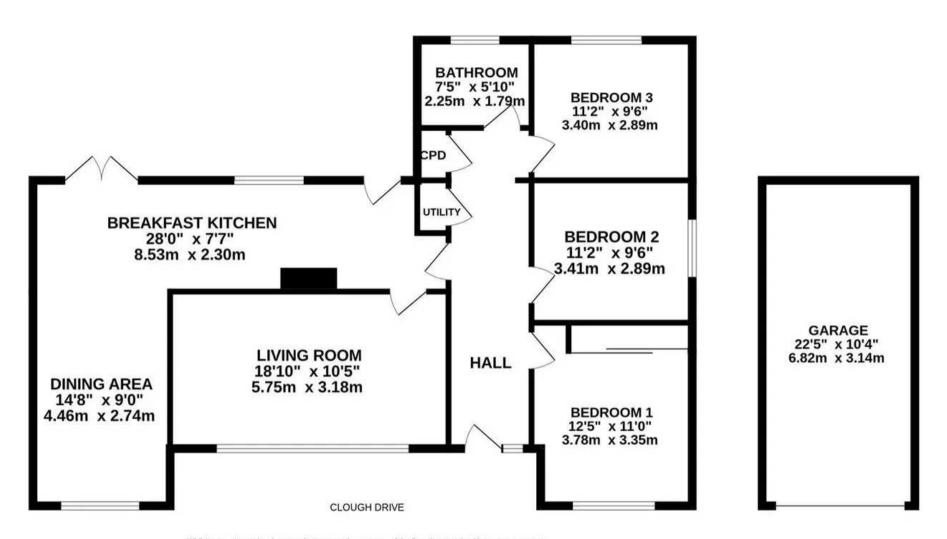


35 Clough Drive, Fenay Bridge


Offers Over **£380,000** 

Huddersfield, HD8 0JJ



Whilst every attempt has been made to ensure the accuracy of the floorplan contained here, measurements of doors, windows, rooms and any other items are approximate and no responsibility is taken for any error, omission or mis-statement. This plan is for illustrative purposes only and should be used as such by any prospective purchaser. The services, systems and appliances shown have not been tested and no guarantee as to their operability or efficiency can be given.

Made with Metropix ©2023



# 35 Clough Drive


Fenay Bridge, Huddersfield

A SUPERBLY APPOINTED, DETACHED, TRUE BUNGALOW, OCCUPYING A GENEROUS ELEVATED PLOT, WITH PANORAMIC VIEWS ACROSS THE VALLEY. FINISHED TO A FANTASTIC SPECIFICATION THROUGHOUT, THE PROPERTY BOASTS OPEN-PLAN DINING-KITCHEN, SPACIOUS LOUNGE AND THREE DOUBLE BEDROOMS. SITUATED IN A QUIET CUL-DESAC SETTING IN FENAY BRIDGE, IN CATCHMENT FOR WELL REGARDED SCHOOLING, CLOSE TO AMENITIES AND IN AN IDEAL POSITION FOR ACCESS TO COMMUTER LINKS.

The property accommodation briefly comprises of entrance hall, spacious lounge (10'08" x 18'09" approx.), open-plan dining-kitchen, three double bedrooms and the house bathroom. Externally there is a tarmacadam driveway leading to the garage and with low maintenance gardens to the front. To the rear is a fabulous space with gravelled, sheltered seating area to the lower tier, a flagged patio area to the middle tier with superb views which leads to the lawn garden which takes full advantage of the open aspect views.

EPC Rating D.
Council Tax Code D.
Tenure Freehold.





# **INTERNAL**

### **ENTRANCE HALL**

22' 8" x 5' 7" (6.91m x 1.70m)

Dimensions: 6.9Im x 1.70m (22'8" x 5'7"). Enter into the property through a double-glazed composite front door with obscure glazed inserts and an adjoining double-glazed window with obscure glass. The entrance hallway features decorative coving to the ceiling, two ceiling light points, a radiator, and a loft hatch providing access to a useful attic space which is well insulated and has lighting in situ. There are doors providing access to three double bedrooms, the open-plan dining kitchen, a utility cupboard, a boiler cupboard, and bathroom.

#### **OPEN-PLAN DINING KITCHEN**

Dimensions: 6.7lm x 8.74m (22'0" x 28'8").


The open-plan dining kitchen room is accessed from the entrance hall via a timber and glazed door, and there is a timber and glazed doors which provides access through to the lounge.

## KITCHEN AREA (7'6" x 28'8")

The kitchen features a wide range of fitted wall and base units with shaker-style cupboard fronts and complementary work surfaces over, which incorporate a one-and-a-half bowl stainless-steel sink and drainer unit with chrome mixer tap. The kitchen is equipped with space and provisions for a five-ring range cooker with stainlesssteel splashback and canopy-style Smeg cooker hood over. There is space for an American-style fridge freezer unit, an integrated should-level combination microwave oven, and a built-in Bosch dishwasher. The kitchen benefits from under-unit lighting, glazed display cabinets and shelving units, soft-closing doors and drawers, and a breakfast peninsula ideal for informal dining. The kitchen benefits from pleasant views towards the property's rear gardens through double-glazed French doors and a bank of double-glazed windows, as well as a composite door with obscure glazed inserts to the rear elevation which provides access to the gardens. There is inset spotlighting to the ceiling, a vertical column radiator, and high-quality hardwood walnut flooring.


# DINING AREA (9'0" x 14'7")

Connect seamlessly to the kitchen, the dining area features a double-glazed picture window to the front elevation which offers fabulous views across the valley. There is decorative coving to the ceilings, inset spotlighting, and a radiator.









#### LOUNGE

The lounge is a generously proportioned, light and airy reception room with a bank of double-glazed windows to the front elevation which offer fabulous, open aspect views across the valley and towards Castle Hill. The room benefits from decorative coving to the ceiling, a central ceiling light point, a radiator, and the focal point of the room is the inset wall-mounted living flame effect Gazco fireplace with decorative natural quarry tiled fireplace.

#### **UTILITY CUPBOARD**

3' 4" x 1' 10" (1.02m x 0.56m)

The utility cupboard features a fitted work surface and has plumbing and provisions for an automatic washing machine. There is fitted shelving in situ, further plug points, and a telephone point.

#### **BOILER CUPBOARD**

The boiler cupboard features a fitted shelving unit and houses the property's combination Worcester Bosch boiler.

#### **BEDROOM ONE**

10' 10" x 12' 3" (3.30m x 3.73m)

Bedroom one is a generously proportioned, light and airy double bedroom with ample space for freestanding furniture. The room features decorative coving to the ceiling, a ceiling light point, a radiator, and a bank of double-glazed windows to the front elevation, which provide the room with a great deal of natural light and offer pleasant open-aspect views.

#### **BEDROOM TWO**


9' 4" x 11' 2" (2.84m x 3.40m)

Bedroom two is a generously proportioned double bedroom with ample space for freestanding furniture. There is a bank of double-glazed windows to the rear elevation with pleasant views across the property's gardens. The room is light and airy and features decorative coving to the ceiling, a radiator, and a central ceiling light point.

#### BEDROOM THREE


10' 10" x 9' 5" (3.30m x 2.87m)

Dimensions: 3.30m x 2.87m (10'10" x 9'5"). Bedroom three is currently utilised as a home office but can accommodate a double bed with ample space for freestanding furniture. There is a bank of double-glazed windows to the side elevation, a radiator, and a ceiling light point.









#### HOUSE BATHROOM

7' 4" x 6' 0" (2.24m x 1.83m)

The house bathroom features a modern three-piece suite which comprises of a broad wash hand basin with cascading waterfall mixer tap set upon a vanity unit which incorporates a low-level w.c. with push-button flush and concealed cistern, and a panelled bath with cascading waterfall mixer tap, thermostatic shower over, separate handheld attachment and glazed shower guard. There is attractive tiled flooring and contrasting tiling to the walls, inset spotlighting to the ceilings, and a double-glazed window with obscure glass to the rear elevation. The bathroom also features an anthracite horizontal ladder-style radiator, an extractor fan, and a mist-free, wall-mounted vanity mirror with LED lighting.

# **EXTERNAL**

#### FRONT GARDEN

Externally to the front, the property features a driveway providing off street parking which leads to the garage. The front garden is low maintenance with well stocked flower and shrub beds and with superb open aspect views across the valley.

#### **REAR GARDEN**

Externally to the rear, the property benefits from a low-maintenance gravel area which is an ideal space for al fresco dining, barbecuing, and entertaining. There are steps which lead to the main garden area with well-stocked flower and shrub beds, and there are external lights and an external tap. The steps then provide access to a middle tier which features a flagged patio area, enjoying the fabulous open-aspect views across the valley and towards Castle Hill. There is a further gravelled area and a hard-standing for a shed. Accessed from the gravelled area is a well-stocked rockery and flower bed, and further steps providing access up to an impressive lawn area. The lawn area boasts mature flower and shrub beds, and there are part-dry stone wall and part-hedge boundaries.

# **GARAGE**

Integral garage with parking space at front.

















#### VIFWING

For an appointment to view, please contact the Kirkburton Office on 01484 603399.

#### **BOUNDARY OWNERSHIP**

The boundary ownerships and tenure of the property have not been checked on the title deeds for any discrepancies or rights of way if any (This is a standard statement on all our brochures due to the Property Misdescription's Act)

#### COPYRIGHT

Unauthorised reproduction prohibited.

#### **FREE VALUATIONS**

If you are thinking of a move then take advantage of our FREE valuation service, telephone our nearest office for a prompt and efficient service.

#### CONSUMER PROTECTION FROM UNFAIR TRADING REGULATIONS 2008

Simon Blyth for themselves and for the vendors or lessors of this property, whose agent they are, have made every effort to ensure the details given have been prepared in accordance with the above act and to the best of our knowledge give a fair and reasonable representation of the property. Please note:

- There is a six inch measurement tolerance or metric equivalent and the measurements given should not be entirely relied upon and purchasers must make their own measurements if ordering carpets, curtains or other equipment.
- 2. None of the main services, i.e. gas, water, electricity, drainage or central heating system (if any) have been tested in any way whatsoever. This also includes appliances which are to be left in situ by the vendors.

PURCHASERS MUST SATISFY THEMSELVES AS TO THE CONDITION AND EFFECTIVENESS OF ANY SUCH APPLIANCES OR SERVICES.

#### FLOOR PLANS NOT TO SCALE - FOR IDENTIFICATION PURPOSES ONLY.

#### **MAILING LIST**

Keep up to date with all our new properties. Let us know your price range, the area and type of home you require by registering on our mailing list.

#### MORTGAGE ADVICE

Simon Blyth Estate Agents understand that getting appropriate mortgage advice is a crucial part of the home buying process. Finding a suitable mortgage has always been something of a daunting experience which is why we would like to introduce you to our independent mortgage advisors. They provide tailored mortgage solutions through a wealth of experience in the mortgage and property market and offer access to the full unrestricted range of products available.

Our advisors are dedicated to providing ongoing guidance and advice throughout the entire house purchase process keeping you, your estate agent and solicitor involved with continual updates on the progress. Once in your new home they will be available for ongoing support to build a long term relationship for your future mortgage planning. Your home may be repossessed if you do not keep up repayments on your mortgage.

For friendly expert advice on your mortgage requirements, or to discuss the potential of making your ideas a reality then please call in or phone for a chat.

#### OFFICE OPENING TIMES

7 DAYS A WEEK

Monday to Friday – 8:45am to 5:30pm

Saturday - 9am to 4:30pm

Sunday - 11am to 4pm



# Simon Blyth Estate Agents

81e North Road, Kirkburton - HD8 ORL

01484 603399

kirkburton@simonblyth.co.uk

www.simonblyth.co.uk/

Wakefield	Huddersfield	Holmfirth	Kirkburton	Penistone	Sheffield	Barnsley	Pontefract	Leeds	Halifax
01924	01484	01484	01484	01226	01143 216	01226	01977	0113	01422
361631	651878	689689	603399	762400	590	731730	800259	4689331	417000