

### GALAHAD APARTMENTS







#### INTRODUCING THE STUNNING

## Galahad apartments

An exquisite collection of 1, 2 and 3 bedroom apartments situated in an outstanding position overlooking historic Winchester. In one of the city's most affluent and desirable locations, Knights Quarter boasts an impressive entrance boulevard, surrounded by magnificent grounds, combining striking architecture, spaciously designed luxurious interiors and access to private courtyard gardens.

NORTH ROYAL TERRACE TOWNHOUSES GALAHAD APARTMENTS STEP TERRACE CENTRAL PEDESTRIAN AND EMERGENCY VEHICLE ACCESS ONLY ACCESS TO BASEMENT PARKING ACCESS TO BASEMENT PARKING LANCELOT APARTMENTS GUINEVERE APARTMENTS BEDIVERE APARTMENTS LANDSCAPED GROUNDS ROMSEY ROAD ENTRANCE 5 - GALAHAD APARTMENTS

Development Plan



6 - KNIGHTS QUARTER

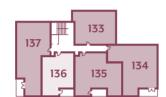
### GALAHAD APARTMENTS

Welcome to the Galahad Apartments. A stunning collection of 1, 2 and 3 bedroom apartments located at the heart of Knights Quarter.

#### GROUND FLOOR

FLOOR 1





FLOOR 2

FLOOR 3


FLOOR 4







1 BEDROOM 2 BEDROOM 3 BEDROOM APARTMENTS APARTMENTS



8 - KNIGHTS QUARTER

GROUND FLOOR · PLOT 131

1 bedroom apartment

GROUND FLOOR · PLOT 132

SINK

DW

HOB

LIVING

DINING AREA

BALCONY







#### ACCOMMODATION

2.94m x 1.14m	9'8" x 3'9"	
2.04 114	01011 71011	
5.25m x 2.85m	17'3" x 9'4"	
2.50m x 2.20m	8'2" × 7'3"	
4.40m x 3.65m	14'5" x 12'0"	
	2.50m x 2.20m 5.25m x 2.85m	



<b>•</b>	•	W	С	U	DW	WM	TD
Measurement Points	Entrance	Fitted Wardrobe	Cupboard	Utility	Dishwasher	Space for Washing Machine	Space for Tumble Dryer

#### ACCOMMODATION

Total Internal Area	49.43 sq m	532 sq f1
Balcony	3.16m x 1.36m	10'4" x 4'6'
Bedroom	3.67m x 3.27m	12'0" x 10'9'
Kitchen / Dining Area	3.75m x 2.81m	12'4" x 9'3'
Living Area	3.51m x 3.09m	11'6" x 10'2'

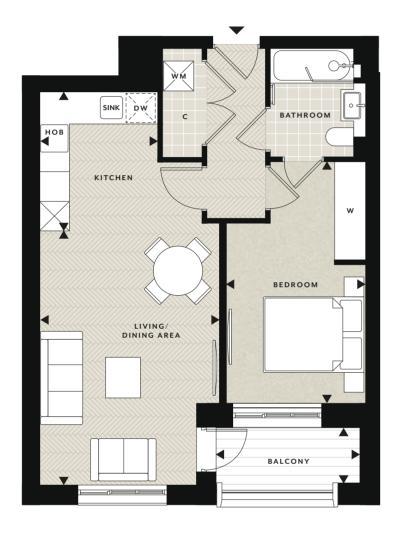


<b>4&gt;</b>	•	W	С	U	DW	WM	TD
Measurement Points	Entrance	Fitted Wardrobe	Cupboard	Utility	Dishwasher	Space for Washing Machine	Space for Tumble Dryer

1ST, 2ND, 3RD FLOORS • PLOTS 136, 141, 145

### 1 bedroom apartment

GROUND FLOOR · PLOT 130









#### ACCOMMODATION

2.94m x 1.14m	9'8" x 3'9"
4.91m x 2.85m	16'1" x 9'4"
2.82m x 2.40m	9'3" x 7'10"
5.17m x 3.65m	17'0" x 12'0"
	2.82m x 2.40m



		1	
Ь			

<b>◆</b> ▶	•	w	С	U	DW	WM	TD
Measurement Points	Entrance	Fitted Wardrobe	Cupboard	Utility	Dishwasher	Space for Washing Machine	Space for Tumble Dryer

ACCOMMODATION

Bedroom

Balcony

Total Internal Area

16'5" x 12'0"

8'2" × 7'3"

17'3" x 8'11"

9'3" x 3'9"

556 sq ft

5.00m x 3.66m

2.49m x 2.20m

5.25m x 2.73m

2.82m x 1.14m

51.64 sq m

GROUND, 1ST, 2ND, 3RD FLOORS • PLOTS 128, 133, 138, 143

### 2 bedroom apartment

GROUND FLOOR · PLOT 129



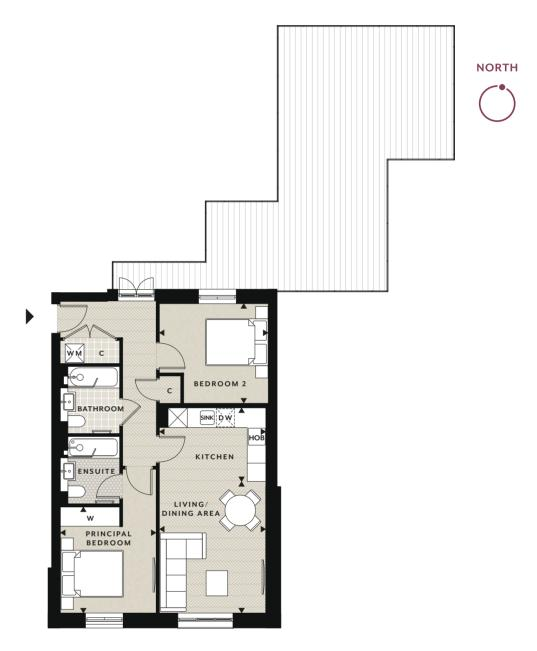
#### ACCOMMODATION

Total Internal Area	58.10 sq m	625 sq ft	
Bedroom 2	3.46m x 2.87m	11'4" × 9'5"	
Principal Bedroom	4.08m x 2.77m	13'5" x 9'1"	
Kitchen	3.06m × 2.20m	10'0" × 7'3"	
Living / Dining Area	3.96m x 3.49m	13'0" x 11'5"	



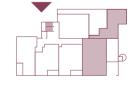
<b>4</b>	•	w	С	U	DW	WM	TD
Measurement Points	Entrance	Fitted Wardrobe	Cupboard	Utility	Dishwasher	Space for Washing Machine	Space for Tumble Dryer





#### ACCOMMODATION

Total Internal Area	69.14 sq m	744 sq ft
Bedroom 2	3.58m x 3.27m	11'9'" x 10'9"
Principal Bedroom	3.49m x 3.14m	11'5" x 10'4"
Kitchen	3.50m x 2.42m	11'6" x 7'11"
Living / Dining Area	4.32m x 3.50m	14'2" x 11'6"



<b>4&gt;</b>	•	W	С	U	DW	WM	TD
Measurement Points	Entrance	Fitted Wardrobe	Cupboard	Utility	Dishwasher	Space for Washing Machine	Space for Tumble Dryer

1ST, 2ND FLOORS • PLOTS 135, 140

### 2 bedroom apartment

1ST, 2ND FLOORS • PLOTS 134, 139



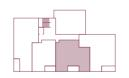






#### ACCOMMODATION

(1.14111	
c1.14m	9'3" x 3'9"
2.75m	12'8" x 9'0"
2.91m	14'6" x 11'11"
2.13m	8'2" x 7'0"
3.64m	16'7" x 11'11"
	3.64m



<b>◆</b>	•	W	С	U	DW	WM	TD
Measurement Points	Entrance	Fitted Wardrobe	Cupboard	Utility	Dishwasher	Space for Washing Machine	Space for Tumble Dryer

#### Floorplans shown for The Galahad Apartments at Knights Quarter are for approximate measurements only. Exact layouts and sizes may vary. All measurements may vary within a tolerance of 5% dimensions are not intended to be used for contact sizes any linear sizes or items of two intended to the used for contact sizes any linear sizes or items of two intended to be used for contact sizes or items of two intended to be used for contact sizes or items of two intended to be used to be used for contact sizes or items of two intended to be used to be us

#### ACCOMMODATION

Total Internal Area	75.23 sq m	810 sq f
Balcony	3.50m x 1.14m	11'6" x 3'9'
Bedroom 2	3.27m x 2.95m	10'9" x 9'8'
Principal Bedroom	3.26m x 2.76m	10'8" x 9'1'
Kitchen / Dining Area	3.72m x 3.01m	12'2" x 9'11'
Living Area	4.58m x 3.24m	15'0" x 10'8



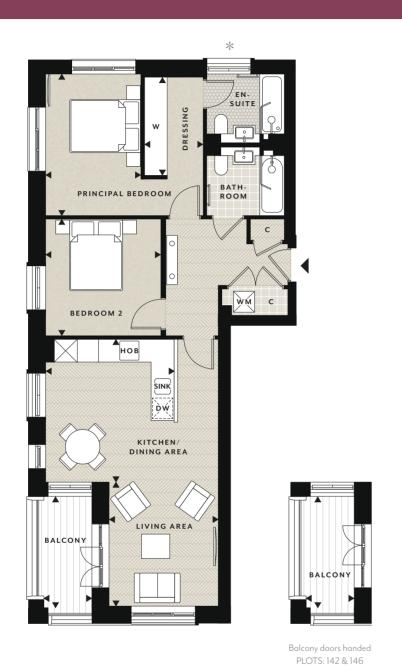
<b>◆▶</b>		W	С	U	DW	WM	TD	
Measurement	Entrance	Fitted	Cupboard	Utility	Dishwasher	Space for	Space for	
Points		Wardrobe				Washing Machine	Tumble Dryer	

Floorplans shown for The Galahad Apartments at Knights Quarter are for approximate measurements only. Exact layouts and sizes may vary. All measurements may vary within a tolerance of 5%. The dimension can be included to be used for consisting applications are income colored for furniture. Floorplans have been strated to be used for consisting applications of the property of the

1ST, 2ND, 3RD FLOORS • PLOTS 137, 142, 146

### 2 bedroom apartment

3RD FLOOR · PLOT 144



NORTH

#### ACCOMMODATION

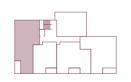
Living Area	3.51m x 3.09m	11'6" x 10'2"
Kitchen / Dining Area	4.05m x 3.64m	13'3" x 11'11"
Principal Bedroom	4.01m x 2.70m	13'2" x 8'10"
Dressing Room	2.79m x 1.67m	9'2" x 5'6"

 Bedroom 2
 3.31m x 3.27m
 10'10" x 10'9"

 Balcony
 3.16m x 1.36m
 10'4" x 4'6"

 Total Internal Area
 80.33 sq m
 865 sq ft

\*Spandrel Panel

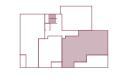




#### ACCOMMODATION

Living Area	6.27m x 3.22m	20'7" x 10'7	
Kitchen / Dining Area	6.40m x 3.42m	21'0" x 11'3'	
Principal Bedroom	3.66m x 3.47m	12'0" x 11'5'	
Dressing Room	2.29m x 1.70m	7'6"×5'7'	

Total Internal Area	98.68 sq m	1062 sq ft	
Terrace	5.97m x 3.16m	19'7" x 10'4"	
Bedroom 2	4.10m x 3.01m	13'5" x 9'11"	



NORTH

<b>◆</b> ▶	•	w	С	U	DW	WM	TD
Measurement	Entrance	Fitted	Cupboard	Utility	Dishwasher	Space for	Space for
Points		Wardrobe				Washing Machine	Tumble Dry

W C U DW WM TD

leasurement Entrance Fitted Cupboard Utility Dishwasher Space for Space for Points Wardrobe

he dimensions are not intended to be used for carpet sizes, applicable circles as plans on a size of the page, as a result this plan may not be at the same scale as plans on other page

4TH FLOOR · PLOT 147



#### ACCOMMODATION


Living Area	5.34m x 5.28m	17'6" x 17'4"
Kitchen / Dining Area	5.74m x 4.09m	18'10" x 13'5"
Principal Bedroom	3.60m x 3.56m	11'10" x 11'8"
Dressing Room	2.29m x 1.70m	7'6" x 5'7"
Bedroom 2	2.87m x 2.75m	9'5" x 9'0"

Total Internal Area	168.29 sq m	1811 sq ft
Terrace	9.97m x 4.06m	32'9" x 13'4"
Study	4.82m x 2.34m	15'10" x 7'8"
Bedroom 3	4.26m x 3.05m	14'0" x 10'0"



<b>◆</b> ▶	•	W	С	U	DW	WM	TD
Measurement Points	Entrance	Fitted Wardrobe	Cupboard	Utility	Dishwasher	Space for Washing Machine	Space for Tumble Dryer






#### GALAHAD SPECIFICATION

### Individually designed kitchen

- Contemporary styled kitchen
- Karonia Mistral Aria work surface with feature tiled splashback
- Siemens Built-in multi-functional fan assisted oven
- Siemens Built-in microwave oven
- Siemens 60cm Induction hob
- Integrated extractor (chimney extractor where hob is within the island unit)
- Siemens Integrated fridge/freezer
- Caple Integrated wine cooler
- Siemens Integrated dishwasher (selected plots)
- Space and plumbing for separate washer/dryer within utility cupboard
- Stainless steel single bowl sink with mixer tap
- LED under wall unit lighting
- Chrome power sockets above worktops

#### PENTHOUSE SPECIFICATION

- Silestone work surface
- Stainless Steel one and a half bowl sink
- Miele Built-in multi-functional fan assisted oven
- Miele Built-in combination microwave oven
- Miele 76cm Induction hob
- Space and plumbing for separate washer/dryer within utility cupboard
- Plots with separate utility rooms incorporate co-ordinating cabinetry with laminated work surface and plumbing for washer/dryer





#### Quality bathrooms


- Contemporary styled bathrooms with white sanitaryware
- Mistral counter tops
- Washbasin with deck mounted taps
- Bespoke cabinetry to all bathrooms with mirror above and feature lighting
- Walk-in shower with fixed head to principal ensuite

- Bath with shower and screen to bathroom
- Bath with shower when separate walk-in/enclosed shower is included within bathroom/ensuite
- WC with dual flush plate, concealed cistern and soft close seat
- Chrome heated towel rail to all bathrooms
- Ceramic wall tiles to selected areas

### Heating, electrical & lighting

- Electric panel radiators with individual thermostat with integrated timer
- Centralized mechanical extract ventilation LED downlights to hall, kitchen/living to kitchen, bathroom and ensuite(s)
- White finished switches and sockets
- Shaver sockets provided to bathroom and ensuite(s)
- area, all bedrooms and bathrooms
- LED pendant lighting to dining area

22 - KNIGHTS QUARTER 23 - GALAHAD APARTMENTS



## Interior finishes

- Two panelled entrance door in wood finish with satin brass handle
- Two panel satin white finished door with brushed nickel or brass finish door furniture
- Full height wardrobes with shaker hinged doors or walk in wardrobe to the principal bedroom (refer to individual apartment drawing)
- Satin paint finish to all internal joinery
- Herringbone laminate wood effect flooring to hall and kitchen/living/dining area
- Tiled floor to bathrooms
- Fitted carpets to all bedrooms

#### PENTHOUSE SPECIFICATION

- Feature tiled floor to entrance hall
- Painted Timber staircase with twisted spindle leading to sun room with glass balustrade to top section entering sun room (where applicable)




## Communal areas

- Video door entry phone system linked from entrance door
- Clear toughened glass finish balustrades with stainless steel handrail and supports from basement to first floor. Metal balustrade and handrail to all other floors
- Communal secure postal boxes located on ground floor
- Tiled entrance hall, with carpeted upper floor, stairs and landings
- Lift to all apartments finished in stainless steel with mirror and tiled floor
- Emergency telephone to lift
- 13 amp single power sockets (for cleaning equipment)
- Lighting controlled by movement sensors
- Mains operated smoke detectors to all floors
- Residents Gymnasium
- Secure cycle storage area
- Communal satellite dish
- External lighting, wall mounted downlights to balconies and terraces
- Landscaped public areas
- Enclosed refuse and additional communal cycle storage
- Landlords external water supply
- Secure basement parking provided for apartments and penthouses
- Infrastructure to support electric car charging
- Concierge Service

# Security and peace of mind

- High security apartment entrance door with multi point locking system
- Video entry phone system to communal entrance via panel in hallway
- Mains fed smoke detector with battery back up, fitted to hall
- 10 Year NHBC Buildmark Scheme
- 2 year Berkeley warranty






## Home entertainment & communications

- TV points to living and all bedrooms
- Wired for Sky Q to living area
- Communal Digital TV aerial/Satellite dish and distribution amplifier provided
- Telephone point to living room
- Cat 6 pre-wired Home Network points provided to living and principal bedroom in two bedroom apartments and some one bed apartments (refer to individual apartment drawings)
- USB Charging Points provided to kitchen and all bedrooms

Computer generated images are indicative only. Your attention is drawn to the fact that in rare circumstances it may not be possible to obtain the exact products or materials referred to in the specification. Berkeley reserves the right to alter, amend or update the specification, which may include changes in the colour, material and/or brand specified. In such cases, a similar alternative will be provided. Berkeley reserves the right to make these changes as required. A number of choices and options are available to personalise your home. Choices and options are subject to timeframes, availability and change.



NIGHTS QUARTER



use less energy over their lifetime, with sustainable travel





Please scan this QR code for more information on how we are **TRANSFORMING TOMORROW** 

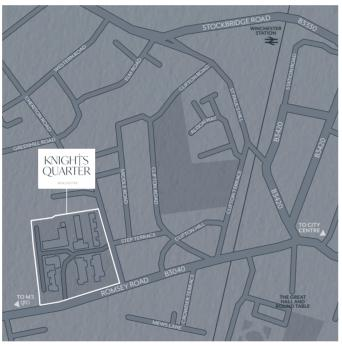


### Get in touch

Sales Suite Open Daily 10am - 5pm Knights Quarter, Romsey Road, Winchester SO22 5DE Telephone: 01962 679000

> knightsquarter.co.uk knightsquarter@berkeleyhomes.co.uk





Maps are not to scale and show approximate locations only. The information in this document is indicative and is intended to act as a guide only as to the finished product. Accordingly, due to Berkeley's policy of continuous improvement, the finished product may vary from the information provided. It may not be possible to provide the exact materials as referred to in the brochure. In such cases a suitable alternative will be provided. Berkeley reserves the right to make these changes as required. These particulars should not be relied upon as statements of fact or representations and applicants must satisfy themselves by inspection or otherwise as to their correctness. This information does not constitute a contract or warranty. The dimensions given on plans are subject to minor variations and are not intended to be used for carpet sizes, applicance sizes or items of furniture. Knights Quarter is a marketing name and will not necessarily form part of the approved postal address. Applicants are advised to contact Berkeley to ascertain the availability of any particular property.







