
0344 800 3965 montmorencypark.co.uk

BROUGHT TO YOU BY









ELMER COURT







PLOT LOCATOR

ELMER COURT











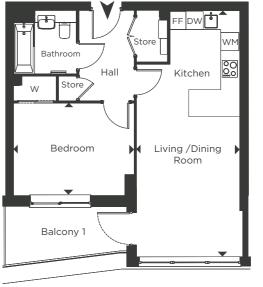




2 bedroom apartments

1 BED ELMER COURT

Plot No's. G07, G12, G17 & G22



Balcony 2 - Variant Balcony on upper floors

Living/Dining/ Kitchen	8.14m x 3.40m	26' 7" x 11' 2"
Bedroom	4.00m x 3.05m	13' 0" x 10' 0"
Total Area	53 m ²	570 ft ²
Balcony 1	4.01m x 1.93m	13' 1" x 6' 4"
Balcony 2	3.70m x 1.70m	12' 2" x 5' 7"

FLOOR	PLOT
4th	G22
3rd	G17
2nd	G12
1st	G07



WM	Washing Machine	
FF	Fridge/Freezer	
DW	Dishwasher	
W	Wardrobe	



DIMENSIONS

Living/Dining/ Kitchen	6.70m x 4.12m	21' 11" x 13' 6"
Bedroom	3.40m x 3.30m	11' 0" x 10' 9"
Total Area	53.7 m ²	578 ft²
Balcony	3.30m x 1.63m	10' 7" x 5' 4"

FLOOR	PLOT	
4th	G20	
3rd	G15	
2nd	G10	
1st	G05	



WM	Washing Machine	
FF	Fridge/Freezer	
DW	Dishwasher	
W	Wardrobe	

1 BED ELMER COURT TYPE 07

Plot No. G02



DIMENSIONS

Living/Dining/ Kitchen	8.14m x 3.71m	26' 7" x 12' 1"
Bedroom	4.40m x 3.70m	14' 3" x 12' 1"
Total Area	61 m ²	656 ft²
Patio	6.54m x 3.15m	21' 5" x 10' 3"

FLOOR PLOT Ground G02



WM Washing Machine
FF Fridge/Freezer
DW Dishwasher
W Wardrobe

Plot No. G03



FLOOR PLOT

Ground G03

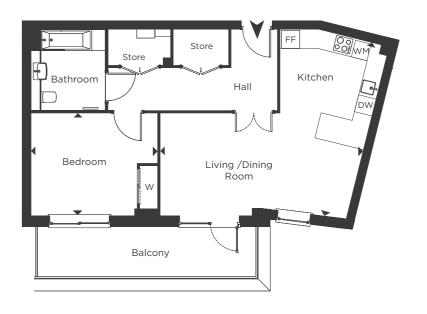
DIMENSIONS

Living/Dining/ Kitchen	8.22m x 3.41m	26' 11" x 11' 2"
Bedroom	4.70m x 3.80m	15' 3" x 12' 5"
Total Area	64.7 m ²	696 ft ²
Patio	6.10m x 3.20m	19' 11" x 10' 4"

WM Washing Machine
FF Fridge/Freezer
DW Dishwasher
W Wardrobe

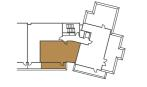
1 BED ELMER COURT

Plot No. G26



Living/Dining/ Kitchen	6.80m x 6.00m	22' 2" x 19' 7"
Bedroom	4.20m x 3.40m	13' 8" x 11' 1"
Total Area	68.4 m²	736 ft²
Balcony	7.30m x 1.73m	23' 10" x 5' 8"

FLOOR	PLOT
5th	G26



WM	Washing Machine
FF	Fridge/Freezer
DW	Dishwasher
W	Wardrobe

2 BED ELMER COURT

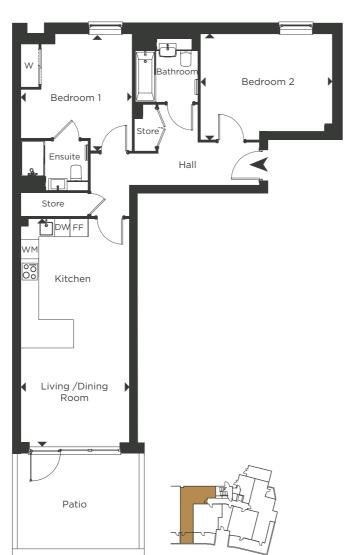
WM Washing Machine

FF Fridge/Freezer

DW Dishwasher

W Wardrobe

Plot No. G04



DIMENSIONS

Living/Dining/ Kitchen	7.40m x 3.60m	24' 2" x 11' 9"
Bedroom 1	3.90m x 3.60m	12' 8" x 11' 10"
Bedroom 2	4.40m x 3.50m	14' 3" x 11' 5"
Total Area	53.7 m ²	578 ft ²
Patio	4.30m x 3.20m	13' 11" x 10' 3"

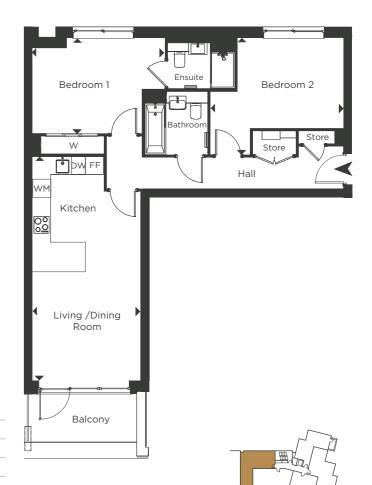
FLOOR PLOT
Ground G04

WM Washing Machine
FF Fridge/Freezer

DW Dishwasher

W Wardrobe

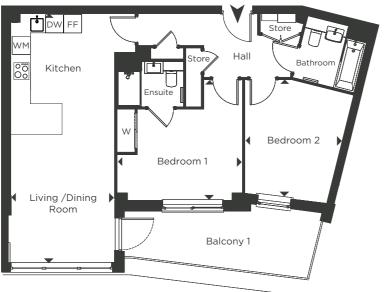
Plot No's. G09, G14, G19, G24 & G27



Living/Dining/ Kitchen	7.40m x 3.60m	24' 1" x 11' 9"
Bedroom 1	4.40m x 3.20m	14' 4" x 10' 4"
Bedroom 2	4.40m x 3.90m	14' 4" x 12' 8"
Total Area	74.2 m ²	798 ft ²
Balcony	3.60m x 1.70m	11' 8" x 5' 6"

FLOOR	PLOT
5th	G27
4th	G24
3rd	G19
2nd	G14
1st	G09
	5th 4th 3rd 2nd

Plot No's. G08, G13, G18 & G23

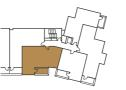


Balcony 2 - Variant Balcony above 1st floor

DIMENSIONS

Living/Dining\ Kitchen	8.20m x 3.40m	26' 11" x 11' 2"
Bedroom 1	4.14m x 4.00m	13' 6" x 13' 0"
Bedroom 2	3.90m x 3.20m	12' 11" x 10' 5"
Total Area	75.5 m ²	812 ft ²
Balcony 1	6.30m x 2.10m	20' 6" x 6' 9"
Balcony 2	3.80m x 1.70m	12' 4" x 5' 8"

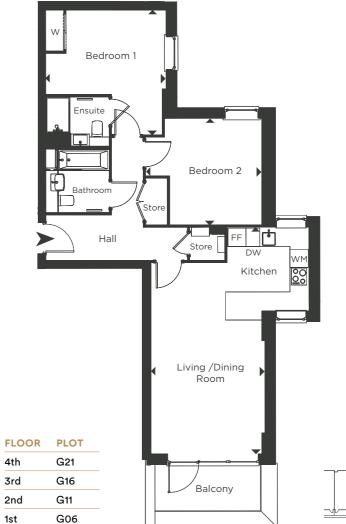
FLOOR	PLOT
4th	G23
3rd	G18
2nd	G13
	000



WM	Washing Machine
FF	Fridge/Freezer
DW	Dishwasher
W	Wardrobe

2 BED ELMER COURT TYPE 16

Plot No's. G06, G11, G16 & G21



DIMENSIONS

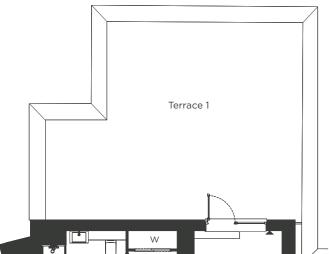
Living/Dining/ Kitchen	7.50m x 3.70m	24' 6" x 12' 0"
Bedroom 1	4.13m x 4.00m	13' 6" x 13' 0"
Bedroom 2	3.83m x 3.52m	12' 6" x 11' 6"
Total Area	76 m²	818 ft²
Balcony	3.51m x 1.54m	11' 6" x 5' 0"

WM Washing Machine

FF Fridge/Freezer

DW Dishwasher

W Wardrobe



Plot No. G25

Bedroom 1 Bedroom 2 Terrace 2 Kitchen Living /Dining Room Terrace 3 WM Washing Machine FF Fridge/Freezer DW Dishwasher

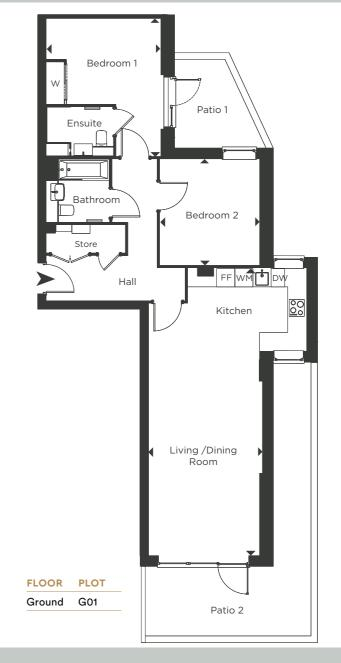
W Wardrobe

DIMENSIONS

Living/Dining/ Kitchen	7.60m x 4.43m	24' 10" x 14' 6"
Bedroom 1	5.20m x 3.40m	16' 11" x 11' 1"
Bedroom 2	4.12m x 3.90m	13' 5" x 12' 9"
Total Area	82.3m²	886 ft ²
Terrace 1	8.60m x 6.55m	28' 0" x 21' 5"
Terrace 2	10.93m x 4.93m	35' 9" x 16' 1"
Terrace 3	9.50m x 1.74m	30' 11" x 5' 8"

LOOR	PLOT
th	G25

Plot No. G01





WM Washing Machine FF Fridge/Freezer DW Dishwasher

W Wardrobe

2 BED

Living/Dining/ Kitchen	9.51m x 3.80m	31' 1" x 12' 4"
Bedroom 1	4.60m x 3.80m	14' 11" x 12' 5"
Bedroom 2	3.52m x 3.30m	11' 6" x 10' 9"
Total Area	86.7 m ²	933 ft²
Patio 1	2.93m x 2.80m	9' 7" x 9' 2"
Patio 2	8.90m x 5.50m	29' 1" x 17' 11"




KITCHEN

- Fully fitted satin finish kitchens with handleless wall units and soft close drawers
- Composite stone to work surfaces
- Composite stone to hob area
- Under mounted stainless steel sink with mixer tap
- Integrated brushed steel fan assisted electric oven with frameless ceramic hob and telescopic cooker hood
- Integrated dishwasher
- Integrated full height fridge freezer
- Integrated washer dryer
- Task lighting under wall units
- Built in recycle waste bin to cupboard

GENERAL

- Recessed LED down lights to reception, kitchen, Stainless steel door handles and fittings to internal doors
- Feature high square edged skirting
- Feature square edged architrave
- Fitted slide and store wardrobes with fitted shelving and lighting to master bedroom
- Resident lift to all floors
- Feature internal doors to apartments
- Wireless door bell
- Sprinkler system to individual apartments
- Balconies or terraces to all apartments (external finish varies across development)
- Communal entrance areas include feature tiled walls and feature floor up lighting

MAKE YOURSELF



- Individual residents post boxes with security key to communal entrance areas
- Limited car parking available to some 2 & 3 bedroom apartments. High level wall mounted TV positions to most master bedrooms

BATHROOMS & EN-SUITES


- Contemporary white sanitary-ware
- Chrome heated towel rail
- Low level shower tray to en-suite with glass sliding door
- Glass bath screen
- En-suite basin incorporating vanity unit
- Mirrored vanity unit above sink
- Half height tiling to bathroom and en-suite with co-ordinating floor tiles

HEATING & COOLING

- MVHR extract ventilation system
- CHP heating system with smart monitor

FLOORING

- Wood effect flooring to kitchen, living, dining area and hallway
- Carpets to bedrooms



ELECTRICAL / LIGHTING

- Recessed LED down lights to reception, kitchen, hallway and bathrooms
- Pendant lighting to bedrooms
- External lighting to terraces and balconies
- Wiring for Sky/Sky+ to living room and master bedroom (subject to individual purchaser subscription)
- High level wall mounted TV positions to most master bedrooms

SECURITY

- Video / audio security door entrance
- Apartment entry doors with multi point
- Communal doors fully automated via key fob to include bike and bin stores

PLOTS G.25

- External plus sockets and taps to large terrace areas
- Feature radiators to living area
- Feature kitchen island

The information in this document is indicative and intended to act as a guide only as to the finished product. Accordingly, due to One Housing Group's policy of continuous improvement, the finished product may vary from the information provided. All computer generated images (CGI) used in this brochure are for illustrative purposes only and are not intended to provide an actual forecast or impression of the measurement, dimensions, layout, placement, context and/or finished finishes of the buildings premises or landscaping within the development, and should not be relied upon as true or accurate. This information does not constitute a contract, or warranty. Montmorency is a marketing name and may not necessarily form part of the approved postal address. All information believed to be correct at the time of going to print. October 2023.