

HILLBURY FIELDS

TICEHURST, EAST SUSSEX

TN57EX





HILLBURY FIELDS

Located in the heart of the High Weald an Area of Outstanding Natural Beauty, Hillbury Fields is an exciting new development in the charming village of Ticehurst, East Sussex. Featuring 30 spacious one, two, three and four bedroom homes, offering modern country living in an enviable setting for first-time buyers, downsizers and growing families alike.

AN IDEAL PLACE TO PUT DOWN ROOTS

Designed to blend harmoniously with Ticehurst's historic architecture, Hillbury Fields combines rustic brick, weatherboarding, with clay tiled roofs to create an aesthetically pleasing environment. Bounded by ancient woodland and open fields, and with easy access to the High Street, just a few minutes away, the development includes a children's play area alongside an enhanced ecological wildlife area, while at its heart, a central pond provides a haven for wildlife. There are 30 new houses here, with a choice of one, two, three and four bedrooms. Each home has been thoughtfully designed to maximise light and space with private gardens, allocated parking and views of the Kent Weald.





SUSSEX CHARM

Just a few minutes' walk from Hillbury Fields, Ticehurst's bustling village hub beckons. Peppering its picture-postcard streetscape, an eclectic collection of independent stores offers everyday essentials and more, while friendly local hostelries range from traditional pubs like the Chequers Inn and The Bell (which hosts regular movie and comedy nights), to quirky cafés such as The Greedy Goat. For sophisticated shopping and culture, Royal Tunbridge Wells is just over 10 miles away, providing an elegant setting for stylish department stores, boutique high street chains and household brands. With a wide range of restaurants, bars and cafés to suit all tastes, the town's theatres, cinemas, galleries and varied menu of events will keep all the family entertained.

"Surrounded by open countryside, enjoy the best that Sussex has to offer"



HOME & AWAY

Hillbury Fields is ideally located, easily accessible to the South Coast and Central London. By road, the A21 is just a few minutes away, with the A229 beyond, which brings you to the thriving towns of Royal Tunbridge Wells and Maidstone and, in the opposite direction to Hastings and, via the A268, to Rye. Trains from either Stonegate or Etchingham are just over 3.1 miles and 4.2 miles away, and run hourly to Hastings, London Bridge and Charing Cross. There is also a regular bus service between Tunbridge Wells and Hurst Green, taking in Wadhurst, Hawkhurst and Flimwell.

*Train times taken from Trainline.com correct at time of publication. Driving times are an estimation taken from Google Maps at time of publication.

BY CAR FROM HILLBURY FIELDS

Wadhurst Village 6 mins	Tonbridge 30 mins I		Sevenoaks 40 mins	
Stonegate Station	Tunbridge Wells	Hastings Beach	В	luewater
6 mins	26 mins	33 mins		50 mins

BY TRAIN FROM STONEGATE STATION

Tunbridge Wells 15 mins 1	Sevenoaks 35 mins		n Charing Cross hr 11 mins
Tonbridge 28 mins	1	l London Bridge Ihr	London St Pancras Ihr 27 mins

SITE PLAN

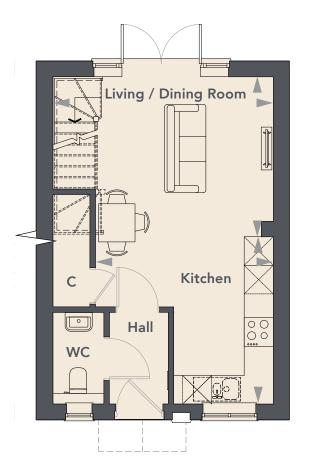
KEY

Ν

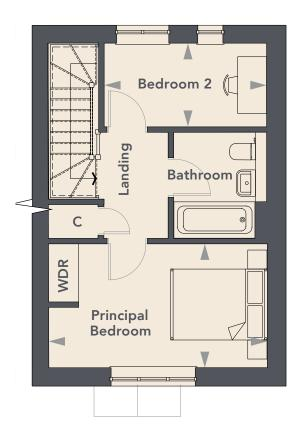
THE PASHLEY - PLOTS 21 & 22 2 BED
THE MAYFIELD - PLOTS 2, 3, 9, 10, 18, 25 & 26 2 BED
THE HEATHFIELD - PLOTS 20 & 30 2 BED
THE ALFRISTON - PLOTS 28 & 29 2 BED
THE STONEGATE - PLOT 1 3 BED
THE SANDHURST - PLOTS 11, 12, 13 & 19 4 BED
THE PENHURST - PLOTS 17 & 24 3 BED
THE KILNDOWN - PLOT 27 3 BED
THE BECKLEY - PLOTS 4 & 5 3 BED
THE BRIGHTLING - PLOTS 7 & 8 4 BED
THE ROLVENDEN - PLOTS 15 & 23 4 BED
THE DALLINGTON - PLOTS 6, 14, 16 4 BED



THE PASHLEY 2 BEDROOM HOME PLOTS 21 & 22



GROUND FLOOR



FIRST FLOOR



Living / Dining Room 4.54 x 3.36 (14'9" x 11'0")

Kitchen 3.66 x 3.51 (12'0" x 11'5")

Principal Bedroom 4.54 x 2.62 (14'9" x 8'6")

Bedroom 2 3.39 x 1.77 (11'1" x 5'8")

TOTAL FLOOR AREA : 62.43m² (671.98ft²)

THE

PASHLEY

THE MAYFIELD 2 BEDROOM HOME **PLOTS 2, 3, 9, 10, 18, 25 & 26**



GROUND FLOOR

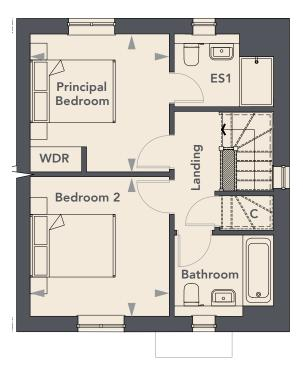
Living / Dining Room 5.72 x 3.98 (18'8" x 13'1") PLOTS 2, 3, 18, 25, 26 5.74 x 3.98 (18'8" x 13'1") PLOTS 9, 10

Kitchen 3.18 x 2.78 (10'4" x 9'1") PLOTS 2, 3, 18, 25, 26 3.20 x 2.78 (10'5" x 9'1") PLOTS 9, 10

Principal Bedroom 3.30 x 3.27 (10'8" x 10'7") PLOTS 2, 3, 18, 25, 26 3.30 x 3.29 (10'8" x 10'8") PLOTS 9, 10

Bedroom 2 3.34 x 3.27 (10'10" x 10'7") PLOTS 2, 3, 18, 25, 26 3.34 x 3.29 (10'10" x 10'8") PLOTS 9, 10

> PLOTS 2, 3, 18, 25, 26 TOTAL FLOOR AREA : 77.37m² (832.81ft²) PLOTS 9, 10 TOTAL FLOOR AREA : 77.54m² (834.65ft²)



FIRST FLOOR

NOTE: Plots 2, 3, 18, 25 and 26 are as shown. Plots 2, 18, 25 and 26 are mid terrace and do not have windows to the WC and landing due to party wall. Plot 3 is end-terraced. Plot 9 as per above. Plot 10 is a handed version of the above, without the ground floor side window.

THE HEATHFIELD 2 BEDROOM HOME PLOTS 20 & 30



GROUND FLOOR





Kitchen / Dining Room 4.62 x 3.85 (15'2" x 12'6")

Living Room 4.62 x 3.06 (15'2" x 10'0")

Principal Bedroom 4.62 x 3.85 (15'2" x 12'6") PLOT 30 3.85 x 3.08 (12'6" x 10'1") PLOT 20

> Bedroom 2 4.62 x 3.06 (15'2" x 10'0")

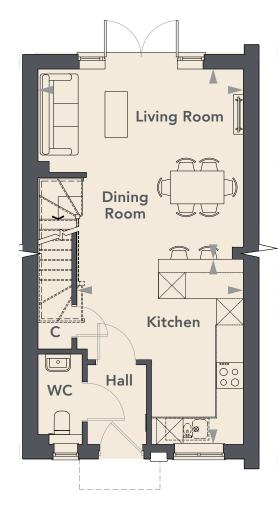
PLOT 30 TOTAL FLOOR AREA : 84.29m² (907.30ft²) PLOT 20 TOTAL FLOOR AREA : 85.28m² (917.99ft²)

S

THE HEATHFIELD



THE ALFRISTON 2 BEDROOM HOME PLOTS 28 & 29



GROUND FLOOR



FIRST FLOOR



Living Room 4.60 x 2.36 (15'1" x 7'7")

Dining Room 3.73 x 1.98 (12'2" x 6'5")

Kitchen 4.22 x 3.73 (13'9" x 12'2")

Principal Bedroom 3.50 x 3.06 (11'5" x 10'0")

Bedroom 2 4.60 x 2.67 (15'1" x 8'8")

TOTAL FLOOR AREA : 78.75m² (847.67ft²)

.)

THE SANDHURST 4 BEDROOM HOME PLOTS 11, 12, 13 & 19





Dining Room 6.42 x 3.04 (21'1" x 10'0")

Kitchen 6.42 x 3.29 (21'1" x 10'8")

Living Room 3.82 x 3.69 (12'5" x 12'1")

Principal Bedroom 4.06 x 3.81 x (13'3" x 12'5")

Bedroom 2 3.81 x 3.64 (12'5" x 11'9")

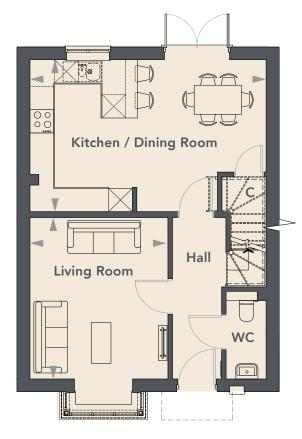
Bedroom 3 3.55 x 2.44 (11'6" x 8'11")

Bedroom 4 2.93 x 2.45 (9'6" x 8'0")

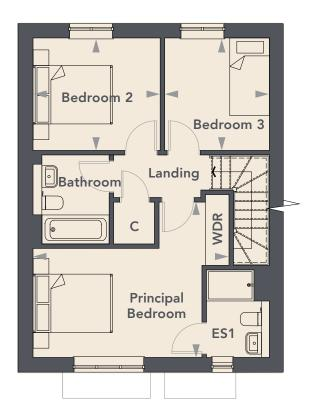
TOTAL FLOOR AREA : 131.18m² (1412.04ft²) PLOTS 13 & 19 TOTAL FLOOR AREA : 130.93m² (1409.31ft²) PLOTS 11 & 12 THE

SANDHURS

-



GROUND FLOOR





Kitchen / Dining Room 5.97 x 3.91 (19'6" x 12'8")

> Living Room 4.16 x 3.49 (13'6" x 11'5")

Principal Bedroom 4.95 x 2.81 (16'3" x 9'2")

Bedroom 2 3.21 x 2.89 (10'5" x 9'5")

Bedroom 3 2.90 x 2.64 (9'5" x 8'7")

TOTAL FLOOR AREA : 99.26m² (1068.47ft²)

FIRST FLOOR

THE KILNDOWN 3 BEDROOM HOME PLOT 27

Principal Bedroom 🕨

Bathroom

Bedroom 2

С

FIRST FLOOR

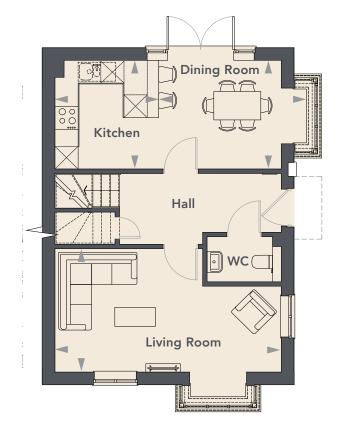
WDR 🔺

Landing

ES1

Bedroom 3

0



GROUND FLOOR



Living Room 5.86 x 3.29 (19'2" x 10'7")

Dining Room 3.82 x 2.89 (12'5" x 9'4")

Kitchen 2.87 x 2.69 (9'4" x 8'8")

Principal Bedroom 4.13 x 2.89 (13'6" x 9'4")

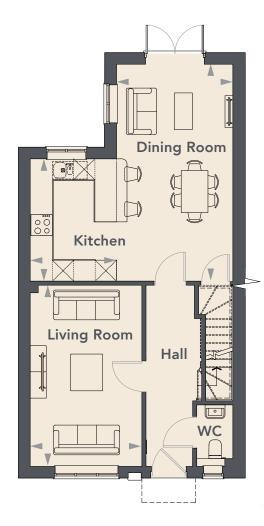
Bedroom 2 3.06 x 3.01 (10'0" x 9'9")

Bedroom 3 3.26 x 2.68 (10'7" x 8'8")

TOTAL FLOOR AREA : 98.35m² (1058.59ft²)

THE KILNDOWN

THE BECKLEY 3 BEDROOM HOME PLOTS 4 & 5



GROUND FLOOR



FIRST FLOOR



Dining Room 6.19 x 3.26 (20'3" x 10'7")

Kitchen 3.49 x 2.41 (11'5" x 7'9")

Living Room 5.18 x 3.13 (17'0" x 10'3")

Principal Bedroom 4.58 x 3.91 (14'10" x 12'8")

Bedroom 2 3.50 x 2.94 (11'5" x 9'6")

Bedroom 3 4.41 x 2.62 (14'5" x 8'6")

TOTAL FLOOR AREA: 113.16m² (1218.06ft²)



LOWER GROUND FLOOR



FIRST FLOOR



GROUND FLOOR





Dining Room 5.12 x 3.13 (16'10" x 10'3")

Kitchen 3.55 x 3.21 (11'8" x 10'7")

Family Area 3.21 x 3.03 (10'7" x 9'11")

Living Room 3.55 x 3.22 (11'8" x 10'7")

Principal Bedroom 4.12 x 3.03 (13'6" x 9'11")

Bedroom 2 3.55 x 3.03 (11'8" x 9'11")

Bedroom 3 3.58 x 3.17 (11'9" x 10'5")

Bedroom 4 3.17 x 2.78 (10'5" x 9'2")

Study 3.03 x 2.77 (9'11" x 9'1")

PLAN

S

THE

BRIGHTLING

TOTAL FLOOR AREA : 163.38m² (1758.60ft²)

THE ROLVENDEN 4 BEDROOM HOME PLOTS 15 & 23





Dining Room 4.48 x 2.94 (14'7" x 9'8")

Living Room 6.98 x 4.19 (22'11" x 13'9")

Kitchen 4.44 x 4.05 (14'7" x 13'4")

Principal Bedroom 5.58 x 3.80 (18'3" x 12'6")

Bedroom 2 3.85 x 3.38 (12'8" x 11'1")

Bedroom 3 4.10 x 3.02 (13'5" x 9'11")

Bedroom 4 3.91 x 3.06 (12'10" x 10'1")

TOTAL FLOOR AREA : 169.15m² (1820.72ft²)

THE DALLINGTON 4 BEDROOM HOME **PLOTS 6, 14 & 16**





Dining Room 3.69 x 2.68 (12'1" x 8'8")

Kitchen 3.96 x 3.69 (13'0" x 12'1")

Living Room 4.51 x 3.54 (14'8" x 11'6")

Study 3.54 x 2.02 (11'6" x 6'6")

Principal Bedroom 3.91 x 3.57 (12'8" x 11'7")

Bedroom 2 3.69 x 3.28 (12'1" x 10'8")

Bedroom 3 3.56 x 2.62 (11'7" x 8'6")

Bedroom 4 3.25 x 2.59 (10'6" x 8'5")

TOTAL FLOOR AREA : 127.62m² (1373.72ft²)

THE DALLINGTON

IN PERFECT HARMONY

The ultimate combination of traditional craftsmanship with contemporary layouts and a 21st century specification, these homes demonstrate an uncompromising attention to detail in every aspect of their design.

SPECIFICATION

INTERIORS AND GENERAL FEATURES

Guarantee	NHBC 10 Year Warranty
	2 year customer care
Doors	Chrome door furniture
Wardrobes	Built-in wardrobes to principal bedroom
Walls	Internal walls decorated in white throughout
Flooring	*Flooring included throughout (*Colour choices available, subject to build dates, please speak to the sales advisor for further information)
Windows	Double glazed UPVC windows

HEATING, SECURITY & SAFETY FEATURES

Heating	Gas condensing 'A rated' boiler & mains pressure unvented hot water
	Wall mounted radiators throughout
General	Smoke detectors
	Carbon monoxide detector
	External lighting to front
	Low energy LED security porch light
	Composite secure front doors

CONTEMPORARY FITTED KITCHENS

Appliances	Integrated fridge freezer, double ovens (plot specific), induction hobs,
	dishwasher and wine coolers (plot specific)
	Washer/dryer provided to kitchen or suitable cupboard
Worktops	Laminate worktops & upstands (to utility rooms where applicable)
	Silestone worktops & upstands to plots 11, 12, 13, 14, 15 & 16
Lighting	LED low energy recessed ceiling downlighters
	LED under unit lighting
General	Soft close handle-less drawers/doors

MEDIA

TV Points	TV point provided in the living room and principal bedroom
Charger Points	USB charger points in the kitchen/dining areas and principal bedroom
Telecom Points	Living room and principal bedroom
Internet	Fibre Optic

WC, BATHROOMS & EN-SUITES

Sanitary ware	White suite with polished chrome bath fittings
	Shaver point
Tiling	Full or half height ceramic wall tiling to selected walls
	Tiled shower enclosures (en-suite)
Lighting	LED low energy recessed ceiling downlighters

EXTERIOR FEATURES

Turf and planting to front garden
Outside tap
Patio & turf to rear garden
Freehold
Please speak to your sales advisor
All properties on the development will contribute towards the
maintenance of the managed areas. This fee is plot specific, please
speak to your sales advisor for further information.

Intending purchasers must satisfy themselves by inspection or otherwise of items included.

The specification may be liable to change due to availability of materials and changing products. Information correct at time of going to press.

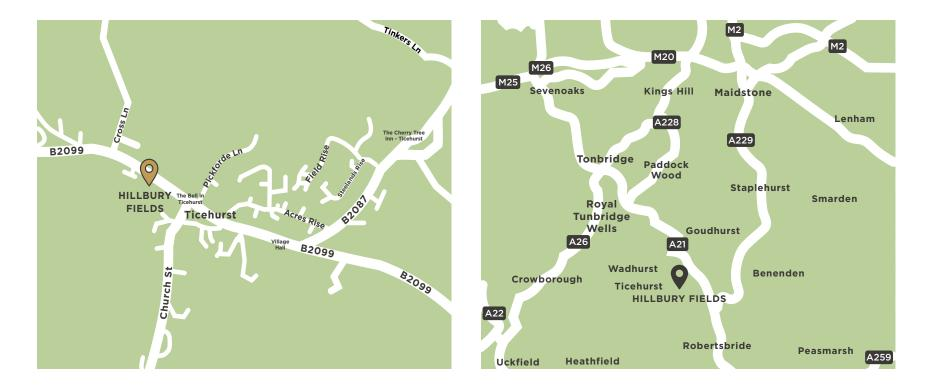
TEST OF TIME

With over 25 years experience in delivering superb homes across Kent, Sussex and Surrey, Fernham Homes is committed to creating homes that will stand the test of time. From employing exceptional design and attention to detail to ensure each home blends seamlessly within its surroundings, to combining traditional materials and meticulous craftsmanship with the latest in product design, technology and energy efficiency. Fernham Homes is passionate about creating homes that people want to live in. Homes that enhance their communities and the local landscape around them, that create pride from their owners, that will last for generations to come.

"Dedicated to enhancing the areas of Kent, Surrey, Sussex and Greater London with only the finest new homes."



LOCATION



SAT NAV: TN5 7EX



The information contained in this brochure is for general guidance only. The computer generated illustrations are intended to give an indication of what the properties will look like in a mature setting but are not necessarily representative in every respect. Purchasers are advised that floor layouts etc, may vary from plot to plot and the Company reserves the right to alter these details at any time and without prior notice. The interior photographs shown are from a typical Fernham Homes show house and are not necessarily representative of the specification included at this development. Intending purchasers should satisfy themselves by inspection or otherwise of items and specification included. This information does not constitute a contract, part of a contract or warranty. BUILDING SITES ARE DANGEROUS: All visitors to site must wear the appropriate health & safety attire which will be provided. Children under the age of 12 years will not be permitted on site. External materials are subject to local authority approval.











WWW.FERNHAM-HOMES.CO.UK

