

HAMPSHIRE





Discover *Lymington Gate*, a lovingly curated collection of one and two bedroom apartments located on the edge of the *New Forest*. Exclusively for those enjoying life over 60.

Warm summers, mild winters. Open green spaces, fresh sea air. A corner of Hampshire brimming with history, colour and character. For most people, Lymington is a destination – a place to cherish for a few short days away. For the lucky few, it is a place to live all year round. A special place – like Lymington Gate – to call home.



Putting harbour life on the map



There's nowhere quite like Lymington, with its picture-perfect blend of lobster pots and fishing boats, boutiques and market stalls, cobbled streets and café culture, smuggling heritage and community spirit. Lymington Gate is what its name suggests: a gateway to all that this picturesque Georgian harbour town has to offer.





Putting coastal adventure on the map

Lymington Gate sits on the threshold of some of the most beautiful and varied countryside that Britain has to offer. Head inland and you have the natural wonder of the New Forest. Walk along the Solent Way coastal path and you have the rich birdlife of Keyhaven Marshes and the beachfront of Milford on Sea. And then there's Hurst Castle, the mighty fortress built by Henry VIII, with its dramatic views of the world-famous Needles.

Or why not join the thriving local boating community? After all, the town boasts the world-famous Royal Lymington Yacht Club, home to a vibrant scene of social and competitive yachting, dinghy sailing and motor boating. Alternatively, hop on a ferry from Lymington Pier and you can be exploring the Isle of Wight in just 40 minutes.



Putting local culture on the map



From national chains to a fabulous selection of chichi boutiques and quirky independent traders, the picturesque streets and lanes of Lymington are a shopper's paradise. The town is also characterised by its rich community of art lovers served by a plethora of galleries and studios, and by the many artists drawn here by the crystal-clear quality of the coastal light.



Lymington at a glance

TOWN CENTRE

Just a 5-10 minute walk from Lymington Gate, the beautiful Georgian town centre plays host every week to the artisanal stalls of the famous Charter Market.

MOUTHWATERING MENUS

There's something to suit every palate in Lymington, whether it's a spot of tapas at Lounges, some hearty pub food at The Ship Inn, or fine dining at the Modern British, Elderflower.

GROCERY SHOPPING

For your everyday needs, take your pick from the Waitrose and M&S Foodhall that lie less than a fiveminute walk away.

CULTURAL BUZZ

Enjoy cinema nights at The Malt, summer jazz at The Gates Hall as well as a year-round cultural offerings of the St Barbe Museum and Art Gallery.

TASTY TREATS

Sample the delights of one of Lymington's myriad of cafés, from the cosy quayside comfort of Coffee and Drift to the ever popular cinnamon buns of Hoxton Bakehouse.

MARITIME FLAVOUR

There's something good for the soul about the sights, sounds and smells of life by the sea. Just a stroll along the quayside can be enough to get the blood pumping.



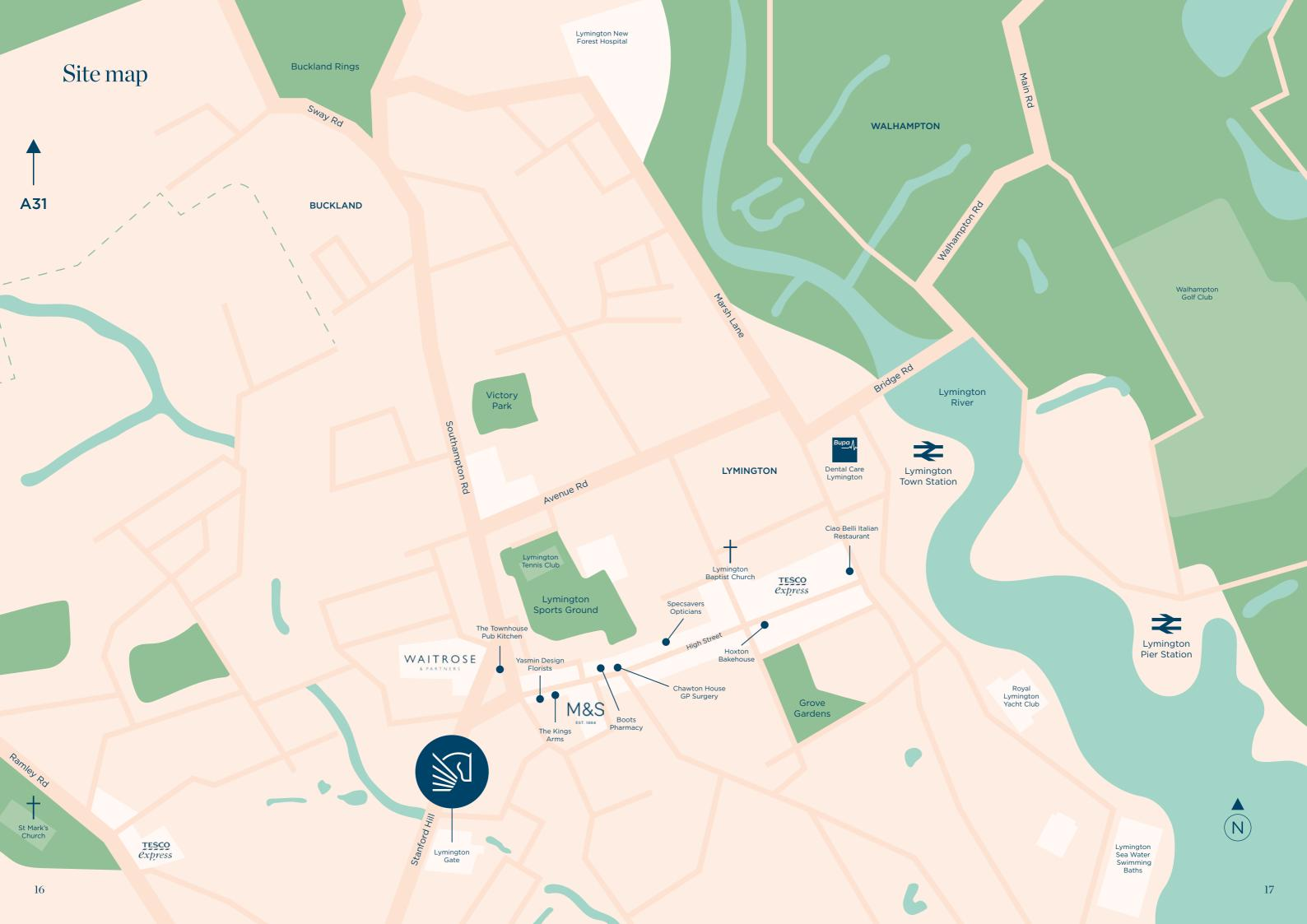
Lymington on foot

The streets of Lymington play host to a plethora of independent retailers and restaurants, including the delectable Ciao Belli and the sociable Hoxton Bakehouse.

Waitrose	🏂 3 mins
Yasmin Design Florists	🏂 3 mins
The Kings Arms	🏃 4 mins
The Townhouse Pub Kitchen	🏃 4 mins
Chawton House GP Surgery	🏂 5 mins
Marks & Spencer	🏂 5 mins
Boots Pharmacy	🏂 5 mins
Specsavers Opticians	🏃 7 mins
Hoxton Bakehouse	🏃 9 mins
Lymington Baptist Church	∱ 10 mins
Ciao Belli Italian Restaurant	∱ 13 mins
Lymington Train Station	∱ 15 mins

Travel times are approximate and are taken from google.com/maps







TRANQUIL RESIDENCES



Your gateway to comfort

Designed by the multi-awardwinning David James Architects, Lymington Gate takes its inspiration from the stately world of Georgian England, when the town of Lymington began to take on its current picturesque state.

Purpose-built for later living, it is a place that values your independence, privacy, comfort and convenience, while also fostering a welcome sense of community.

At its heart is a light-filled communal lounge and kitchen, which opens out onto a shared garden terrace. Beyond that lies an artfully landscaped garden – a verdant treasure trove of winding pathways, fragrant shrubs, and spots to sit and enjoy the mild south coast climate.




Your gateway to possibility



Lymington Gate is a place where time and possibility opens up – not least because so many of the everyday headaches of life are taken care of. Comfortable, well-maintained and secure, the property also benefits from the presence of a dedicated Lifehost, ready to greet you with a warm smile, a friendly word and a bit of practical support – as well as organising a regular calendar of social events.







A day lived at Lymington Gate is a day filled with light, fresh air and colour, and the promise of companionable moments. A morning cup of tea with neighbours on the shared garden terrace. A convivial cheese and wine evening in the communal lounge. A quiet chat in the dappled seclusion of the landscaped garden.

Your gateway to style

Each of the homes at Lymington Gate comes bathed in light, warmth and peace, thanks to a deliberately generous provision of triple-layered glazing. Almost all of them also come with their own private outdoor space – either a patio at ground-floor level or a balcony higher up.

Inside, all is timeless style, quality and comfort – from the thick Cormar carpeting of the bedrooms to the solid Silestone worktops in the kitchen, where gleaming new Neff, Bosch and Fisher & Paykel appliances come fully fitted.

With their clean lines and bright palette, these are spaces ready for you to fill with all the unique colour of your life. Spaces ready to be called home.





Key features



HARBOUR LIFE

Conveniently placed a short stroll from the independent shops, cobbled streets and yachts of Lymington Quay.



WELLBEING

Place wellbeing at the heart of homelife with facilities designed to embrace a sociable, independent lifestyle.



GUEST SUITE

Indulge family and friends by inviting them to stay over in the exclusive guest suite at Lymington Gate.



COMMUNAL LOUNGE

Relax or meet with friends in the stylish communal lounge.



LANDSCAPED GARDENS

Unwind as you connect with nature and the outdoors in the beautifully landscaped gardens.

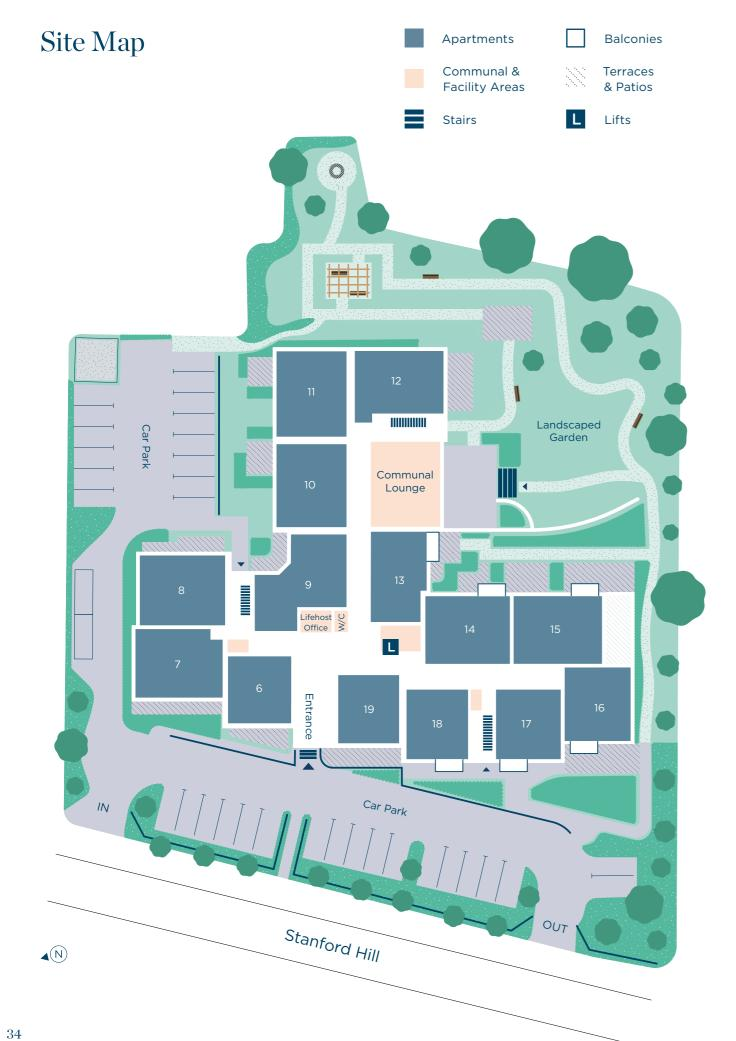


LIFEHOSTS

Get to know our Lifehost and take comfort that the important details of life are taken care of by someone you trust.



FLOORPLANS



Floorplates



10 Communal

10 Intrance

10 In

Balconies

Terraces

1 Bedroom

Apartments

2 Bedroom

Apartments

Communal &

Facility Areas

Lower Ground Floor

Ground Floor





First Floor

Second Floor

1 Bedroom

Lower Ground Floor



Apartment 2

1 Bedroom

Lower Ground Floor



Dimensions

Total Area	730 sq ft	67.9m2
Terrace*	162 Sq Ft	15.1m2
WC	7ft 6in x 3ft 10in	2.29m x 1.18m
En-Suite	6ft 10in x 7ft x 10in	2.09m x 2.39m
Bedroom	11ft 5in x 13ft 0in	3.50m x 3.98m
Kitchen	7ft 6 in x 10ft 5in	2.29m x 3.20m
Living/Dining Room	14ft 4in x 21ft 2in	4.39m x 6.46m

*Not included in Total Area

Location



Dimensions

*Not included in Total Area

Living/Dining Room 16ft 11in x 12ft 4in 5.16m x 3.77m Kitchen 8ft 11in x 8ft 10in 2.74m x 2.70m Bedroom 12ft 8in x 11ft 8in 3.87m x 3.57m En-Suite 7ft 10in x 6ft 10in 2.39m x 2.09m WC 3ft 2in x 5ft 6in 0.97m x 1.68m Terrace* 200 sq ft 18.6m2	Total Area	653 sq ft	60.7m2
Kitchen 8ft 11in x 8ft 10in 2.74m x 2.70m Bedroom 12ft 8in x 11ft 8in 3.87m x 3.57m En-Suite 7ft 10in x 6ft 10in 2.39m x 2.09m	Terrace*	200 sq ft	18.6m2
Kitchen 8ft 11in x 8ft 10in 2.74m x 2.70m Bedroom 12ft 8in x 11ft 8in 3.87m x 3.57m	WC	3ft 2in x 5ft 6in	0.97m x 1.68m
Kitchen 8ft 11in x 8ft 10in 2.74m x 2.70m	En-Suite	7ft 10in x 6ft 10in	2.39m x 2.09m
	Bedroom	12ft 8in x 11ft 8in	3.87m x 3.57m
Living/Dining Room 16ft 11in x 12ft 4in 5.16m x 3.77m	Kitchen	8ft 11in x 8ft 10in	2.74m x 2.70m
	Living/Dining Room	16ft 11in x 12ft 4in	5.16m x 3.77m

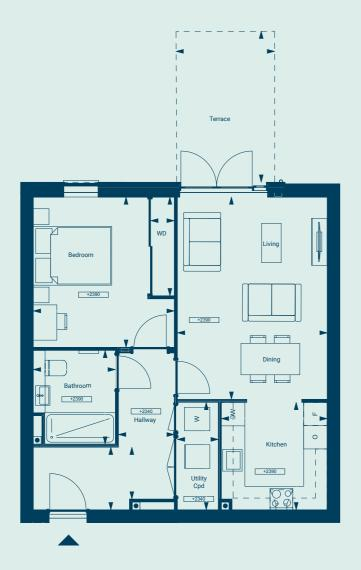
Location



1				
•	2	3	4	
			5	
	₂ /			

1 Bedroom

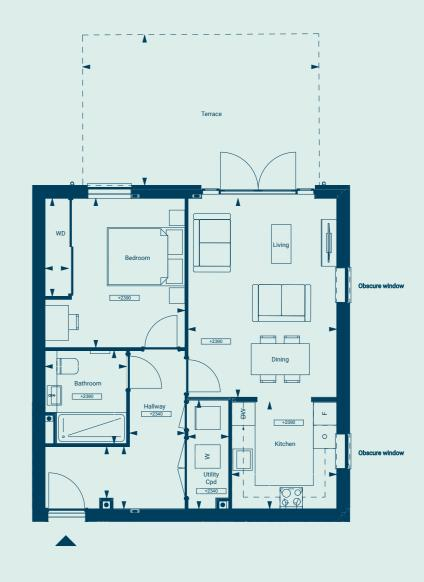
Lower Ground Floor



Apartment 4

1 Bedroom

Lower Ground Floor



Total Area	651 sq ft	60.5m2
Terrace*	103 sq ft	9.6m2
Shower Room	7ft 10in x 6ft 10in	2.39m x 2.09m
Bedroom	12ft 6in x 11ft 9in	3.83m x 3.59m
Kitchen	8ft 11in x 8ft 10in	2.74m x 2.70m
Living/Dining Room	16ft 11in x 12ft 6in	5.16m x 3.82m
Dimensions		

*Not included in Total Area

2 3 4	Location	▲ (N)
9	1	
5		3 4
		5

Total Area	652 sq ft	60.6m2
Terrace*	278 sq ft	25.9m2
Shower Room	7ft 10in x 6ft 10in	2.39m x 2.09m
Bedroom	12ft 6in x 11ft 9in	3.83m x 3.59m
Kitchen	8ft 11in x 8ft 10in	2.74m x 2.70m
Living/Dining Room	16ft 9in x 12ft 6in	5.11m x 3.82m
Dimensions		

*Not included in Total Area



1 Bedroom

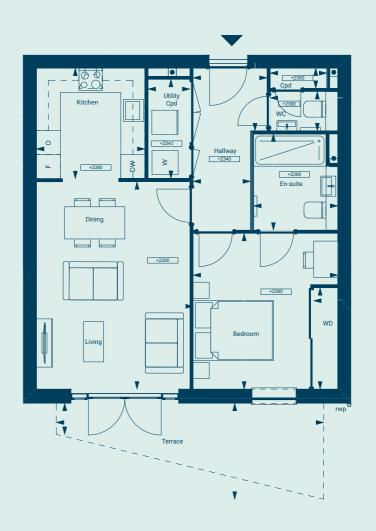
Lower Ground Floor



Apartment 6

1 Bedroom

Ground Floor



Total Area	652 sq ft	60.6m2
Terrace*	284 sq ft	26.4m2
Shower Room	6ft 10in x 7ft 6in	2.09m x 2.29m
Bedroom	14ft 2in x 11ft 8in	4.34m x 3.57m
Kitchen	8ft 11in x 8ft 10in	2.74m x 2.70m
Living/Dining Room	17ft 11in	5.48m x 3.80m
Dimensions		

*Not included in Total Area

Location	▲ (N)
	4
	5

Total Area	652 sq ft	60.6m2
Terrace*	77 sq ft	7.2m2
WC	3ft 2in x 5ft 6in	0.97m x 1.68m
En-Suite	7ft 10in x 6ft 10in	2.39m x 2.09m
Bedroom	12ft 8in x 11ft 9in	3.87m x 3.6m
Kitchen	8ft 11in x 8ft 10in	2.74m x 2.70m
Living/Dining Room	16ft 10in x 12ft 6in	5.15m x 3.82m
Dimensions		

*Not included in Total Area



41

2 Bedrooms

Ground Floor



Apartment 8

2 Bedrooms

Ground Floor



Total Area	844 sq ft	78.5m2
Terrace*	76 sq ft	7.1m2
En-Suite	7ft 10in x 6ft 10in	2.39m x 2.09m
Shower Room	7ft 6in x 6ft 10in	2.29m x 2.09m
Bedroom 2	14ft 2in x 8ft 11in	4.34m x 2.72m
Bedroom	12ft 7in x 11ft5in	3.86m x 3.48m
Kitchen	7ft 6in x 10ft 5in	2.29m x 3.20m
Living/Dining Room	18ft 5in x 11ft 10in	5.62m x 3.62m
Dimensions		

*Not included in Total Area

11 12 10 10 14 15 7 6 19 18 17 16	Location (N)
	10 10 14 15 7 6 19 16 16 16 16 16 16 16 16 16 16 16 16 16

Total Area	860 sq ft	79.9m2
Terrace*	57 sq ft	5.3m2
En-Suite	7ft 10in x 6ft 10in	2.39m x 2.09m
Shower Room	8ft 6in x 6ft 10in	2.61m x 2.09m
Bedroom 2	14ft 2in x 8ft 10in	4.33m x 2.71m
Bedroom	13ft 2in x 9ft 1in	4.03m x 2.77m
Kitchen	7ft 6in x 10ft 5in	2.29m x 3.20m
Living/Dining Room	18ft 4in x 11ft 10in	5.61m x 3.61m
Dimensions		

*Not included in Total Area

Location	▲ (N)
11 10 d	12 13 (e) 14 15 19 18 17 16

2 Bedrooms

Ground Floor



10.4m2

85.7m2

Apartment 10

2 Bedrooms

Ground Floor



Kitchen/Living/Dining Room	21ft 3in x 16ft 9in	6.50m x 5.13m
Bedroom	9ft 8in x 15ft 8in	2.97m x 4.78m
Bedroom 2	11ft 9in x 8ft 7in	3.59m x 2.64m
Shower Room	6ft 10in x 7ft 6in	2.09m x 2.29m
En-Suite	6ft 10in x 7ft 10in	2.09m x 2.39m

111 sq ft

Total Area 922 sq ft

Dimensions

Terrace*

*Not included in Total Area

Location N

Dimensions

Living/Dining Room 13ft 3in x 18ft 4in 4.05m x 5.61m Kitchen 10ft 5in x 7ft 6in 3.20m x 2.29m Bedroom 10ft 1in x 18ft 0in 3.08m x 5.51m Bedroom 2 8ft 9in x 14ft 2in 2.69m x 4.33m Shower Room 6ft 10in x 7ft 6in 2.09m x 2.29m En-Suite 6ft 10in x 7ft 10in 2.09m x 2.39m 125 sq ft 11.7m2 Terrace* 868 sq ft 80.7m2 **Total Area**



Location

 $\mathbf{A}(\mathbb{N})$

45

*Not included in Total Area

2 Bedrooms

Ground Floor



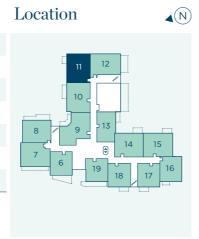
Apartment 12

2 Bedrooms

Ground Floor



Dimensions		
Living/Dining Room	11ft 10in x 18ft 4	3.62m x 5.61m
Kitchen	10ft 5in x 7ft 6in	3.20m x 2.29m
Bedroom	9ft 2in x 13ft 7in	2.80m x 4.16m
Bedroom 2	8ft 10in x 13ft 7in	2.70m x 4.16m
Shower Room	6ft 10in x 7ft 6in	2.09m x 2.29m
En-Suite	6ft 10in x 7ft 10in	2.09m x 2.39m
Terrace*	114 sq ft	10.6m2
Total Area	865 sq ft	80.4m2
*Not included in Total Area		



Dimensions			Location 4N
Living/Dining Room	15ft 8in x 13ft1	4.79m x 4.01m	
Kitchen	7ft 6in x 10ft 5in	2.29m x 3.20m	11 12
Bedroom	11ft 4in x 12ft 7in	3.47m x 3.85m	10
Bedroom 2	11ft 4in x 8ft 10in	3.47m x 2.71m	
Shower Room	8ft 6in x 6ft 10in	2.61m x 2.09m	8 9 13 14 15
En-Suite	7ft 10in x 6ft 10in	2.39m x 2.09m	7 7 6
Terrace*	124 sq ft	11.6m2	19 18 17 16
Total Area	867 sq ft	80.6m2	hound from
*Not included in Total Area			

1 Bedroom

Ground Floor



Apartment 14

2 Bedrooms

Ground Floor



Total Area	711 sq ft	66.1m2
Balcony*	55 sq ft	5.1m2
WC	6ft 6in x 4ft 1in	2.00m x 1.25m
Shower Room	6ft 10in x 7ft 10in	2.09m x 2.39m
Bedroom	9ft 3in x 13ft 1in	2.82m x 4.01m
Kitchen/Living/Dining Room	22ft 2in x 15ft 1in	6.77m x 4.60m
Dimensions		

*Not included in Total Area

Location	\blacksquare N
11 12 10 10 14 7 6 19 18 17	15

Total Area	864 sq ft	80.3m2
Balcony*	52 sq ft	4.9m2
En-Suite	7ft 10in x 6ft 10in	2.39m x 2.09m
Shower Room	7ft 6in x 6ft 10in	2.29m x 2.09m
Bedroom 2	14ft 2in x 8ft 10in	4.33m x 2.71m
Bedroom	18ft Oin x 10ft Oin	5.51m x 3.05m
Kitchen	7ft 6in x 10ft 6in	2.29m x 3.21m
Living/Dining Room	18ft 4in x 13ft 3in	5.61m x 4.06m
Dimensions		



Location

*Not included in Total Area

2 Bedrooms

Ground Floor



Apartment 16

1 Bedroom

Ground Floor



Dimensions		
Living/Dining Room	18ft 4in x 13ft 3in	5.61m x 4.06m
Kitchen	7ft 6in x 10ft 5in	2.29m x 3.20m
Bedroom	18ft Oin x 10ft 1in	5.51m x 3.08m
Bedroom 2	14ft 2in x 8ft 9in	4.33m x 2.69m
Shower Room	7ft 6in x 6ft 10in	2.29m x 2.09m

7ft 10in x 6ft 10in 2.39m x 2.09m En-Suite Balcony* 52 sq ft 4.9m2 80.3m2

864 sq ft **Total Area** *Not included in Total Area



Dimensions

Living/Dining Room 17ft 11in x 12ft 6in 5.47m x 3.82m Kitchen 8ft 11in x 8ft 10in 2.74m x 2.70m 12ft 4in x 11ft 8in 3.76m x 3.56m Bedroom Shower Room 7ft 10in x 6ft 10in 2.39m x 2.09m Balcony* 52 sq ft 4.9m2 **Total Area** 674 sq ft 62.7m2

*Not included in Total Area



Location



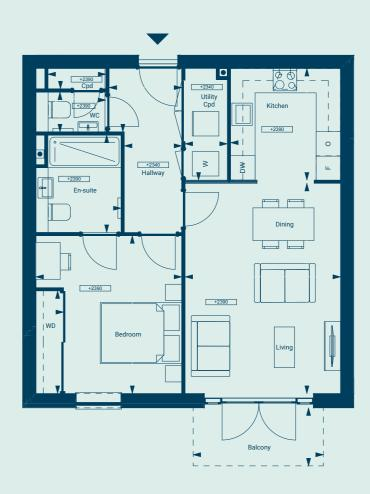
 $\mathbf{A}(\mathbb{N})$

1 Bedroom Ground Floor

Witchen 22390 WC 2239

Apartment 18

1 Bedroom Ground Floor



Dimensions		
Living/Dining Room	16ft 10in x 12ft 1in	5.15m x 3.70m
Kitchen	8ft 11in x 8ft 10in	2.74m x 2.70m
Bedroom	12ft 7in x 12ft 2in	3.85m x 3.71m
En-Suite	7ft 10in x 6ft 10in	2.39m x 2.09m
WC	3ft 2in x 5ft 6in	0.97m x 1.70m
Balcony*	52 sq ft	4.9m2
Total Area	652 sq ft	60.6m2
*Not included in Total Area		



*Not included in Total Area			
Total Area	651 sq ft	60.5m2	
Balcony*	52 sq ft	4.9m2	7 6
WC	3ft 2in x 5ft 7in	0.97m x 1.72m	8 7 9
En-Suite	7ft 10in x 6ft 10in	2.39m x 2.09m	
Bedroom	12ft 8in x 11ft 8in	3.87m x 3.58m	11
Kitchen	8ft 11in x 8ft 10in	2.74m x 2.70m	
Living/Dining Room	16ft 11in x 12ft 6in	5.16m x 3.82m	
Dimensions			Location



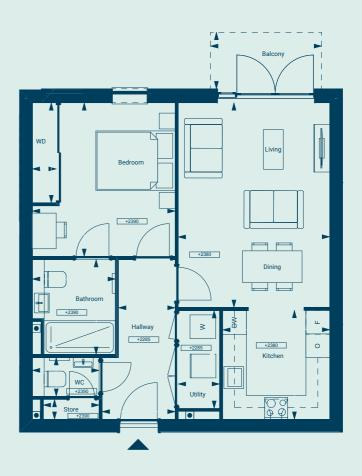
53

1 Bedroom Ground Floor

Terrace Terrace Terrace

Apartment 20

1 Bedroom First Floor



Dimensions		
Living/Dining Room	16ft 11in x 12ft 6in	5.16m x 3.82m
Kitchen	8ft 11in x 8ft 10in	2.74m x 2.70m
Bedroom	12ft 8in x 11ft 8in	3.87m x 3.58m
En-Suite	7ft 10in x 6ft 10in	2.39m x 2.09m
WC	3ft 2in x 5ft 7in	0.97m x 1.72m
Terrace*	208 sq ft	19.4m2
Total Area	651 sq ft	60.5m2
*Not included in Total Area		



*Not included in Total Area			
Total Area	652 sq ft	60.6m2	
Balcony*	47 sq ft	4.4m2	26
WC	3ft 2in x 5ft 6in	0.97 x 1.68m	27
En-Suite	7ft 10in x 6ft 10in	2.39m x 2.09m	
Bedroom	12ft 8in x 11ft 8in	3.87m x 3.60m	
Kitchen	8ft 11in x 8ft 10in	2.74m x 2.70m	
Living/Dining Room	16ft 11in x 12ft 6in	5.16m x 3.82m	
Dimensions			Locatio



2 Bedrooms

First Floor



Apartment 22

2 Bedrooms

First Floor



Dimensions Kitchen/Living/Dining Room 25ft 5in x 10ft 5in 7.75 x 3.20m Bedroom 18ft Oin x 9ft 11in 5.51m x 3.04m Bedroom 2 13ft 7in x 9ft 8in 4.15m x 2.95m Shower Room 7ft 6in x 6ft 10in 2.31m x 2.09m En-Suite 7ft 10in x 6ft 10in 2.39m x 2.09m 133 sq ft 12.4m2 Balcony* 888 sq ft 82.5m2 **Total Area**

*Not included in Total Area



Balcony*	284 sq ft	26.4m2
WC	3ft 3in x 6ft 10in	1.01m x 2.09m
Shower Room	7ft 6in x 6ft 10in	2.29m x 2.09m
Bedroom 2	11ft Oin x 10ft 1in	3.37m x 3.09m
Bedroom	11ft Oin x 11ft 11in	3.37m x 3.65m
Kitchen	10ft 5in x 7ft 6in	3.20m x 2.29m
Living/Dining Room	13ft 8in x 15ft 0in	4.17m x 4.59m
Dimensions		

Total Area	804 sq ft	74.7m2
Balcony*	284 sq ft	26.4m2
****	ore our x ore rour	11.0 1111 X Z.

*Not included in Total Area

29 31 29 31 26 25 20 21	Location (N)
23 22 2	29 31 27 28 32 26 25 24 23 22

1 Bedroom

First Floor



Apartment 24

2 Bedrooms

First Floor



Dimensions Living/Dining Room 16ft 11in x 12ft 6in 5.16m x 3.82m Kitchen 8ft 11in x 8ft 10in 2.74m x 2.70m Bedroom 12ft 8in x 11ft 8in 3.87m x 3.58m En-Suite 7ft 10in x 6ft 10in 2.39m x 2.09m WC 3ft 2in x 5ft 7in 0.97m x 1.72m 52 sq ft 4.9m2 Balcony* 651 sq ft 60.5m2 **Total Area**

*Not included in Total Area



Total Area	897 sq ft	83.4m2
Balcony*	46 sq ft	4.3m2
En-Suite	6ft 10in x 7ft 10in	2.09m x 2.39m
Shower Room	7ft 6in x 5ft 0in	2.29m x 1.53m
Bedroom 2	14ft 2in x 10ft 6in	4.34m x 3.21m
Bedroom	12ft Oin x 11ft 3in	3.66m x 3.43m
Kitchen	7ft 6in x 10ft 5in	2.29m x 3.20m
Living/Dining Room	18ft 4in x 13ft 8in	5.61m x 4.19m
Dimensions		

29 31 29 31 20 21 26 25 24 23 22

 $\mathbf{A}(\mathbf{N})$

Location

*Not included in Total Area

2 Bedrooms

First Floor



Apartment 26

2 Bedrooms

First Floor



Dimensions Living/Dining Room 18ft 4in x 13ft 1in 5.61m x 4.00m Kitchen 7ft 6in x 10ft 5in 2.29m x 3.20m 15ft 5in x 10ft 0in 4.71m x 3.05m Bedroom Bedroom 2 13ft 7in x 9ft 1in 4.16m x 2.78m Shower Room 7ft 6in x 6ft 10in 2.29m x 2.09m En-Suite 7ft 10in x 6ft 10in 2.39m x 2.09m Balcony* 52 sq ft 4.9m2

848 sq ft

78.8m2

*Not included in Total Area

Total Area

]	Location (N)
	29 31 29 31 20 21 26 25 24 23 22

Total Area	844 sq ft	78.5m2
Balcony*	137 sq ft	12.8m2
En-Suite	7ft 10in x 6ft 10in	2.39m x 2.09m
Shower Room	7ft 6in x 6ft 10in	2.29m x 2.09m
Bedroom 2	14ft 2in x 8ft 10in	4.34m x 2.71m
Bedroom	14ft 2in x 11ft 5in	4.34m x 3.48m
Kitchen	7ft 6in x 10ft 5in	2.29m x 3.20m
Living/Dining Room	18ft 5in x 11ft 10in	5.62m x 3.61m
Dimensions		

*Not included in Total Area

Location (N)
29 31 29 31 20 21 26 25 24 23 22

61

2 Bedrooms

First Floor



Apartment 28

2 Bedrooms

First Floor



Total Area	862 sq ft	80.1m2
Balcony*	46.2 sq ft	4.3m2
En-Suite	7ft 10in x 6ft 10in	2.39m x 2.09m
Shower Room	7ft 6in x 6ft 10in	2.29m x 2.09m
Bedroom 2	14ft 2in x 8ft 10in	4.33m x 2.71m
Bedroom	14ft 2in x 11ft 3in	4.33m x 3.45m
Kitchen	7ft 6in x 10ft 5in	2.29m x 3.20m
Living/Dining Room	18ft 4in x 11ft 10in	5.61m x 3.61m
Dimensions		

*Not included in Total Area

Loca	ation	▲ N
26	20 2	

*Not included in Total Area			
Total Area	922 sq ft	85.7m2	
Balcony*	107 sq ft	10m2	26 25
En-Suite	6ft 10in x 7ft 10in	2.09m x 2.39m	27 / 28
Shower Room	6ft 10in x 7ft 6in	2.09m x 2.29m	
Bedroom 2	11ft 9in x 8ft 7in	3.59m x 2.64m	29
Bedroom	9ft 8in x 13ft 1in	2.97m x 4.01m	
Kitchen/Living/Dining Room	21ft 3in x 16ft 9in	6.50m x 5.13m	
Dimensions			Location

29 31 28 32 26 25 24 23 22

 $\mathbf{A}(\mathbf{N})$

2 Bedrooms

First Floor



Apartment 30

2 Bedrooms

First Floor



Total Area	868 sq ft	80.7m2
Balcony*	47 sq ft	4.4m2
En-Suite	6ft 10in x 7ft 10in	2.09m x 2.39m
Shower Room	6ft 10in x 7ft 6in	2.09m x 2.29m
Bedroom 2	8ft 9in x 14ft 2in	2.69m x 4.33m
Bedroom	10ft 1in x 18ft 0in	3.08m x 5.51m
Kitchen	10ft 5in x 7ft 6in	3.20m x 2.29m
Living/Dining Room	13ft 3in x 18ft 4in	4.06m x 5.61m
Dimensions		

*Not included in Total Area

27 28 32 9 20 21 26 25 24 23 22

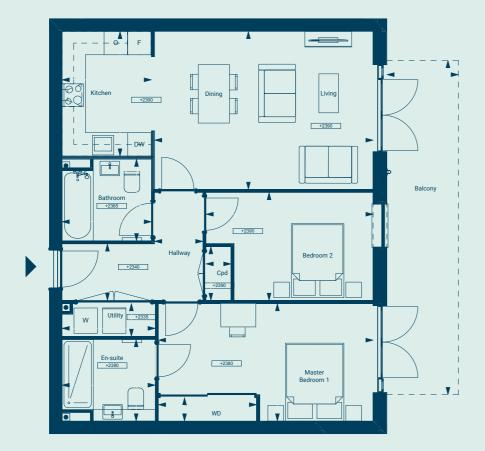
Dimensions		
Living/Dining Room	15ft 8in x 13ft1	4.79m x 4.01m
Kitchen	7ft 6in x 10ft 5in	2.29m x 3.20m
Bedroom	11ft 4in x 12ft 7in	3.47m x 3.86m
Bedroom 2	11ft 4 x 8ft 11in	3.47m x 2.72m
Shower Room	7ft 6in x 6ft 0in	2.29m x 1.85m
En-Suite	7ft 10in x 6ft 10in	2.39m x 2.09m
Balcony*	47 sq ft	4.4m2
Total Area	866 sq ft	80.5m2

*Not included in Total Area

	Location (N)
า	
n	30
n	29 31
ı	
1	27 28 32 20 21
n	26 25 24 21
	23 22

2 Bedrooms

First Floor



Apartment 32

1 Bedroom

First Floor



Dimensions Living/Dining Room 13ft 3in x 18ft 4in 4.05m x 5.61m Kitchen 10ft 5in x 7ft 6in 3.20m x 2.29m 9ft 10in x 18ft 0in 3.01m x 5.51m Bedroom Bedroom 2 9ft 1in x 14ft 0in 2.77m x 4.28m Shower Room 6ft 10in x 7ft 6in 2.09m x 2.29m En-Suite 6ft 10in x 7ft 10in 2.09m x 2.39m 17.9m2 Balcony* 192 sq ft

868 sq ft

80.7m2

*Not included in Total Area

Total Area

Location	▲ (N)
29 31 29 31 27 28 32 20 20 20 22 24 23	21 22 22

Total Area	711 sq ft	66.1m2	
Balcony*	54 sq ft	5.1m2	26 25
WC	6ft 6in x 4ft 1in	2.00m x 1.25m	27 / 28
En-Suite	6ft 10in x 7ft 10in	2.09m x 2.39m	
Bedroom	11ft 5in x 13ft 1in	3.50m x 4.01m	2
Kitchen	10ft 10in x 15ft 1in	3.32m x 4.60m	
Living/Dining Room	11ft 3in x 14ft 4in	3.45m x 4.37m	
Dimensions			Location

29 31 29 31 20 21 26 25 24 23 22

 $\mathbf{A}(\mathbb{N})$

67

66

*Not included in Total Area

2 Bedrooms

Second Floor



2 Bedrooms Second Floor



Dimensions

Total Area	990 sq ft	92m2
Balcony*	47 sq ft	4.4m2
En-Suite	7ft 10in x 6ft 10in	2.39m x 2.09m
Shower Room	7ft 6in x 6ft 10in	2.29m x 2.09m
Bedroom 2	14ft 1in x 9ft 8in	4.30m x 2.97m
Bedroom	18ft Oin x 11ft 2in	5.51m x 3.41m
Kitchen/Dining Room	23ft 11in x 10ft 5in	7.30m x 3.20m
Living	17ft 6in x 12ft 2in	5.34m x 3.71m
Difficusions		

Area	990 sq ft	92m2
У*	47 sq ft	4.4m2
te	7ft 10in x 6ft 10in	2.39m x 2.09m
r Room	7ft 6in x 6ft 10in	2.29m x 2.09m
om 2	14ft 1in x 9ft 8in	4.30m x 2.97m
om	18ft Oin x 11ft 2in	5.51m x 3.41m

$\mathbf{A}(\mathbf{N})$

Location

Dimensions

*Not included in Total Area

Total Area	914 sq ft	85m2
WC	4ft 11in x 5ft 11in	1.52m x 1.82m
En-Suite	6ft 11in x 7ft 10in	2.11m x 2.39m
Bedroom 2	14ft 5in x 10ft 0in	4.40m x 3.06m
Bedroom	14ft 6in x 9ft 8in	4.43m x 2.97m
Kitchen	6ft Oin x 12ft 2in	1.84m x 3.72m
Living Room	12ft 4in x 16ft 10in	3.78m x 5.14m

Location



42
41 43
39 40 44 33 38 37 36 74
35 34

*Not included in Total Area

— - — Ceiling 2.4m
— - — Ceiling 2.1m

Apartment 36

1 Bedroom

Second Floor



2 Bedrooms

Second Floor



Dimensions Living/Dining Room 16ft 7in x 14ft 10in 5.07m x 4.53m Kitchen 8ft 11in x 8ft 10in 2.74m x 2.70m Bedroom 13ft 0in x 11ft 3in 3.98m x 3.45m En-Suite 7ft 10in x 6ft 10in 2.39m x 2.09m WC 4ft 5in x 5ft6in 1.36m x 1.70m

663 sq ft

61.6m2

*Not included in Total Area

Total Area

Location	▲ N
42 41 43 44 44 44 33 38 37 36 35	

Total Area	897 sq ft	83.4m2
Balcony*	47 sq ft	4.4m2
En-Suite	6ft 10in x 7ft 10in	2.09m x 2.39m
Shower Room	7ft 6in x 5ft 0in	2.29m x 1.53m
Bedroom 2	13ft 11in x 10ft 6in	4.26m x 3.21m
Bedroom	12ft Oin x 11ft 3in	3.66m x 3.43m
Kitchen	7ft 6in x 10ft 5in	2.29m x 3.20m
Living/Dining Room	18ft 3in x 13ft 8in	5.57m x 4.19m
Dimensions		

*Not included in Total Area

Location (N)
42 43 44 44 44 44 44 33 38 37 36 35 34

2 Bedrooms

Second Floor



Apartment 38

2 Bedrooms

Second Floor



Dimensions Living/Dining Room 18ft 4in x 13ft 1in 5.61m x 4.00m Kitchen 7ft 6in x 10ft 5in 2.29m x 3.20m 15ft 5in x 10ft 0in 4.71m x 3.05m Bedroom Bedroom 2 13ft 7in x 9ft 1in 4.16m x 2.78m Shower Room 7ft 6in x 6ft 10in 2.29m x 2.09m En-Suite 7ft 10in x 6ft 10in 2.39 x 2.09m Balcony* 53 sq ft 5.0m2

850 sq ft

79m2

*Not included in Total Area

Total Area

Location (N)
42 41 43 44 44 44 33 36 35 34

Total Area	843 sq ft	78.4m2
Balcony*	45 sq ft	4.2m2
En-Suite	7ft 10in x 6ft 10in	2.39m x 2.09m
Shower Room	7ft 6in x 6ft 10in	2.29m x 2.09m
Bedroom 2	14ft 2in x 8ft 10in	4.34m x 2.71m
Bedroom	14ft 2in x 11ft 5in	4.34m x 3.48m
Kitchen	7ft 6in x 10ft 5in	2.29m x 3.20m
Living/Dining Room	18ft 5in x 11ft 10in	5.62m x 3.61m
Dimensions		

*Not included in Total Area

Location	▲ N
42 41 43 44 44 44 33 33 37 36 35 34	

2 Bedrooms

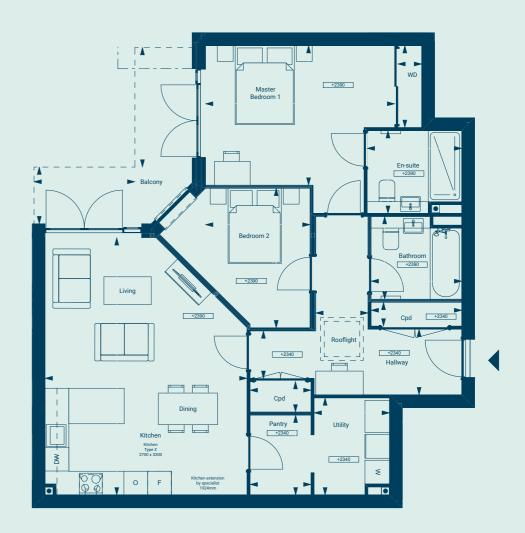
Second Floor



Apartment 40

2 Bedrooms

Second Floor



Dimensions Living/Dining Room 18ft 4in x 11ft 10in 5.61m x 3.61m Kitchen 7ft 6in x 10ft 5in 2.29m x 3.20m 14ft 2in x 11ft 3in 4.33m x 3.45m Bedroom Bedroom 2 14ft 2in x 8ft 10in 4.33m x 2.71m Shower Room 7ft 6in x 6ft 10in 2.29m x 2.09m En-Suite 7ft 10in x 7ft 10in 2.39m x 2.41m 47 sq ft Balcony* 4.4m2 **Total Area** 862 sq ft 80.1m2

*Not included in Total Area

Locat	ion	▲ (N)
39	41 43 44 44 44 44 44 44 44 44 44 44 44 44	33

*Not included in Total Area			
Total Area	1,019 sq ft	94.7m2	L
Balcony*	108 sq ft	10.1m2	38 37
En-Suite	6ft 10in x 7ft 10in	2.09m x 2.39m	39 7 40
Shower Room	6ft 10in x 7ft 6in	2.09m x 2.29m	
Bedroom 2	11ft 6in x 8ft 7in	3.53m x 2.64m	4
Bedroom	11ft 6in x 15ft 8in	3.53m x 4.78m	
Kitchen/Living/Dining Room	21ft 3in x 16.8in	6.50m x 5.10m	
Dimensions			Location

39 40 41 43 43 44 44 33 33 34 35 34

 $\mathbf{A}(\mathbb{N})$

— - — Ceiling 2.4m
— - — Ceiling 2.1m

Apartment 42

— - — Ceiling 2.4m
— - — Ceiling 2.1m

2 Bedrooms Second Floor 2 Bedrooms Second Floor





Total Area	862 sq ft	80.1m2
Balcony*	45 sq ft	4.2m2
En-Suite	6ft 10in x 7ft 10in	2.09m x 2.39m
Shower Room	6ft 10in x 7ft 6in	2.09m x 2.29m
Bedroom 2	8ft 9in x 14ft 2in	2.69m x 4.33m
Bedroom	9ft 10in x 18ft 0in	3.02m x 5.51m
Kitchen	10ft 5in x 7ft 6in	3.20m x 2.29m
Living/Dining Room	13ft 3inx 18ft 4in	4.04m x 5.61m
Dimensions		

41 43 43 44 44 43 33 38 37 36 35 34

Location

 $\mathbf{A}(\mathbf{N})$

otal Area	862 sq ft	80.1n

Living/Dining Room
Kitchen
Bedroom
Bedroom 2
Shower Room
En-Suite
Balcony*
Total Area

Dimensions

15ft 8in x 13ft 1in	4.79m x 3.99m	
7ft 6in x 10ft 5in	2.29m x 3.20m	
11ft 6in x 10ft 4in	3.51m x 3.16m	
11ft 6in x 8ft 9in	3.51m x 2.68m	
7ft 6in x 6ft 10in	2.29m x 2.09m	
7ft 10in x 6ft 10in	2.39m x 2.09m	
47 sq ft	4.4m2	

860 sq ft

4.4m2 **79.9m2**

42 41 43 44 44 44 43 39 30 30 31 31 31 31 31 31 31 31 31 31
--

 $\mathbf{A}^{\mathbb{N}}$

Location

*Not included in Total Area

*Not included in Total Area

— - — Ceiling 2.4m — - — Ceiling 2.1m Apartment 44

2 Bedrooms

Second Floor



2 Bedrooms

Second Floor



Dimensions

Total Area	943 sq ft	87.7m2
Balcony*	62 sq ft	5.8m2
En-Suite	6ft 10in x 7ft 10in	2.09m x 2.39m
Shower Room	6ft 10in x 7ft 6in	2.09m x 2.29m
Bedroom 2	8ft 10in x 14ft 0in	2.70m x 4.28m
Bedroom	9ft 10in x 18ft 0in	3.01m x 5.51m
Kitchen	10ft 5in x 7ft 6in	3.20m x 2.29m
Living/Dining Room	17ft 5in x 18ft 4in	5.32m x 5.61m
Difficusions		

42 41 43 39 40 44 44 33 38 37 36
35 34

Location

 $\mathbf{A}(\mathbf{N})$

943 sq ft 87.7m2 Kitchen/Living/Dining Room Bedroom Bedroom 2 Shower Room En-Suite

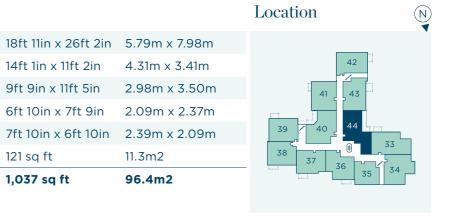
Dimensions

9ft 9in x 11ft 5in 2.98m x 3.50m 6ft 10in x 7ft 9in 2.09m x 2.37m 7ft 10in x 6ft 10in 2.39m x 2.09m Balcony* 121 sq ft 11.3m2 1,037 sq ft 96.4m2 **Total Area**

14ft 1in x 11ft 2in

4.31m x 3.41m

*Not included in Total Area



*Not included in Total Area



OPULENT SPECIFICATION

Specification

Kitchen

- Fully fitted Flawless range kitchen with a mix of floor and wall hung cabinets and white arabesque
- 20mm Silestone worktop
- Light Grey cabinet doors
- Abode duel handle swan neck taps & Pramis undermount sink
- Neff ceramic 4-ring hob
- Neff stainless steel oven with 'slide and hide' door

- Neff stainless steel microwave Bosch integrated fridge-freezer
- Fisher & Paykel single drawer integrated dishwasher
- Bosch washer dryer in utility cupboard
- Integrated bins for recycling and waste
- Lights underside of wall units
- Brushed chrome kitchen handles

Bathroom Shower Room

- Built in Cashmere coloured vanity unit with solid worktop
- Bathroom cabinet feature lighting with micro LED strip light
- Storage within under sink vanity unit
- Neutral ceramic tiling throughout
- Kaldewei bath with anti-slip base and fixed bath screen

- Vado chrome brassware mixer taps, shower head, handset hose, shower thermostatic valve
- JT Fusion rectangle anti-slip shower trays
- Chrome heated towel rails
- Ceiling LED downlights
- · Mechanical extract ventilation
- Chrome grab bar handles

Interior finishes

- Built in wardrobes to all master bedrooms with hanging rail and hat shelf
- Corma Primo Utra Carpets in bedrooms
- Karndean to kitchens, hallways and other living spaces
- UPVC Double glazed windows, doors and Juliet balconies

Electricals

- Programmable thermostat
- Pendant light in bedrooms, LED spotlights throughout
- Kitchen under cabinet lighting
- Shaver socket located in the bathroom
- Telephone data points in living room and bedrooms
- Electric 5amp double white sockets
- Video door entry with handset and integrated screen

Security

- Video door entry system to every apartment
- Tunstall call centre for out of hours
- Smoke detectors/ fire alarms ring in every apartment
- Burglary intruder alarm to ground floor and Lower Ground floor apartments

Car Parking

 On-site allocated car parking (some with electrical points)

Heating and cooling

- GSHP units
 within individual
 apartments providing
 heating and cooling
- Mechanical ventilation throughout the apartment

Peace of mind

- 999 year lease
- All apartments benefit from a 10 year Premier Guarantee building warranty
- Lifts to apartment floors

Homeowners' amenities

- Communal lounge and kitchenette with large external terrace
- Landscaped gardens
- Onsite Lifehost (5 days a week)
- Guest suite
- Cage storage facilities (rentable)
- Buggy store

Our assurance to you

THE PEGASUS PROMISE

We at Pegasus are responsible for taking care of all the external building maintenance, buildings insurance and communal utility bills. We also ensure all the shared areas are meticulously cleaned and maintained. Our dedicated team of friendly and approachable Lifehosts work to ensure the support provided is always tailored to owners' needs.

CONTACT

If you'd like to find out more about Lymington Gate and keep up with the latest news, please contact:

O1590 615 288 lymington@lifestory.group lifestory.group/lymington-gate

Stanford Hill Lymington SO41 8DE

Lymington Gate is available exclusively to those enjoying life over 60.

Important Notice: These details are intended to give a general indication of the proposed development and floor layouts and are believed to be correct at the time of printing. Pegasus and its subsidiary and associated companies with the Lifestory Group reserve the right to make any changes thought necessary to the development, individual specifications or floor layouts at any time. The content of this brochure does not constitute an offer or form any contract or an inducement of any such contract. All dimensions scaled from architect's drawings. Final dimensions may vary slightly.

