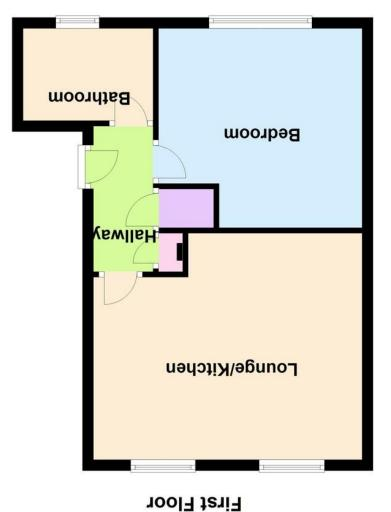






NOT TO SCALE: THIS IS AN APPROXIMATE GUIDE TO THE RELATIONSHIP BETWEEN ROOMS



"How does this help me?"


The motivated vendor of this property has provided their solicitor with all the paperwork required to enable a contract to be sent to the buyer's solicitor upon an offer being agreed.

In doing so it should help with a quicker move and

avoid unnecessary delays and costs from the outset.

*Please note that on occasion the EPC may not be available due to reasons beyond our control, the Regulations state that PEC must be researched within 22 days of Initial marketing of the property. Therefore we recommend that you regularly monitor our website or email us for updates. Please feel free to relay this to your Solicitor or License Conveyor.

If you require the full EPC certificate direct to your email address please contact the sales branch marketing this property and they will email the EPC certificate to you in a PDF tormat



Boldmere | 0121 321 3991








- •NO UPWARD CHAIN
- •WELL PRESENTED THROUGHOUT
- MASTER BEDROOM
- •FITTED KITCHEN
- BATHROOM
- •DOUBLE GLAZED WHERE SPECIFIED



















Property Description

Green and Company are delighted to bring to market this beautifully presented, first floor apartment which would be ideal for a firrst time buyer or buy to let investor. In brief the accommodation comprises hallway, lounge/kitchen/diner, double bedroom and bathroom. The property benefits from allocated parking, double glazing (where specified), and no upward chain. The location offers great access to both Erdington and Sutton Coldfield Centres as well as an easy commute into Birmingham City Centre.

The property is approached via a pathway leading to secure communal entrance door with intercom access.

HALLWAY Having two built-in storage cupboards, wall mounted electric heater and doors off to the following accommodation:-

OPEN PLAN LOUNGE/DINING AREA/KITCHEN 15' 8" max \times 13' 2" max (4.78m \times 4.01m) Having two double glazed windows to front elevation, and wall mounted electric heater. The kitchen area is fitted with a range of high gloss wall and base level units with work surface over, incorporating a stainless steel sink with drainer and mixer tap, integrated oven, hob and extractor fan, space and plumbing for automatic washing machine and space for further white goods.

MASTER BEDROOM 12' 3" max x 12' 7" max 9' 5" min $(3.73 \, \text{mx} \, 3.84 \, \text{m})$ Having double glazed window to rear elevation, wall mounted electric heater.

BATHROOM Having double glazed opaque window to rear, heated towel rail, and complementary tiling to walls. The bathroom is fitted with a suite comprising low flush wc, pedestal hand wash basin, and panelled bath with shower over.

OUTSIDE There is visitor parking along with secure allocated parking accessed via secure gates.

Council Tax Band A - Birmingham City Council

 ${\it FIXTURES\ AND\ FITTINGS\ as\ per\ sales\ particulars.}$

TENURE

The Agent understands that the property is leasehold with approximately 110 years remaining. Service Charge is currently running at approximately £1300 per annum and is reviewed (to be confirmed). The Ground Rent is currently running at £175 per annum and is reviewed (to be confirmed). However we are still awaiting confirmation from the vendors Solicitors and would advise all interested parties to obtain verification through their Solicitor or Surveyor.

GREEN AND COMPANY has not tested any apparatus, equipment, fixture or services and so cannot verify they are in working order, or fit for their purpose. The buyer is strongly advised to obtain verification from their Solicitors or Surveyor. Please note that all measurements are approximate. If you require the full EPC certificate direct to your email address please contact the sales branch marketing this property and they will email the EPC certificate to you in a PDF format

WANT TO SELL YOUR OWN PROPERTY?
CONTACT YOUR LOCAL GREEN & COMPANY BRANCH ON 0121
321 3991