

WESTERN GATE

SWINDON

AN EXCITING NEW DEVELOPMENT OF 2, 3 & 4-BEDROOM HOMES







mage opposite shows an aerial iew of the location, with a D computer generated site lan superimposed in position. his is for illustrative purposes inly and is not intended to be scaled or used to indicate pecific boundaries. Features hay vary subject to changes in pecification/olanning.





WELCOME TO WESTERN GATE

Discover the perfect balance between urban convenience and green open space at **Western Gate**.

Situated in the southwest corner of Swindon, between the renowned Great Western Hospital and the beautiful Coate Water Country Park, with easy access to the M4, this exclusive new development of 2, 3 and 4-bedroom homes enjoys a fantastic location.

PROUD HISTORY





Swindon was transformed in the 1800s from a small market town to a thriving railway hub, with the arrival of The Great Western Railway in 1843.

The railway engineering complex was one of the largest in the world at its peak, bringing with it pioneering amenities including the UK's first lending library and a 'cradle-to-grave' healthcare centre that was later used as a blueprint for the NHS.

For a journey back in time, the STEAM Railway Museum off Kemble Drive in the Rodbourne area of town celebrates Swindon's historical significance and provides a fascinating insight into the golden age of steam. Today, the McArthurGlen Designer Outlet is housed in the renovated former railways works, whilst the Brunel Shopping Centre bears the name of the famous engineer who brought the railways to the Swindon.

The new homes at Western Gate enjoy easy access to the wealth of facilities and modern amenities in this vibrant town. Everything you need is close at hand, from the delightful Old Town, with its array of independent boutiques, charming cafés and traditional pubs, to the bustling town centre which provides a diverse range of shopping destinations, along with many dining and entertainment options.

Discover a variety of high-street brands, designer boutiques, and popular eateries at both the Brunel Shopping Centre and the Regent Circus Shopping Centre in the heart of town.

From fashion and electronics to homeware and DIY, Greenbridge Retail Park offers a one-stop shopping destination and is also home to Swindon's Empire Cinema.

Here you will also find a variety of dining options including coffee shops, fast food, and restaurants that are open until late, all with ample free parking. Supermarkets in the town include Waitrose, Sainsbury's, Morrisons, Aldi and Co-op and there is also a Tesco Express just a 10 minute walk from the development.

O U T D O O R S

t's easy to embrace the outdoors from your new home at Western Gate. The stunning Coate Water Country Park offers acres of green open space just a stone's throw away. With its tranquil beauty, serene lakes, and enchanting woodlands, this sprawling park is a gateway to countless adventures, from leisurely strolls along the lakeside to picnics, birdwatching, fishing and more. The park is a playground for all ages and also offers a splash park, miniature railway and children's play area.

You only need to travel just a little further afield and you can be in the beautiful Cotswolds in just 20 minutes. To the south, you also have the North Wessex Downs Area of Outstanding Natural Beauty right on your doorstep.







SPORT

AND LEISURE

The town is home to Swindon Wildcats, a top professional ice hockey team that plays in the National Ice Hockey League and is based at the Better Link Centre ice rink. There is also Swindon Town FC, a professional football club based in the town. Known as "The Robins", the team currently compete in EFL League Two. Since 1896, the club has played its home matches at the County Ground, which has a capacity of over 15,000.

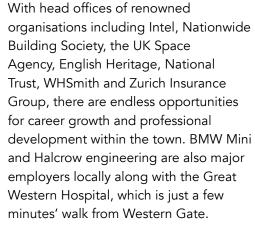
For your own fitness and well-being, you'll be spoilt for choice, with the Better Link Centre offering a gym, fitness studio, swimming pool, trampoline park and soft

play, in addition to the ice rink. There is also the Croft Sports Centre which provides a variety of sports activities for the whole community, including fitness classes, outdoor pitches, a multi-purpose sports hall, squash and a mini-gym, along with room hire for functions and parties.

The town is also home to a David Lloyd fitness club, the Delta Tennis Centre, the Dorcan recreation Complex and the New College Sports Centre. The renowned Health Hydro, currently under refurbishment and due to reopen late 2024, is the only original Victorian swimming pool and Turkish baths in southwest England.

A THRIVING

Swindon serves as a regional centre for businesses and boasts a thriving tech and pharmaceutical sector, attracting cutting-edge companies and fostering innovation.





EXCELLENT



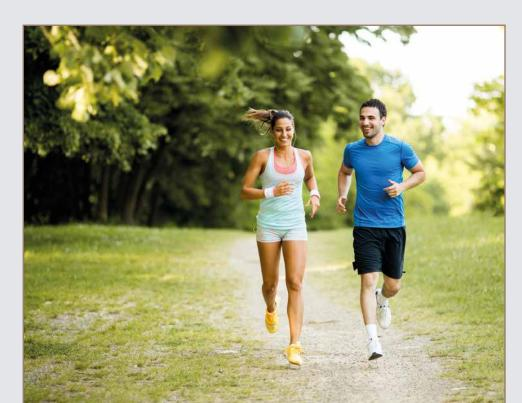
An ideal place to raise a family, primary schools nearby include the recently opened Badbury Park Primary School just a 10 minute walk away on Rainscombe Road and the Ofsted 'Good' rated OakTree Nursery and Primary School just over a mile away in Priory Road.

Secondary schools in the area include the Dorcan Academy, Ridgeway School and Sixth Form College, Commonweal School and the Swindon Academy, all Ofsted 'Good' rated. For further education, the New College Swindon's Queen's Drive Campus is less than 2 miles from Western Gate.

A SENSE OF COMMUNITY

Building more than just houses, we are creating an exciting new community here at Western Gate. Engage with like-minded neighbours through various community events, or simply relax and unwind in the beautifully landscaped central area of green open space, complete with children's playground, at the heart of the development.

Experience the pleasure and peace of mind of belonging to a close-knit neighbourhood, where friendships are forged and new memories are made. Contact us today to learn more about our new homes at this extraordinary new development.





THE DEVELOPMENT



Balina 16

Bushmills 46, 47

Bushmills Ginnel 48

3-bedrooms

Plots

Cookstown 53, 58

Cavan 30, 31, 32*, 34, 35, 36, 59, 60, 61

Strangford 28, 29, 41, 42

Ballymena 3

Carlow 26, 27, 43*, 44, 45, 50, 51, 52, 62, 63, 64, 65

4-bedrooms Plots

Greystones 37, 38, 39, 40, 54, 55, 56, 57, 66, 67, 68, 69

Grange 10, 11, 12, 13, 14, 15

Limerick 49

Katesbridge 70

A Affordable Housing

V Visitor Parking

BCP Bin Collection Point

LEAP Local Equipment Area of Play

SS Sub Station

Sheds



THE			Ginnel									
SPECIFICATION	Balina	Bushmills	Bushmills Gi	Cookstown	Cavan	Strangford	Ballymena	Carlow	Greystones	Grange	Limerick	Katesbridge
HEATING												
Gas fired central heating with combination boiler												
Gas fired central heating with boiler and cylinder												
Dual zone heating												
EXTERNAL FEATURES												
UPVC windows with double glazing. Colour grey outside / white inside. Window style as planning approval												
UPVC 'French style' patio doors to patio area. Colour grey outside / white inside												
Composite or UPVC main entrance front door with letter plate, door viewer and chain. Colour grey outside / white inside												
Main entrance outside light with PIR sensor and mains wired doorbell (any other external lighting locations shown on drawings are wiring only)	-			•	•	•	٠	•		•	•	
KITCHEN / UTILITY												
Fitted kitchen with choice of colour of unit doors with laminate worktop in kitchen – development specific choice. Standard range with uplift options	-					-		•		•		_
Zanussi appliances												
4 burner gas hob												
Integrated double oven in tall housing												
Built under single oven												
Built under double oven												
Glass splash back to hob where design permits												
Space only for freestanding fridge and freezer												
Extractor fan to hob												
Fitted kitchen base unit – potential location for future dishwasher												
Space for washing machine in kitchen												
Inset composite one and a half bowl sink with mixer tap in kitchen												
BATHROOM / ENSUITES												
Ideal Standard sanitary ware with chrome fittings												
Main bedroom ensuite shower enclosure – Idealrain shower with riser rail shower												
Ensuite 2 shower enclosure - Ideal Standard shower with riser rail only												
Main bathroom – bath with hair rinse station only												
Main bathroom with exposed shower station over bath and glass shower screen and fully tiled walls to showering area												
Standard panel radiator to main bathroom / ensuites												
Chrome towel rail to ensuite 1												

	Balina	Bushmills	Bushmills Ginnel	Cookstown	Cavan	Strangford	Ballymena	Carlow	Greystones	Grange	Limerick	Katesbridge
Cloakroom ceramic wall tiling splashback to basin												
Ceramic wall tiling – half height to some walls with sanitary furniture in bathroom / ensuite where applicable (plot specific development)				•	٠	•	٠	•	٠	-		
Ceramic wall tiling – full height tiling to walls of separate ensuite shower enclosure												
Ceramic wall tiling – full height tiling to walls bath and half height to some walls with sanitary ware furniture in bathroom												
INTERIOR FEATURES												
Plasterboard ceilings and walls finished in contract matt white emulsion												
MDF architraves and skirtings finished in white with chrome ironmongery												
Wardrobes to bedroom 1 or 2												
ELECTRICAL FEATURES												
LED recessed downlights in kitchen, bathroom and en-suite where applicable – pendant / batten lights with energy efficient lamps to remaining rooms		•	٠	٠	•		•	•		-	•	
White electrical fittings, switches and sockets, USB socket to kitchen and bedroom 1												
Shaver point to main bedroom ensuite 1												
Shaver point to main bathroom												
Niche low level low lumen PIR sensor light to ensuite												
Mains wired smoke detectors (or Carbon Monoxide / heat detectors where required) with battery back up												
TV aerial point to living room and master bedroom												
2 way lighting to master bedroom												
GARDEN, PATHS & DRIVEWAY												
Riven paving slabs to main entrance door (plot specific locations)												
Riven paving slabs to side paths and patio areas (plot specific locations)												
Tarmacadam or block paviours to car driveways / parking to properties (refer to external materials plot specific locations)												
Landscape front gardens. Topsoil only to rear garden, for purchaser contractor to prepare for any turfing (refer to external landscape designs)			٠	•	٠		•	•		-	-	
Outside tap												
WARRANTY												
NHBC Buildmark Warranty												

Fibre network provision to development. Rear garden slopes will be a maximum of 1:9 and gardens may have retaining structures / steps insitu to achieve this. Front and rear gardens will have drainage inspection chambers insitu – locations / drawing 'as built' designs may vary. Topsoil is laid to min 100mm using topsoil from the development. Purchaser landscaping company will be responsible for final soil grading, stone picking, raking and levelling. Driveway parking space and front garden may not be delineated, boundary lines will be on be undersooned in the proving surface water to gardens may be experienced at times of high rainfall. This is normal and should not cause concern as ground improves with ecological and planting process. A period of time following construction activity is required for ecological and entering to the development you may not have connectivity due to the service provider needing to connect the development.

Lagan Homes reserves the right to change or substitute products of similar quality affected by supply chain issues. Choices are dependent on stage of construction, please ask the Sales Advisor for details. This specification is for guidance only. We recommend that you inspect the full specification prior to reservation and confirm all details with the Sales Advisor at point of purchase. Specification is correct at the time of printing. Please note TV and telephone points only are provided, purchaser to arrange own connections, including extensions.



omputer generated images represent interiors of typical housetypes at the development. These are for illustrative purposes only and show indicative fixtures, fittings and furnishings. Please ask the Sales Advisor for details of specific plots.







SUSTAINABLE ENVIRONMENT



As an established residential developer, sustainability is the greatest challenge facing our industry today and at Lagan Homes we recognise that everything we do has an impact on both people and the environment.

We take pride in fulfilling our duty to operate as a responsible business and aim to continuously reduce our environmental impact, which is reflected in the way we design and build our homes leading to a reduction in our carbon footprint every year.

Increasingly, we employ green construction methods by reducing, recycling and re-using waste, to optimise resources and minimise disruption. Our building materials are responsibly sourced and we aim to ensure that our homes and communities are built in a way that is respectful of the plants and wildlife in the surrounding area.

Our new homes are designed with energy efficiency as a key consideration, using the latest technologies, methods and materials to help cut down carbon emissions. Such as:



Good levels of insulation



Quality construction on-site



High-efficiency heating systems



Energy efficient appliances



Low energy lighting



Save £2,200 on energy bills*

In turn these measures help to improve the quality of life for our customers by significantly reducing the cost it takes to run a new home in one of our newly created communities.

Every effort is made to combine the character of our exteriors with that of their locations. When buying a newbuild home with Lagan Homes you can be certain that alongside the thoughtful design and high-quality specification, your home has been created to maximise energy efficiency. 100% of all our homes built in 2022 were rated EPC B or above, and by buying a new build home this will help reduce carbon emissions by more than 2.2 tonnes a year. On average this could mean as a new home owner you could save £2,200 on energy bills a year compared to an older house, keeping you warm in winter and saving you money for the more enjoyable things in life.

* Energy saving figures quoted are provided by the Home Builders Federation (HBF) Energy Report "Watt a Save" Updated July 2023 Photographs show typical show home interiors from previous developments.





WHY CHOOSE

LAGAN

Lagan Homes is a family company with over 40 years' experience of building well designed quality homes to the highest standards. We are committed to creating sustainable communities and environments for generations to enjoy.

Customer Care

Our passion for customer care ensures we deliver a prompt and friendly customer experience, which includes our emergency out of hours call service.

Environmental

Our new homes are built with the latest energy efficient technology and environmental considerations.

Safety and Security

Double glazing, window locks*, multipoint locking system to main doors, smoke / heat / carbon monoxide detector to current electrical requirements, to provide peace of mind. (*window locks to ground floor).

New Home Warranty

All homes at Western Gate come with a 10 Year NHBC warranty, with the first 2 years provided by Lagan Homes' customer care team.

Two Year Warranty

Every new Lagan home comes with a two year customer care warranty subject to NHBC guidelines.

Your New Home

Home owners have the satisfaction of knowing that Western Gate represents a team effort involving the dedication, commitment and expertise of our finest architects and craftsmen. Please see our detailed specification.

5 Star Home Builder

Awarded the prestigious 5 star rating for customer satisfaction by Home Builders Federation.





Privately family owned homebuilder



Experienced team



Eco-friendly design and construction methods



6000+ homes built since 1983



9 live sites

OPTIONAL EXTRAS

We recognise that may have unique requirements, so in addition to our generous standard specification, we offer a range of **optional** extras to enhance your new home.

Tailor your home to your unique requirements with our range of options and extras available subject to the build stage. These can then be included during the construction process to ensure that your home is just the way you want it on the day you move in.

Optional extras will depend upon the stage of build but can include:


- Kitchen unit, worktop and lighting upgrades
- Bathroom upgrades and extra tiling
- Fitted carpets, floor tiling and Karndean flooring
- Extra electrical, lighting and BT points
- Additional wardrobes







Sales Advisor for full details and pricing





...well designed quality homes to the **highest standards**

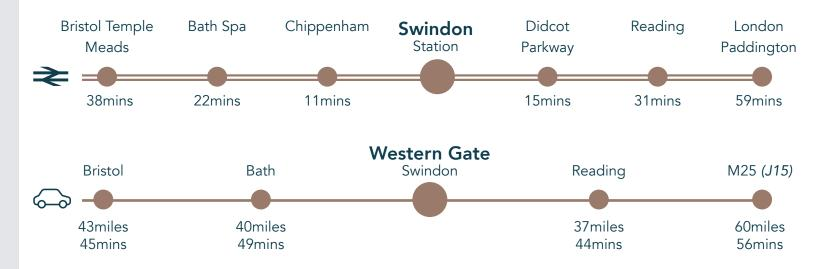


CONNECTIVITY

Western Gate benefits from fantastic road and rail links, with easy access to major motorway networks and public transport options. With the M4 motorway just minutes away, via the A419 Marlborough Road, you can either head east towards the M25 and London or west to Bristol. Historic Bath is only 40 miles away, the renowned university city of Oxford is just 34 miles northeast via the A420 and Reading is around 38 miles along the M4.

As you would expect with its Great Western rail history, Swindon's rail links are second to none, making it an ideal location for commuters. Swindon station provides direct access to London Paddington station in just under an hour, for either work or leisure travel. There are also regular trains to Bristol Temple Meads station in as little as 38 minutes, Bath Spa in 22 minutes and Reading in around 31 minutes.









THE STRANGFORD

PLOTS 28, 29, 41, 42

A stylish **3 bedroom home** with open plan kitchen dining space with French doors leading out onto the garden

Ground Floor

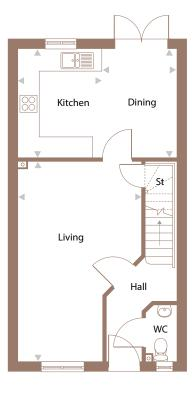
Living	5,857mm x 3,635mm	19′ 3″ x 11′ 11″
Dining	3,154mm x 2,180mm	10′ 4″ × 7′ 2″
Kitchen	3,154mm x 2,448mm	10' 4" × 8' 0"

WC

First Floor

Bedroom 1	3,316mm x 2,688mm	10′ 11″ × 8′ 10′
Ensuite		
Bedroom 2	4,124mm x 2,428mm	13′ 6″ x 8′ 0″
Bedroom 3	3,184mm x 2,113mm	10′ 5″ x 6′ 11″
Bath		

Plans are not to scale. All dimensions are approximate and should not be used for carpets, appliance spaces or furniture. Maximum dimensions are shown by arrows on plan. Lagan Homes has a policy of continuous improvement and individual features may vary from time to time. L = Linen, W = Wardrobe.



GROUND FLOOR



FIRST FLOOR









A delightful **4 bedroom family home** with open plan kitchen and dining area, and wardrobes to bedroom 1

Ground Floor

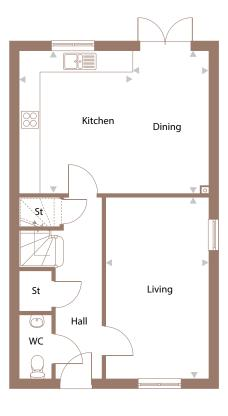
Living	5,283mm x 3,015mm	17′ 4″ x 9′ 11″
Dining	4,145mm x 2,228mm	13′ 7″ × 7′ 4″
Kitchen	4,145mm x 3,300mm	13′ 7″ × 10′ 10″

WC

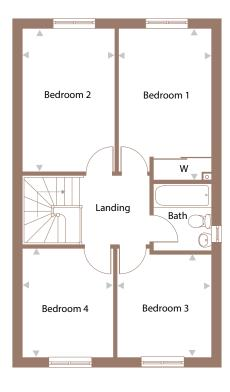
First Floor

Bedroom 1	4,399mm (max) x 2,713mm	14′ 5″(max) x 8′ 11′
Bedroom 2	4,177mm x 2,728mm	13′ 8″ × 8′ 11″
Bedroom 3	2,988mm x 2,778mm	9′ 10″ × 9′ 1″
Bedroom 4	3,171mm x 2,662mm	10′ 5″ × 8′ 9″
Bath		

Plans are not to scale. All dimensions are approximate and should not be used for carpets, appliance spaces or furniture. Maximum dimensions are shown by arrows on plan. Lagan Homes has a policy of continuous improvement and individual features may vary from time to time. W = Wardrobe.







FIRST FLOOR









An impressive **4 bedroom family home** with large entrance hall, open
plan kitchen dining area and ensuite to
bedroom 1

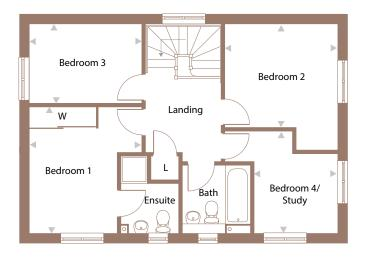
Ground Floor

Living	6,090mm x 3,250mm	20' 0" x 10' 8"
Dining	3,250mm x 3,144mm	10′ 8″ x 10′ 4″
Kitchen	3,250mm x 2,946mm	10′ 8″ × 9′ 8″
\\/C		

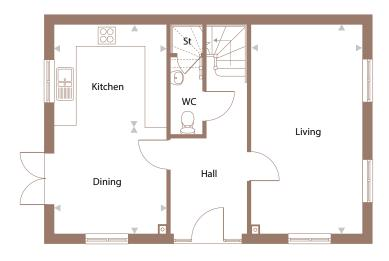
First Floor

Bedroom 1	3,713mm x 3,312mm	12′ 2″ x 10′ 10″
Ensuite		
Bedroom 2	3,282mm x 3,005mm	10′ 9″ x 9′ 10″
Bedroom 3	3,312mm x 2,289mm	10′ 10″ × 7′ 6″
Bedroom 4/		
Study	2,454mm x 2,348mm	8′ 1″ x 7′ 8″
Bath		

Plans are not to scale. All dimensions are approximate and should not be used for carpets, appliance spaces or furniture. Maximum dimensions are shown by arrows on plan. Lagan Homes has a policy of continuous improvement and individual features may vary from time to time. L = Linen, W = Wardrobe.



FIRST FLOOR



GROUND FLOOR







THE GREYSTONES

PLOTS 37, 38, 39, 40, 54, 55, 56, 57, 66, 67, 68, 69

An imposing **2.5 storey** 4 bedroom family home with open plan kitchen and dining room and a fabulous main bedroom suite with ensuite shower room and wardrobes

Ground Floor

Living	4,980mm x 2,789mm	16′ 4″ x 9′ 2″
Dining	3,610mm x 2,099mm	11′ 10″ x 6′ 11″
Kitchen	2,866mm x 2,534mm	9′ 5″ x 8′ 4″
VV/C		

First Floor

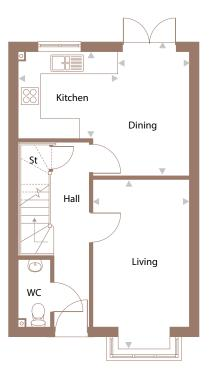
Bedroom 2	4,113mm x 2,789mm	13′ 6″ × 9′ 2″
Bedroom 3	3,803mm x 2,789mm	12' 6" × 9' 2"
Bedroom 4/		
Study	2,534mm x 2,088mm	8' 4" × 6' 10"

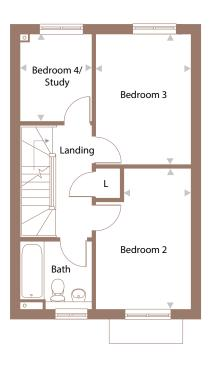
Bath

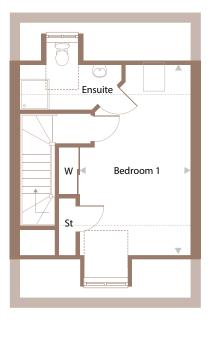
Second Floor

Bedroom 1 5,626mm x 3,244mm 18' 6" x 10' 8" Ensuite

Plans are not to scale. All dimensions are approximate and should not be used for carpets, appliance spaces or furniture. Maximum dimensions are shown by arrows on plan. Lagan Homes has a policy of continuous improvement and individual features may vary from time to time. L = Linen, W = Wardrobe.







GROUND FLOOR

FIRST FLOOR

SECOND FLOOR





THE GRANGE

PLOTS 10, 11, 12, 13, 14, 15

A spacious **3 storey townhouse** with open plan living, dining and kitchen space, 4 bedrooms with 2-ensuites

Ground Floor

Living	5,151mm x 2,789mm	16′ 11″ x 9′ 2″
Kitchen	3,527mm x 2,875mm	11′ 7″ x 9′ 5″
Dining	2,534mm x 2,090mm	8′ 4″ × 6′ 10″
1440		

WC

First Floor

Bedroom 2	4,965mm x 4,663mm (max)	16' 3" x 15' 4" (max)
-----------	-------------------------	-----------------------

Bedroom 4/

Study 3,253mm x 2,050mm 10′ 8″ x 6′ 9″

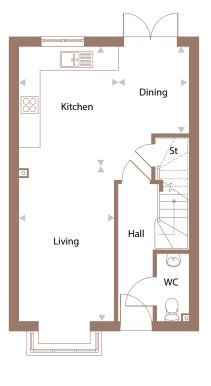
Bath

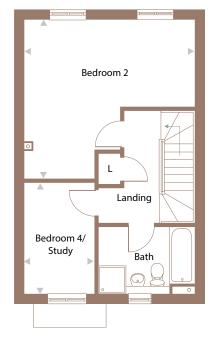
Second Floor

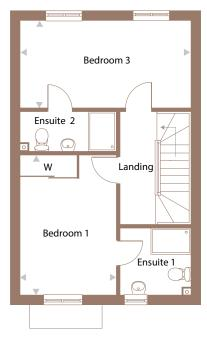
Bedroom 1	4,098mm x 2,789mm	13′ 5″ x 9′ 2″
Ensuite 1		
Bedroom 3	4,965mm x 2,534mm	16′ 3″ × 8′ 4″

Ensuite 2

Plans are not to scale. All dimensions are approximate and should not be used for carpets, appliance spaces or furniture. Maximum dimensions are shown by arrows on plan. Lagan Homes has a policy of continuous improvement and individual features may vary from time to time. L = Linen, W = Wardrobe.







GROUND FLOOR

FIRST FLOOR

SECOND FLOOR









PLOTS 53, 58

A double fronted **3 bedroom family home** with dual aspect living room and stunning main bedroom suite

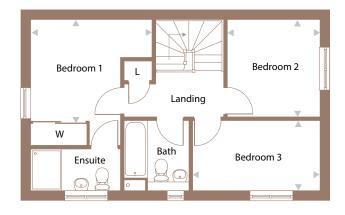
Ground Floor

Living	4,965mm x 3,162mm	16′ 3″ × 10′ 4″
Dining	3,541mm x 2,083mm	11′ 7″ × 6′ 10″
Kitchen	3,541mm x 2,882mm	11′ 7″ × 9′ 5″
WC		

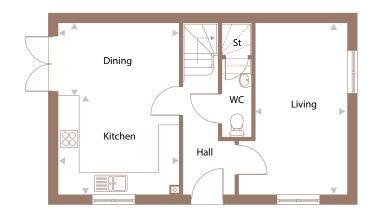
First Floor

Bedroom 1	3,685mm x 3,541mm	12′ 1″ × 11′ 7′
Ensuite		
Bedroom 2	2,833mm x 2,713mm	9′ 4″ x 8′ 11″
Bedroom 3	3,731mm x 2,045mm	12′ 3″ x 6′ 8″
Bath		

Plans are not to scale. All dimensions are approximate and should not be used for carpets, appliance spaces or furniture. Maximum dimensions are shown by arrows on plan. Lagan Homes has a policy of continuous improvement and individual features may vary from time to time. L = Linen, W = Wardrobe.



FIRST FLOOR



GROUND FLOOR









PLOTS 30, 31, 32*, 34, 35, 36, 59, 60, 61

A delightful **3 bedroom home** with spacious kitchen dining space and ensuite and wardrobes to bedroom 1

Ground Floor

Living	4,628mm x 3,224mm	15′ 2″ x 10′ 7″
Dining	2,463mm x 2,389mm	8′ 1″ x 7′ 10″
Kitchen	3,398mm x 2,463mm	11′ 2″ × 8′ 1″
WC		

First Floor

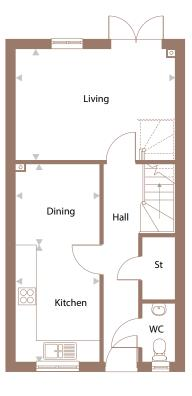
Bedroom 1	4,129mm x 2,496mm	13′ 7″ x 8′ 2″
Ensuite		
Bedroom 2	3,006mm x 2,496mm	9′ 10″ x 8′ 2″
Bedroom 3	3,674mm x 2,045mm	12′ 1″ x 6′ 8″
Bath		

First Floor - Cavan Ginnel

Bedroom 1	4,129mm x 3,818mm	13′ 7″ x 12′ 6″
Ensuite		
Bedroom 2	3,818mm x 3,006mm	12′ 6″ x 9′ 10″
Bedroom 3	3,674mm x 2,045mm	12′ 1″ x 6′ 8″
Bath		

^{*}Please note, this plot has an alternative first floor layout. Please ask the Sales Advisor for details of specific plots.

Plans are not to scale. All dimensions are approximate and should not be used for carpets, appliance spaces or furniture. Maximum dimensions are shown by arrows on plan. Lagan Homes has a policy of continuous improvement and individual features may vary from time to time. L = Linen, W = Wardrobe.







FIRST FLOOR



FIRST FLOOR

Cavan Ginnel Plot 32









PLOTS 26, 27, 43*, 44, 45, 50, 51, 52, 62, 63, 64, 65

An attractive **3 bedroom home** featuring a spacious living room with French doors opening into the garden

Ground Floor

Living	4,853mm x 3,881mm	15′ 11″ x 12′ 9″
Dining	3,148mm x 2,513mm	10′ 4″ × 8′ 3″
Kitchen	2,513mm x 2,430mm	8′ 3″ × 8′ 0″
WC.		

First Floor

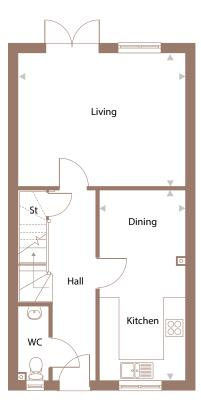
Bedroom 1	4,956mm x 2,573mm	16′ 3″ × 8′ 5″
Ensuite		
Bedroom 2	3,321mm x 2,543mm	10′ 11″ × 8′ 4″
Bedroom 3	3,911mm x 2,193mm	12′ 10″ × 7′ 2″
Bath		

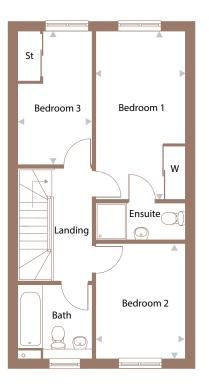
First Floor - Carlow Ginnel

Bedroom 1	4,986mm x 3,895mm	16′ 4″ × 12′ 9″
Ensuite		
Bedroom 2	3,865mm x 3,191mm	12′ 8″ x 10′ 6″
Bedroom 3	3,911mm x 2,193mm	12′ 10″ x 7′ 2″
Rath		

^{*}Please note, this plot has an alternative first floor layout. Please ask the Sales Advisor for details of specific plots.

Plans are not to scale. All dimensions are approximate and should not be used for carpets, appliance spaces or furniture. Maximum dimensions are shown by arrows on plan. Lagan Homes has a policy of continuous improvement and individual features may vary from time to time. L = Linen, W = Wardrobe







GROUND FLOOR

FIRST FLOOR

FIRST FLOOR

Carlow Ginnel Plot 43









PLOTS 46, 47

An attractive home with open plan kitchen dining space and **two generous** sized double bedrooms

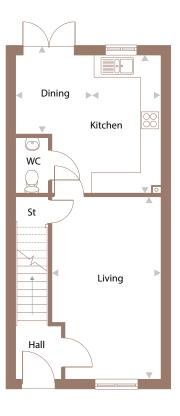
Ground Floor

WC

First Floor

Bedroom 1 3,520mm x 3,284mm 11' 7" x 10' 9" Bedroom 2 4,220mm x 3,900mm 13' 10" x 12' 10" Bath

Plans are not to scale. All dimensions are approximate and should not be used for carpets, appliance spaces or furniture. Maximum dimensions are shown by arrows on plan. Lagan Homes has a policy of continuous improvement and individual features may vary from time to time. W = Wardrobe.







FIRST FLOOR







An attractive home with open plan kitchen dining space and **two generous** sized double bedrooms

Ground Floor

Living 4,099mm x 3,045mm 13′ 5″ x 10′ 0″

Kitchen 4,153mm x 1,950mm 13′ 7″ x 6′ 5″

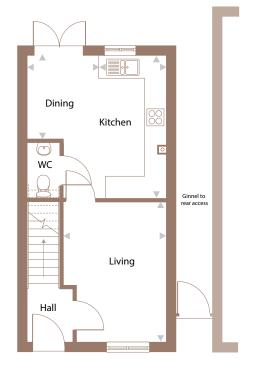
Dining 2,390mm x 2,088mm 7′ 10″ x 6′ 10″

WC

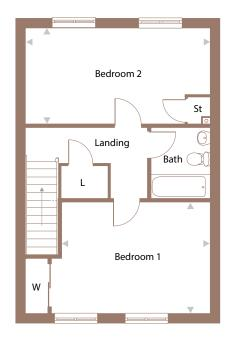
First Floor

Bedroom 1 4,660mm x 3,284mm 15'3" x 10' 9" Bedroom 2 5,360mm x 2,805mm 17'7" x 9'2" Bath

Plans are not to scale. All dimensions are approximate and should not be used for carpets, appliance spaces or furniture. Maximum dimensions are shown by arrows on plan. Lagan Homes has a policy of continuous improvement and individual features may vary from time to time. L = Linen, W = Wardrobe.







FIRST FLOOR







An impressive and spacious **3 bedroom family home** with dual aspect ground floor living dining space

Ground Floor

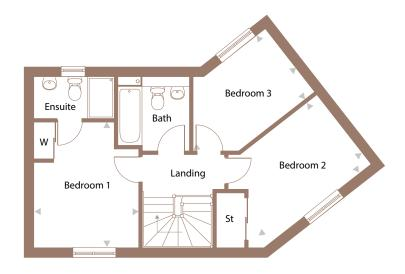
Living 4,965mm x 3,030mm 16′ 3″ x 9′ 11″ Kitchen/Dining 4,965mm x 3,050mm 16′ 3″ x 10′ 0″

WC

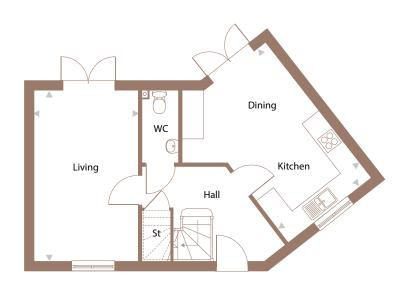
First Floor

Bedroom 1 3,685mm x 3,062mm 12′ 1″ x 10′ 1″ Ensuite Bedroom 2 3,941mm x 2,585mm 12′ 11″ x 8′ 6″ Bedroom 3 3,858mm (max) x 2,293mm 12′ 8″(max) x 7′ 6″ Bath

Plans are not to scale. All dimensions are approximate and should not be used for carpets, appliance spaces or furniture. Maximum dimensions are shown by arrows on plan. Lagan Homes has a policy of continuous improvement and individual features may vary from time to time. W = Wardrobe.



FIRST FLOOR



GROUND FLOOR









A spacious **2 bedroom home** with open plan kitchen, dining area and living room

First Floor

Living/Dining 4,373mm x 3,478mm 14′ 4″ x 11′ 5″ Kitchen 3,952mm x 2,613mm 13′ 0″ x 8′ 7″ Bedroom 1 4,093mm x 2,873mm 13′ 5″ x 9′ 5″ Bedroom 2 3,100mm x 2,817mm 10′ 2″ x 9′ 3″ Bath

Plans are not to scale. All dimensions are approximate and should not be used for carpets, appliance spaces or furniture. Maximum dimensions are shown by arrows on plan. Lagan Homes has a policy of continuous improvement and individual features may vary from time to time. W = Wardrobe.



FIRST FLOOR







WESTERN GATE

Marlborough Road, Swindon SN3 6AA

Sales and Marketing Suite: 01793 683132 swindon.sales@laganhomes.com

www.lagan-homes.com







