# School House Lane

Abbots Bromley, Rugeley, WS15 3BT









Internal inspection of this sympathetically renovated family home is strongly recommended to fully appreciate the quality and flexibility of the property. Throughout the ground floor high ceilings and large, double-glazed windows give the property a light and airy feel and bathe the rooms in natural light.

Situated on a quiet lane just off the main street, on an enclosed plot with parking and a detached garage with additional converted space above, perfect for a gym or home office; the property is within walking distance of all the village amenities of this sought-after and well-regarded village. Abbots Bromley offers a wide range of amenities including the Richard Clarke First School, convenience shop, several public houses, restaurants and coffee rooms and numerous sports clubs and societies including a cricket club, football club and tennis club. Several walks through surrounding countryside are also on the doorstep including to Blithfield Reservoir and its sailing club. The surrounding towns of Uttoxeter, Stafford and Burton upon Trent are all within easy commutable distance as is the Cathedral City of Lichfield. The A38, A50 and M42 road networks are also close by as is the Trent Valley train station providing access to Birmingham and London.

Accommodation - A solid timber door opens to the entrance hall with a period cast-iron radiator, front-facing window, high ceiling, and original-style doors to the spacious and adaptable ground floor accommodation. From here a door opens to a fitted shower room having a modern white suite, a panelled corner shower cu bide with a mixer shower, extractor fan and matching units housing a gas combi boiler.

The spacious dining room has a solid oak door with feature hinges, original parquet floor and large, dual-aspect windows providing plenty of natural light. There is also a focal log burner set in a feature natural stone surround on a blue quarry-tiled hearth as well as a period cast-iron radiator. Its proximity to the downstairs shower room means this rooms could easily be used as a downstairs bedroom.

The welcoming kitchen diner has a large garden-facing window, Amtico flooring and Residence 9 double-glazed French doors to the side, opening to the patio. There is a range of bespoke solid timber base-level units and a matching island having a mixture of timber and granite tops and a double Belfast ceramic sink; a range stove with gas hobs and a feature tiled splashback; space for further appliances; and a door to a traditional pantry providing further significant storage space. Connecting these two rooms is a versatile family room having original parquet floor, a large, garden-facing window, period cast-iron radiators, a feature staircase rising to the first floor and doors leading to the other reception rooms, kitchen and utility.

The well-proportioned, comfortable living room has large dual-aspect windows providing views of the enclosed landscaped garden; a period cast-iron radiator alongside a focal log burner with an original, natural stone surround and blue quarry-tiled hearth. The layout of the three good-sized reception rooms allows for flexible, family living and entertaining.

Finally on the ground floor, there is a useful utility room providing a range of shelving, cupboards and hanging rail for storage, with a fitted worksurface with an inset sink unit and space for appliances, plus a double-glazed window and solid timber door to the side elevation.

To the first floor, the split-level landing has a half-vaulted ceiling with exposed beams and trusses, fitted shelving, ample built-in storage including two double wardrobes, and access to a loft space. Doors lead to the four good-sized, well-presented bedrooms, three of which are double, all having original exposed timber trusses. The spacious split-level master bedroom includes a dressing area and a contemporary ensuite with modern with modern white sanitary ware, fitted units and plumbing for a bath or shower. Completing the first-floor accommodation is the fitted family bathroom which has a white modern suite incorporating a bath with a mixer shower over, glazed screen and modern complementary porcelain and mosaic tiles throughout.

Outside - To the rear of the home is a delightful, enclosed, landscaped garden with a natural stone paved patio providing a lovely seating and entertaining area leading to a lawn and having well-stocked raised beds and borders containing a variety of mature trees, shrubs and plants, alongside a cascading water feature and a gravelled path with stepping stones and cobbled edging. A path leads around the house to the rear of the property giving further gated access to the roadside. A hardstanding provides off-road parking with solid timber gates opening to a further hardstanding and access to the garden and to a detached, cavity wall, fully double-glazed brick-built garage which has double timber doors, a single composite Residence 9 side door, power points and light. From here a door leads to stairs, rising to a fully insulated first floor space with power points and lighting that is currently used as a gym but would make an ideal home-office or other additional accommodation. The garage could easily be converted into two-storey ancillary accommodation.

what3words: supporter.skillet.biggest.

Tenure: Freehold (purchasers are advised to satisfy themselves as to the tenure via their legal representative).

Property construction: Traditional Parking: Off road parking and garage Electricity supply: Mains

Water supply: Mains Sewerage: Mains Heating: Gas

(Purchasers are advised to satisfy themselves as to their suitability).

**Broadb and type**: Standard and superfast is available See Ofcom link for speed: <a href="https://checker.ofcom.org.uk/">https://checker.ofcom.org.uk/</a>

Mobile signal/coverage: See Ofcom link <a href="https://checker.ofcom.org.uk/">https://checker.ofcom.org.uk/</a>
Local Authority/Tax Band: East Staffordshire Borough Council / Tax Band E
Useful Websites: <a href="https://www.gov.uk/government/organisations/environment-agency">www.gov.uk/government/organisations/environment-agency</a>

Our Ref: JGA/18012024



































## Approximate total area<sup>(1)</sup>

1915.68 ft<sup>2</sup> 177.97 m<sup>2</sup>

### Reduced headroom

214.73 ft<sup>2</sup> 19.95 m<sup>2</sup>

Ground Floor Building 1



Floor 1 Building 1

Excluding balconies and terraces

Reduced headroom (below 1.5m/4.92ft)

While every attempt has been made to ensure accuracy, all measurements are approximate, not to scale. This floor plan is for illustrative purposes only.

GIRAFFE360



Gym/Office 15'1" x 9'0" 4.60 x 2.77 m









313.84 ft<sup>2</sup>

29.16 m<sup>2</sup>

Reduced headroom 59.98 ft<sup>2</sup>

5.57 m<sup>2</sup>

Excluding balconies and terraces

[]] Reduced headroom

(below 1.5m/4.92ft)

While every attempt has been made to ensure accuracy, all measurements are

approximate, not to scale. This floor plan is for illustrative purposes only

GIRAFFE360















#### Agents' Notes

These particulars do not constitute an offer or a contract neither do they form part of an offer or contract. The vendor does not make or give and Messrs. John German nor any person employed has any authority to make or give any representation or warranty, written or oral, in relation to this property. Whilst we endeavour to make our sales details accurate and reliable, if there is any point which is of particular importance to you, please contact the office and we will be pleased to check the information for you, particularly if contemplating travelling some distance to view the property. None of the services or appliances to the property have been tested and any prospective purchasers should satisfy themselves as to their adequacy prior to committing themselves to purchase.

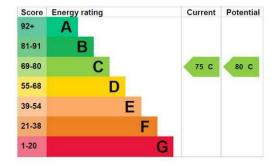
#### Referral Fees

Mortgage Services - We routinely refer all clients to APR Money Limited. It is your decision whether you choose to deal with APR Money Limited. In making that decision, you should know that we receive on average £60 per referral from APR Money Limited.

Conveyancing Services - If we refer clients to recommended conveyancers, it is your decision whether you choose to deal with this conveyancer. In making that decision, you should know that we receive on average £150 per referral.

Survey Services - If we refer clients to recommended surveyors, it is your decision whether you choose to deal with this surveyor. In making that decision, you should know that we receive up to £90

The property information provided by John German Estate Agents Ltd is based on enquiries made of the vendor and from information available in the public domain. If there is any point on which you require further clarification, please contact the office and we will be pleased to check the information for you, particularly if contemplating travelling some distance to view the property. Please note if your enquiry is of a legal or structural nature, we advise you to seek advice from a qualified professional in their relevant field.



John German 9a Market Place, Uttoxeter, Staffordshire, ST148HY 01889 567444

uttoxeter@johngerman.co.uk

Ashbourne | Ashby de la Zouch | Barton under Needwood **Burton upon Trent** | **Derby** | **East Leake** | **Lichfield Loughborough | Stafford | Uttoxeter** 

JohnGerman.co.uk Sales and Lettings Agent

# John German 💖





