

01477 412 213



# when it comes to new homes, we think of everything.

There's so much to consider when you're looking for a new home. From the size to the location, the build quality to the price, making the right choice *really matters*.

**At Anwyl Homes, we know what it's like**. We should do. After all, we've been building high quality new homes for decades, guiding our customers through the process and helping to unlock happy times ahead.

Whether you're looking for a cosy first property, a spacious family base, or you want to downsize now the kids have moved on, there's an Anwyl home that's right for you.

By combining traditional styling and quality workmanship with the best of today's modern features – not to mention personal touches and friendly smiles every step of the way – your Anwyl experience begins the moment you get in touch. Because with every new home we build, you can be sure we're thinking of you.

Anwyl homes. Everything considered.

the opportunity to make your home

YOU' OWN

www.anwulhomes.co.u

got questions? call... 03300 244 944

audlem

affordable



existing housing

character areas key

main grouping grouping 1

grouping 2 

grouping 3

wayleaves. Anwyl Homes reserve the right to alter or replan at any time. Plot specific variants. Please ask our site homes advisor for specific plot details. Turf to rear gardens is not provided. 19/05/2021 This plan is a general site layout, not to scale and is intended for guidance only, It does not form any part of the contract. The plan does not show ownership boundaries, easements or



the ascot

4 bed detached with garage

A 4 bedroom <u>defached</u> home. Key features include a separate living room, 4 double bedrooms and master bedroom with en-suite.

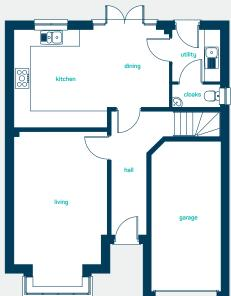
got questions?

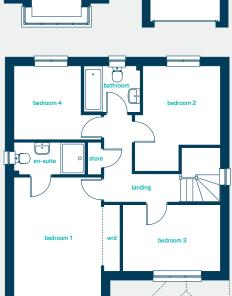
call...
03300
244 944

www.anwylhomes.co.uk









kitchen/dining 19'4" x 12'0" utility 6'7" x 5'11" living room 19'0" x 11' 5" cloaks 5'11" x 2'9"

kitchen/dining utility living room cloaks 5.89m x 3.65m 2.00m x 1.80m 5.79m x 3.48m 1.80m x 0.85m

#### first floor

bedroom 1 14'11" x 13'0" en-suite 8'8" x 3'11" bedroom 2 12'4" x 10'10" bedroom 3 12'3" x 7'10" bedroom 4 10'8" x 9'3" bathroom 6'11" x 5'8"

## the ascot

4 bed detached with garage

www.anwylhomes.co.uk

This is a computer generated image of the ascot, elevation treatment may vary. Room sizes are approximate, dimensions are taken from the longest room point (please consult homes advisor for measurement points). Plots may be handed and any garages may be single or double. Kitchen and bathroom layouts are indicative. These plans are correct at the time of going to press, but may be subject to change during construction. Please ensure that you check for specific plot details. 12/05/2021 - (plus version)

get in touch... 03300 244 944



## the bretton

3 bed semi detached

A 3 bedroom semi-detached home. <u>Perfect</u> as a family starter home or for first-time buyers. Key features include an open plan kitchen/diner and master bedroom with en-suite.

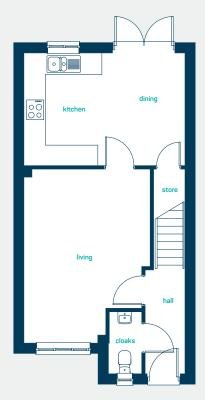
got questions?

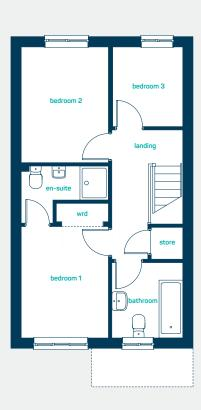
call... 03300 244 944

www.anwylhomes.co.uk









 $\begin{array}{lll} \text{kitchen/dining} & 15'4" \times 10'9" \\ \text{living room} & 16'8" \times 12'0" \\ \text{cloaks} & 5'11" \times 3'1" \end{array}$ 

kitchen/dining living room cloaks 4.67m x 3.28m 5.08m x 3.66m 1.79m x 0.95m

#### first floor

bedroom 1 12'10" x 8'4" en-suite 8'4" x 5'6" bedroom 2 11'0" x 8'4" bedroom 3 7'7" x 6'8" bathroom 7'2" x 6'8"

 $\begin{array}{lll} \text{bedroom 1} & 3.91\text{m} \times 2.53\text{m} \\ \text{en-suite} & 2.53\text{m} \times 1.67\text{m} \\ \text{bedroom 2} & 3.35\text{m} \times 2.53\text{m} \\ \text{bedroom 3} & 2.30\text{m} \times 2.04\text{m} \\ \text{bathroom} & 2.18\text{m} \times 2.02\text{m} \end{array}$ 

## the bretton

3 bed semi detached

www.anwylhomes.co.uk

This is a computer generated image of the bretton, elevation treatment may vary. Room sizes are approximate. Plots may be handed and any garages may be single or double. Kitchen and bathroom layouts are indicative. These plans are correct at the time of going to press, but may be subject to change during construction. Please ensure that you check for specific plot details. 27/10/2020

get in touch... 03300 244 944



## the burton

2 bed semi-detached

This <u>exquisife</u> two bedroom home is crafted with space in mind. Key features include an airy open-plan kitchen dining area, and en-suites off both double bedrooms.

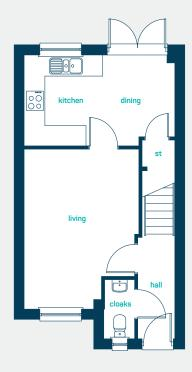
got questions?

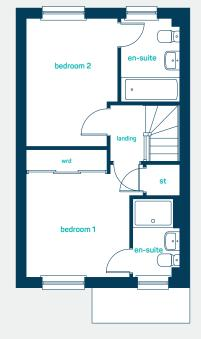
call... 03300 244 944

www.anwylhomes.co.uk









kitchen/dining 14'8 living room 15'6 cloaks 5'8'

14'8" x 8'9" 15'6" x 11'3" 5'8" x 2'11"

kitchen/dining living room cloaks 4.48m x 2.67m 4.72m x 3.42m 1.73m x 0.90m

3.69m x 3.02m

#### first floor

bedroom 1 12'1" x 9'11" (into wardrobe) en-suite 1 7'5" x 4'6" bedroom 2 12'2" x 8'9" en-suite 2 7'11" x 5'7"

bedroom 1 (into wardrobe)

en-suite 1 2.26m x 1.36m bedroom 2 3.70m x 2.67m en-suite 2 2.40m x 1.71m

# the burton 2 bed detached

www.anwylhomes.co.uk

This is a computer generated image of the burton, elevation treatment may vary. Room sizes are approximate dimensions are taken from the longest room point (please consult homes advisor for measurement points). Plots may be handed and any garages may be single or double. Kitchen and bathroom layouts are indicative. These plans are correct at the time of going to press, but may be subject to change during construction. Please ensure that you check for specific plot details. 03/08/20.

get in touch... 03300 244 944



# the eccleston 3 bed detached

A 3 bedroom detached home ideal for a *growing family*. Key features include an open plan kitchen diner, separate living room and master bedroom with en-suite.

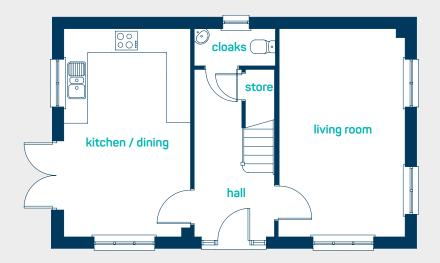
got questions?

call... 03300 244 944

www.anwylhomes.co.uk

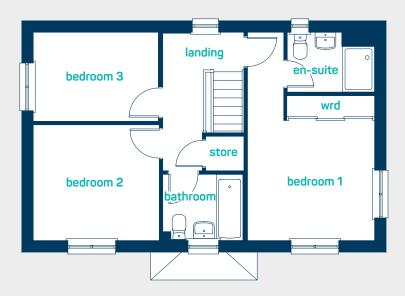






kitchen/dining 17'9" x 10'9" living room 17'9" x 10'8" cloaks 6'10" x 3'1"

kitchen/dining living room cloaks 5.41m x 3.27m 5.41m x 3.25m 2.08m x 0.95m



#### first floor

 $\begin{array}{lll} \text{bedroom 1} & 17'9" \times 10'10" \\ \text{en-suite} & 7'5" \times 5'1" \\ \text{bedroom 2} & 10'9" \times 9'10" \\ \text{bedroom 3} & 10'9" \times 7'7" \\ \text{bathroom} & 6'11" \times 5'7" \end{array}$ 

 bedroom 1
 5.41m x 3.31m

 en-suite
 2.26m x 1.54m

 bedroom 2
 3.28m x 3.01m

 bedroom 3
 3.28m x 2.31m

 bathroom
 2.10m x 1.71m

## the eccleston

3 bed detached

www.anwylhomes.co.uk

This is a computer generated image of the eccleston elevation treatment may vary. Room sizes are approximate. Plots may be handed and any garages may be single or double. Kitchen and bathroom layouts are indicative. These plans are correct at the time of going to press, but may be subject to change during construction. Please ensure that you check for specific plot details. 18/03/21.

get in touch... 03300 244 944



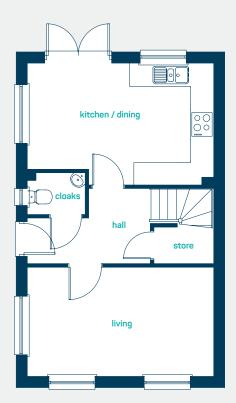
# **the epsom** 3 bed semi detached

A <u>modern</u> 3 bed home, perfect for growing families. Key features include an open plan kitchen diner, separate living room, French doors leading to the garden and master bedroom with en-suite.

www.anwylhomes.co.uk

got questions?

call... **03300 244 944** 





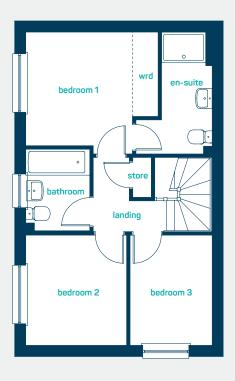


kitchen/dining 16'5" x 10'9" living room 16'5" x 9'7" cloaks 5'1" x 3'9"

kitchen/dining living room cloaks 5.00m x 3.28m 5.00m x 2.91m 1.54m x 1.13m



bedroom 1 3.56m x 3.28m en-suite 3.28m x 2.04m bedroom 2 2.97m x 2.71m bedroom 3 2.97m x 2.20m bathroom 2.21m x 1.71m



## the epsom

3 bed semi detached

www.anwylhomes.co.uk

This is a computer generated image of the epsom, elevation treatment may vary. Room sizes are approximate, dimensions are taken from the longest room point (please consult homes advisor for measurement points). Plots may be handed and any garages may be single or double. Kitchen and bathroom layouts are indicative. These plans are correct at the time of going to press, but may be subject to change during construction. Please ensure that you check for specific plot details. 09/12/19.

get in touch... 03300 244 944



## the euxton

### 4 bed semi-detached

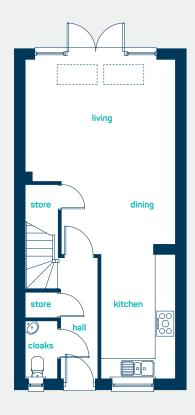
A 2.5 storey, 4 bedroom <u>semi-defached</u> home.

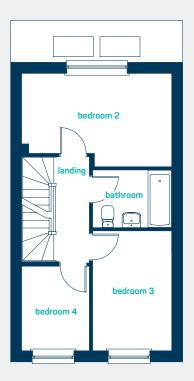
Key features include a large open plan kitchen-dining and living room that spans across the ground floor with French doors leading out to the rear, 4 bedrooms including a top floor master bedroom with en-suite shower room and dressing area and a separate family bathroom.

www.anwylhomes.co.uk

got questions?

call... 03300 244 944











lounge / dining 18' x 14'7" kitchen 12'1" x 7'3" cloaks 5'8" x 3'2"

 $\begin{array}{ll} \mbox{lounge / dining} & 5.47\mbox{m} \times 4.45\mbox{m} \\ \mbox{kitchen} & 3.68\mbox{m} \times 2.21\mbox{m} \\ \mbox{cloaks} & 1.72\mbox{m} \times 0.96\mbox{m} \end{array}$ 

#### first floor

bedroom 2 14'7" x 9'1" bedroom 3 1'8" x 7'8" bedroom 4 8'3" x 6'7" bathroom 7'8" x 5'7"

 $\begin{array}{lll} \text{bedroom 2} & \text{4.45m} \times 2.77\text{m} \\ \text{bedroom 3} & \text{3.56m} \times 2.35\text{m} \\ \text{bedroom 4} & \text{2.51m} \times 2.01\text{m} \\ \text{bathroom} & \text{2.35m} \times 1.71\text{m} \end{array}$ 

#### second floor

 $\begin{array}{lll} \text{bedroom 1} & 14'7'' \times 14' \\ \text{dressing area} & 9'7'' \times 5'6'' \\ \text{en-suite} & 8' \times 5'10'' \end{array}$ 

 $\begin{array}{lll} \text{bedroom 1} & \text{4.45m x 4.26m} \\ \text{dressing area} & \text{2.92m x 1.67m} \\ \text{en-suite} & \text{2.43m x 1.77m} \\ \end{array}$ 

get in touch... 03300 244 944

## the euxton

4 bed semi-detached

www.anwylhomes.co.uk

This is a computer generated image of the euxton, elevation treatment may vary. Room sizes are approximate. Plots may be handed and any garages may be single or double. Kitchen and bathroom layouts are indicative. These plans are correct at the time of going to press, but may be subject to change during construction. Please ensure that you check for specific plot details. 11/02/21 v1



## the evesham

4 bed detached

A <u>fradifional</u> double fronted 4 bedroom home filled with modern interiors. Stunning open-plan kitchen diner with utility room, light and bright living room and handy separate study. 4 spacious bedrooms with an en-suite to the master bedroom.

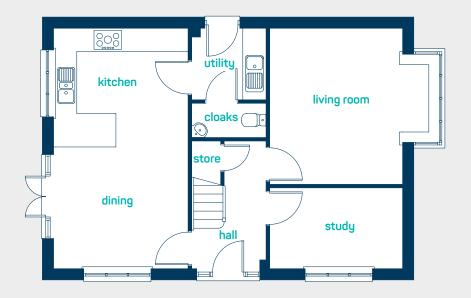
www.anwylhomes.co.uk


got questions?

call... 03300 244 944









kitchen-dining 21'1" x 11'9" utility room 6'5" x 6'3" living room (into bay) 14'2" x 13'9" study 11'7" x 7'1" cloaks 6'5" x 3'0"

 $\begin{array}{lll} \text{kitchen-dining} & 6.42\,\text{m} \times 3.57\text{m} \\ \text{utility room} & 1.95\,\text{m} \times 1.90\,\text{m} \\ \text{living room (into bay)} & 4.31\,\text{m} \times 4.18\,\text{m} \\ \text{study} & 3.53\,\text{m} & 2.15\,\text{m} \\ \text{cloaks} & 1.95\,\text{m} \times 0.92\,\text{m} \\ \end{array}$ 



#### first floor

bedroom 1 11'7" x 10'6" en-suite 8'0" x 4'7" bedroom 2 11'11" x 10'6" bedroom 3 11'7" x 10'3" bedroom 4 10'4" x 10'3" bathroom 8'11" x 5'7"

bedroom 1 3.53m x 3.19m en-suite 2.44m x 1.40m bedroom 2 3.63m x 3.21m bedroom 3 3.53m x 3.13m bedroom 4 3.16m x 3.13m bethroom 2.71m x 1.71m

### the evesham

4 bed detached



**the glyn**4 bed detached with garage

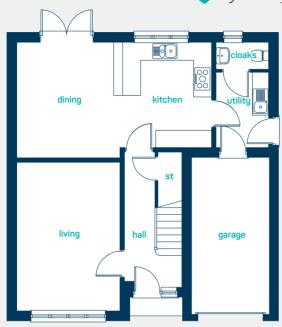
A Spacious 4 bedroom detached home. Key features include high ceilings, master en-suite, integral garage and an open plan kitchen diner.

call... 03300 244 944

www.anwylhomes.co.uk



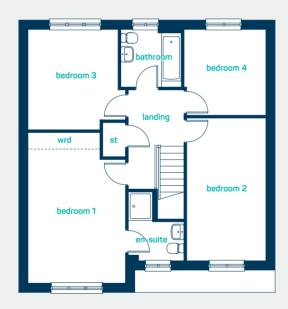




living room 16' 10" x 11' 3" kitchen/dining 21' 3" x 12' 7" 6' 0" x 3' 3" cloaks utility 8'1" x 6'0"

living room cloaks utility

5.13m x 3.44m kitchen/dining 6.48m x 3.85m 1.83m x 0.99m 2.45m x 1.83m



#### first floor

bedroom 1 17' 0" x 11' 3" en-suite 7′ 11″ × 6′ 7″ 16′ 6″ × 9′ 1″ bedroom 2 12′ 7″ x 11′ 3″ bedroom 3 9′ 11″ × 9′ 7″ bedroom 4 bathroom 7' 0" x 6' 8"

bedroom 1 5.19m x 3.44m 2.43m x 2.01m en-suite 5.03m x 2.77m bedroom 2 bedroom 3 3.84m x 3.44m 3.03m x 2.91m bedroom 4 2.13m x 2.03m hathroom

## the glyn

4 bed detached with garage

www.anwylhomes.co.uk

get in touch... 03300 244 944

This is a computer generated image of the glyn, elevation treatment may vary. Room sizes are approximate, dimensions are taken from the longest room point (please consult homes advisor for measurement points). Plots may be handed and any garages may be single or double. Kitchen and bathroom layouts are indicative. These plans are correct at the time of going to press, but may be subject to change during construction. Please ensure that you check for specific plot details. 27/10/2020 (plus version)



the hawarden

2 bed semi-detached bungalow

A <u>delightful</u> home offering single storey accommodation. Key features include traditional build and design, a bright and airy open plan kitchen and living area with 2 bedrooms.

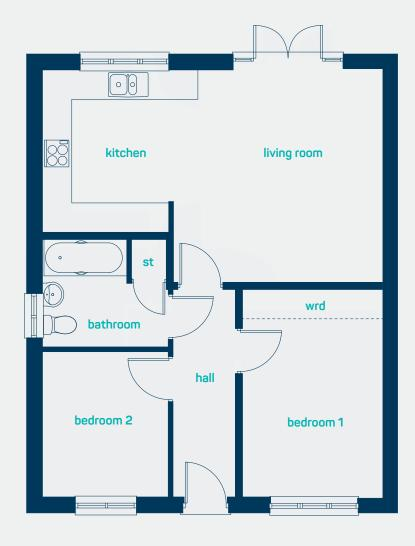
got questions?

call... **03300 244 944** 

www.anwylhomes.co.uk







 kitchen
 11" 1' x 11" 5'

 living room
 11" 5' x 15" 8'

 bathroom
 6" 9' x 7" 0'

 bedroom 1
 12" 7' x 9" 4'

 bedroom 2
 8" 5' x 9" 9'

 kitchen
 3.38m x 3.48m

 living room
 3.48m x 4.78m

 bathroom
 2.08m x 2.15m

 bedroom 1
 3.85m x 2.85m

 bedroom 2
 2.58m x 2.98m

### the hawarden

2 bed semi-detached bungalow

www.anwylhomes.co.uk

This is a computer generated image of the Hawarden, elevation treatment may vary. Room sizes are approximate. Plots may be handed and any garages may be single or double. Kitchen and bathroom layouts are indicative. These plans are correct at the time of going to press, but may be subject to change during construction. Please ensure that you check for specific plot details.

get in touch... 03300 244 944



## the snowdon

3 bed semi-detached

A 2.5 storey 3 bedroom semi-detached home. Key features include open plan kitchen, living and dining room with French doors to the rear, 3 bedrooms including master bedroom with en-suite, dvessing voom and separate family bathroom.

got questions?

call... 03300 244 944

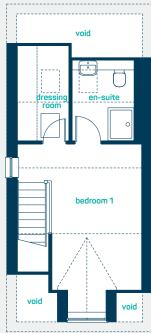
www.anwylhomes.co.uk











## the snowdon

3 bed semi-detached

www.anwylhomes.co.uk

This is a computer generated image of the snowdon, elevation treatment may vary. Room sizes are approximate. Plots may be handed and any garages may be single or double. Kitchen and bathroom layouts are indicative. These plans are correct at the time of going to press, but may be subject to change during construction. Please ensure that you check for specific plot details. 27/10/2020

#### ground floor

kitchen/

dining/living 30'9" x 12'6" cloaks 6'3" x 3'0"

kitchen/

 $\begin{array}{ll} \mbox{dining/living} & 9.37\mbox{m} \times 3.80\mbox{m} \\ \mbox{cloaks} & 1.90\mbox{m} \times 0.91\mbox{m} \end{array}$ 

#### first floor

bedroom 2 12'6" x 11'10" bedroom 3 10'9" x 5'8" bathroom 7'5" x 5'8"

 $\begin{array}{ll} \text{bedroom 2} & 3.80\,\text{m} \times 3.61\,\text{m} \\ \text{bedroom 3} & 3.27\,\text{m} \times 1.72\,\text{m} \\ \text{bathroom} & 2.26\,\text{m} \times 1.72\,\text{m} \end{array}$ 

#### second floor

bedroom 1 (inc dorma) 17'0" x 12'6" dressing room 9'8" x 5'2" en-suite 9'1" x 6'3"

bedroom 1 (inc dorma) 5.18m x 3.80m dressing room 2.94m x 1.58m en-suite 2.77m x 1.90m

get in touch... 03300 244 944









